GLOBAL X

Global X Silver Miners ETF NYSE Arca, Inc: SIL

Global X Gold Explorers ETF NYSE Arca, Inc: GOEX

Global X Copper Miners ETF NYSE Arca, Inc: COPX

> Global X Uranium ETF NYSE Arca, Inc: URA

Global X Lithium & Battery Tech ETF (formerly, Global X Lithium ETF) NYSE Arca, Inc: LIT

Global X Fertilizers/Potash ETF NYSE Arca, Inc: SOIL

Prospectus

March 1, 2017

The Securities and Exchange Commission ("SEC") has not approved or disapproved these securities or passed upon the adequacy of this Prospectus. Any representation to the contrary is a criminal offense.

Shares in a Fund are not guaranteed or insured by the Federal Deposit Insurance Corporation ("FDIC") or any other agency of the U.S. Government, nor are shares deposits or obligations of any bank. Such shares in a Fund involve investment risks, including the loss of principal.

TABLE OF CONTENTS

| FUND SUMMARIES | <u>1</u> |
|--|-----------|
| ADDITIONAL INFORMATION ABOUT THE FUNDS | <u>44</u> |
| PORTFOLIO HOLDINGS INFORMATION | <u>54</u> |
| FUND MANAGEMENT | <u>54</u> |
| DISTRIBUTOR | <u>55</u> |
| BUYING AND SELLING FUND SHARES | <u>55</u> |
| FREQUENT TRADING | <u>56</u> |
| DISTRIBUTION AND SERVICE PLAN | <u>56</u> |
| DIVIDENDS AND DISTRIBUTIONS | <u>56</u> |
| TAXES | <u>56</u> |
| DETERMINATION OF NET ASSET VALUE | <u>59</u> |
| PREMIUM/DISCOUNT INFORMATION | <u>60</u> |
| TOTAL RETURN INFORMATION | <u>60</u> |
| INFORMATION REGARDING THE INDICES AND THE INDEX PROVIDER | <u>61</u> |
| OTHER SERVICE PROVIDERS | <u>63</u> |
| ADDITIONAL INFORMATION | <u>63</u> |
| FINANCIAL HIGHLIGHTS | <u>63</u> |
| OTHER INFORMATION | <u>66</u> |
| | |

Global X Silver Miners ETF

Ticker: SIL Exchange: NYSE Arca, Inc.

INVESTMENT OBJECTIVE

The Global X Silver Miners ETF ("Fund") seeks to provide investment results that correspond generally to the price and yield performance, before fees and expenses, of the Solactive Global Silver Miners Total Return Index ("Underlying Index").

FEES AND EXPENSES

This table describes the fees and expenses that you may pay if you buy and hold shares ("Shares") of the Fund. You will also incur usual and customary brokerage commissions when buying and selling Shares.

Annual Fund Operating Expenses (expenses that you pay each year as a percentage of the value of your investment):

| Management Fees: | 0.65% |
|--|-------|
| Distribution and Service (12b-1) Fees: | None |
| Other Expenses: | 0.00% |
| Total Annual Fund Operating Expenses: | 0.65% |

Example: The following example is intended to help you compare the cost of investing in the Fund with the cost of investing in other funds. This example does not take into account customary brokerage commissions that you pay when purchasing or selling Shares of the Fund in the secondary market. The example assumes that you invest \$10,000 in the Fund for the time periods indicated and then sell all of your Shares at the end of those periods. The example also assumes that your investment has a 5% return each year and that the Fund's operating expenses remain the same. Although your actual costs may be higher or lower, based on these assumptions, your costs would be:

| One Year | Three Years | Five Years | Ten Years |
|----------|-------------|-------------------|------------------|
| \$66 | \$208 | \$362 | \$810 |

Portfolio Turnover: The Fund pays transaction costs, such as commissions, when it buys and sells securities (or "turns over" its portfolio). A higher portfolio turnover rate may indicate higher transaction costs and may result in higher taxes when Shares are held in a taxable account. These costs, which are not reflected in annual fund operating expenses or in the example, affect the Fund's performance. During the most recent fiscal year, the Fund's portfolio turnover rate was 27.45% of the average value of its portfolio.

PRINCIPAL INVESTMENT STRATEGIES

The Fund invests at least 80% of its total assets in the securities of the Underlying Index and in American Depositary Receipts ("ADRs") and Global Depositary Receipts ("GDRs") based on the securities in the Underlying Index. The Fund also invests at least 80% of its total assets in securities of companies that are economically tied to the silver mining industry. Companies economically tied to the silver mining industry include those engaged in silver mining and/or closely related activities such as exploration and refining. The Fund's 80% investment policies are non-fundamental and require 60 days' prior written notice to shareholders before they can be changed. The Fund may lend securities representing up to one-third of the value of the Fund's total assets (including the value of the collateral received).

The Underlying Index is designed to measure broad-based equity market performance of global companies involved in the silver mining industry, as defined by Solactive AG, the provider of the Underlying Index ("Index Provider"). As of December 30, 2016, the Underlying Index had 25 constituents, 22 of which are foreign companies. The Fund's investment objective and Underlying Index may be changed without shareholder approval.

The Underlying Index is sponsored by the Index Provider, which is an organization that is independent of the Fund and Global X Management Company LLC, the investment adviser for the Fund ("Adviser"). The Index Provider determines the relative weightings of the securities in the Underlying Index and publishes information regarding the market value of the Underlying Index. The Adviser uses a "passive" or indexing approach to try to achieve the Fund's investment objective. Unlike many investment companies, the Fund does not try to outperform the Underlying Index and does not seek temporary defensive positions when markets decline or appear overvalued.

The Fund generally will use a replication strategy. A replication strategy is an indexing strategy that involves investing in the securities of the Underlying Index in approximately the same proportions as in the Underlying Index. However, the Fund may utilize a representative sampling strategy with respect to the Underlying Index when a replication strategy might be detrimental or disadvantageous to shareholders, such as when there are practical difficulties or substantial costs involved in compiling a portfolio of equity securities to replicate the Underlying Index, in instances in which a security in the Underlying Index becomes temporarily illiquid, unavailable or less liquid, or as a result of legal restrictions or limitations (such as tax diversification requirements) that apply to the Fund but not the Underlying Index.

The Adviser expects that, over time, the correlation between the Fund's performance and that of the Underlying Index, before fees and expenses, will exceed 95%. A correlation percentage of 100% would indicate perfect correlation. If the Fund uses a replication strategy, it can be expected to have greater correlation to the Underlying Index than if it uses a representative sampling strategy.

The Fund concentrates its investments (*i.e.*, holds 25% or more of its total assets) in a particular industry or group of industries to approximately the same extent that the Underlying Index is concentrated. As of December 30, 2016, the Underlying Index was concentrated in the Materials sector.

SUMMARY OF PRINCIPAL RISKS

As with any investment, you could lose all or part of your investment in the Fund, and the Fund's performance could trail that of other investments. There is no guarantee that the Fund will achieve its investment objective. The Fund is subject to the principal risks noted below, any of which may adversely affect the Fund's net asset value ("NAV"), trading price, yield, total return and ability to meet its investment objective, as well as other risks that are described in greater detail in the **Additional Information About the Funds** section of the Prospectus and in the Statement of Additional Information ("SAI").

Asset Class Risk: Securities in the Underlying Index or otherwise held in the Fund's portfolio may underperform in comparison to the general securities markets or other asset classes.

Authorized Participant Concentration Risk: The Fund has a limited number of financial institutions that may act as Authorized Participants. Only Authorized Participants who have entered into agreements with the Fund's distributor may engage in creation or redemption transactions directly with the Fund. To the extent that those Authorized Participants exit the business or are unable to process creation and/or redemption orders, and no other Authorized Participant is able to step forward to create or redeem in either of those cases, Shares may be more likely to trade at a premium or discount to NAV, and possibly face trading halts and/or delisting from an exchange. The Authorized Participant Concentration Risk may be heightened because the Fund invests in non-U.S. securities.

Commodity Exposure Risk: The Fund invests in companies engaged in the silver mining industry, which are susceptible to fluctuations in certain commodity markets. Any negative changes in commodity markets could have a great impact on silver mining industry.

Commodity Price Relationship Risk: The Underlying Index measures the performance of companies involved in the silver mining industry and not the performance of the price of silver bullion itself. The securities of companies involved in the silver mining industry may under- or over-perform the price of silver bullion over the short-term or the long-term.

Concentration Risk: Because the Fund's investments are concentrated in the materials sector, the Fund will be susceptible to loss due to adverse occurrences affecting this sector and metals and mining industries. To the extent that the Underlying Index concentrates in the securities of issuers in a particular industry or sector, the Fund will also concentrate its investments to approximately the same extent. By concentrating its investments in an industry or sector, the Fund faces more risks than if it were diversified broadly over numerous industries or sectors. Such industry-based risks, any of which may adversely affect the companies in which the Fund invests, may include, but are not limited to, the following: general economic conditions or cyclical market patterns that could negatively affect supply and demand in a particular industry; competition for resources, adverse labor relations, political or world events; obsolescence of technologies; and increased competition or new product introductions that may affect the profitability or viability of companies in an industry. In addition, at times, such industry or sector may be out of favor and

underperform other industries or sectors or the market as a whole. For additional details on these risks, please see **Risks Related** to **Investing in the Exploration Industry**, **Risks Related to Investing in the Mining Industry**, and **Risks Related to Investing in the Materials Sector**.

Currency Risk: Because the Fund's NAV is determined in U.S. dollars, the Fund's NAV could decline if a relevant foreign currency depreciates against the U.S. dollar or if there are delays or limits on repatriation of such currency. Currency exchange rates can be very volatile and can change quickly and unpredictably. As a result, the Fund's NAV may change quickly and without warning, which could have a significant negative impact on the Fund.

Custody Risk: Less developed markets are more likely to experience problems with the clearing and settling of trades and the holding of securities by local banks, agents and depositories.

Emerging Market Risk: The Fund targets silver mining companies globally and is expected to invest in securities in emerging market countries, including Mexico. The Fund may invest in securities from additional emerging markets as the Underlying Index rebalances over time. The Fund's investments in emerging market countries may be subject to a greater risk of loss than investments in developed markets. Securities markets of emerging market countries are less liquid, subject to greater price volatility, have smaller market capitalizations, have less government regulation, and are not subject to as extensive and frequent accounting, financial, and other reporting requirements as the securities markets of more developed countries.

Equity Securities Risk: Equity securities are subject to changes in value and their values may be more volatile than other asset classes, as a result of such factors as a company's business performance, investor perceptions, stock market trends and general economic conditions.

Foreign Securities Risk: The Fund targets silver mining companies globally and is expected to invest in securities in foreign countries, currently including Canada, Mexico, and the United Kingdom. The Fund may invest in securities from additional foreign countries as the Underlying Index rebalances over time. Investments in the securities of foreign issuers (including investments in ADRs and GDRs) are subject to the risks associated with investing in those foreign markets, such as heightened risks of inflation or nationalization. In addition, securities of foreign issuers may lose value due to political, economic and geographic events affecting a foreign security traded on U.S. exchanges, nonetheless, could be affected by, among other things, increasing price volatility, illiquidity, or the closure of the primary market on which the security (or the security underlying the ADR or GDR) is traded. You may lose money due to political, economic and geographic events affecting a foreign issuer or market.

Geographic Risk: The Fund targets silver mining companies globally and is expected to invest in securities in geographic regions currently including North and South America and Europe. The Fund may invest in additional or changing geographic regions as the Underlying Index rebalances over time. A natural or other disaster could occur in a geographic region in which the Fund invests, causing an adverse impact on the Fund's investments in North and South America and Europe.

Index-Related Risk: There is no guarantee that the Fund will achieve a high degree of correlation to the Underlying Index and therefore achieve its investment objective. Market disruptions and regulatory restrictions could have an adverse effect on the Fund's ability to adjust its exposure to the required levels in order to track the Underlying Index. Errors in index data, index computations and/or the construction of the Underlying Index in accordance with its methodology may occur from time to time and may not be identified and corrected by the Index Provider for a period of time or at all, which may have an adverse impact on the Fund and its shareholders.

International Closed Market Trading Risk: To the extent that the underlying securities held by the Fund trade on foreign exchanges that may be closed when the securities exchange on which the Fund's Shares trade is open, there are likely to be deviations between the current price of such an underlying security and the last quoted price for the underlying security (i.e., the Fund's quote from the closed foreign market). These deviations could result in premiums or discounts to the Fund's NAV that may be greater than those experienced by other exchange-traded funds.

Investable Universe of Companies Risk: The investable universe of companies in which the Fund may invest may be limited. If a company no longer meets the Index Provider's criteria for inclusion in the Underlying Index, the Fund may need to reduce or eliminate its holdings in that company. The reduction or elimination of the Fund's holdings in the company may have an adverse impact on the liquidity of the Fund's overall portfolio holdings and on Fund performance.

Issuer Risk: Fund performance depends on the performance of individual companies in which the Fund invests. Changes to the financial condition of any of those companies may cause the value of their securities to decline.

Large-Capitalization Companies Risk: Large-capitalization companies may trail the returns of the overall stock market. Large-capitalization stocks tend to go through cycles of doing better - or worse - than the stock market in general. These periods have, in the past, lasted for as long as several years.

Management Risk: The Fund is subject to the risk that the Adviser's investment management strategy may cause the Fund to underperform the market or its relevant benchmark or adversely affect the ability of the Fund to achieve its investment objective.

Market Risk: Turbulence in the financial markets and reduced liquidity may negatively affect issuers, which could have an adverse effect on the Fund. In addition, there is a risk that policy changes by the U.S. Government, Federal Reserve, or other government actors, which could include increasing interest rates, could cause increased volatility in financial markets and lead to higher levels of Fund redemptions, which could have a negative impact on the Fund. The Fund's NAV could decline over short periods due to short-term market movements and over longer periods during market downturns.

Market Trading Risk: The Fund faces numerous market trading risks, including the potential lack of an active market for Shares, losses from trading in secondary markets, periods of high volatility and disruption in the creation/redemption process of the Fund. Any of these factors may lead to the Shares trading at a premium or discount to NAV.

Mid-Capitalization Companies Risk: Mid-capitalization companies may have greater price volatility, lower trading volume and less liquidity than large-capitalization companies. In addition, mid-capitalization companies may have have smaller revenues, narrower product lines, less management depth and experience, smaller shares of their product or service markets, fewer financial resources and less competitive strength than large-capitalization companies.

Non-Diversification Risk: The Fund is classified as a "non-diversified" investment company under the Investment Company Act of 1940 ("1940 Act"). As a result, the Fund is subject to the risk that it will be more volatile than a diversified fund because the Fund may invest its assets in a smaller number of issuers or may invest a larger proportion of its assets in a single issuer. As a result, the gains and losses on a single investment may have a greater impact on the Fund's NAV and may make the Fund more volatile than more diversified funds.

Passive Investment Risk: The Fund is not actively managed and the Adviser does not attempt to take defensive positions in declining markets. Unlike many investment companies, the Fund does not utilize an investing strategy that seeks returns in excess of its Underlying Index. Therefore, it would not necessarily buy or sell a security unless that security is added or removed, respectively, from the Underlying Index, even if that security generally is underperforming. Maintaining investments in securities regardless of market conditions or the performance of individual securities could cause the Fund's return to be lower than if the Fund employed an active strategy.

Premium/Discount Risk: Disruptions to creations and redemptions, the existence of extreme market volatility or potential lack of an active trading market for Shares may result in Shares trading at a significant premium or discount to NAV. If a shareholder purchases Shares at a time when the market price is at a premium to the NAV or sells Shares at a time when the market price is at a discount to the NAV, the shareholder may sustain losses.

Risk of Investing in Canada: The Canadian economy is highly dependent on the demand for and price of natural resources. As a result, the Canadian market is relatively concentrated in issuers involved in the production and distribution of natural resources and any changes in these sectors could have an adverse impact on the Canadian economy.

Risks Related to Investing in the Materials Sector: Companies in the materials sector are affected by commodity price volatility, exchange rates, import controls and worldwide competition. At times, worldwide production of industrial materials has exceeded demand, leading to poor investment returns or outright losses. Issuers in the materials sector are at risk of depletion of resources, technological progress, labor relations, governmental regulations and environmental damage and product liability claims.

Risks Related to Investing in the Exploration Industry: The exploration and development of mineral deposits involve significant financial risks over a significant period of time, which even a combination of careful evaluation, experience and knowledge may not eliminate. Few properties which are explored are ultimately developed into producing mines. Major expenditures may be required to establish reserves by drilling and to construct mining and processing facilities at a site. In addition, mineral exploration companies typically operate at a loss and are dependent on securing equity and/or debt financing, which might be more difficult to secure for an exploration company than for a more established counterpart.

Risks Related to Investing in the Mining Industry: Securities in the Fund's portfolio may be significantly subject to the effects of competitive pressures in the silver mining industry and the price of silver bullion. The price of silver may be affected by changes in inflation rates, interest rates, monetary policy, economic conditions and political stability. The price of silver may fluctuate

substantially over short periods of time, therefore the Fund's Share price may be more volatile than other types of investments. In addition, silver mining companies may also be significantly affected by import controls, worldwide competition, liability for environmental damage, depletion of resources, and mandated expenditures for safety and pollution control devices.

Securities Lending Risk: Securities lending involves a risk of loss because the borrower may fail to return the securities in a timely manner or at all. If the Fund is not able to recover the securities loaned, it may sell the collateral and purchase a replacement security in the market. Lending securities entails a risk of loss to the Fund if and to the extent that the market value of the loaned securities increases and the collateral is not increased accordingly. Additionally, the Fund will bear any loss on the investment of cash collateral it receives. These events could also trigger adverse tax consequences for the Fund. As securities on loan may not be voted by the Fund, there is a risk that the Fund may not be able to recall the securities in sufficient time to vote on material proxy matters.

Small-Capitalization Companies Risk: Compared to mid- and large-capitalization companies, small-capitalization companies may be less stable and more susceptible to adverse developments, and their securities may be more volatile and less liquid.

Tax Status Risk: The Fund intends to pay dividends each taxable year to enable it to continue to satisfy the distribution requirements necessary to qualify for treatment as a regulated investment company ("RIC"). If the Fund were to distribute to its shareholders less than the minimum amount required for any year, the Fund would become subject to federal income tax for that year on all of its taxable income and recognized gains, even those distributed to its shareholders. In addition, under the Internal Revenue Code of 1986, as amended (the "Code"), the Fund may not earn more than 10% of its annual gross income from gains resulting from the sale of commodities and precious metals. This could make it more difficult for the Fund to pursue its investment strategy and maintain qualification as a RIC. In lieu of potential disqualification as a RIC, the Fund is permitted to pay a tax for certain failures to satisfy this income requirement, which, in general, are limited to those due to reasonable cause and not willful neglect.

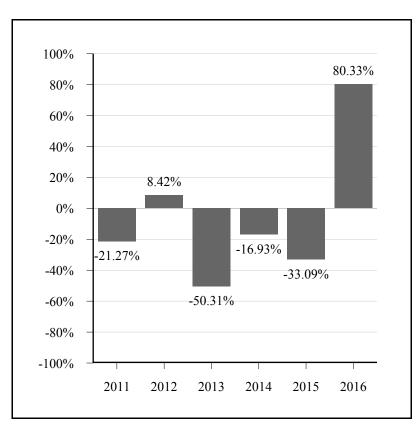
Tracking Error Risk: Tracking error is the divergence of the Fund's performance from that of the Underlying Index. Tracking error may occur because of differences between the securities and other instruments held in the Fund's portfolio and those included in the Underlying Index, pricing differences (including differences between a security's price at the local market close and the Fund's valuation of a security at the time of calculation of the Fund's NAV), differences in transaction costs, the Fund's holding of uninvested cash, differences in timing of the accrual of or the valuation of dividends or interest, tax gains or losses, changes to the Underlying Index or the costs to the Fund of complying with various new or existing regulatory requirements. This risk may be heightened during times of increased market volatility or other unsual market conditions. Tracking error also may result because the Fund incurs fees and expenses, while the Underlying Index does not. Index ETFs that are track indices with significant weight in emerging markets issuers may experience higher tracking error other than other index ETFs that do not track such indices.

Trading Halt Risk: An exchange or market may close or issue trading halts on specific securities, or the ability to buy or sell certain securities or financial instruments may be restricted, which may result in the Fund being unable to buy or sell certain securities or financial instruments. In such circumstances, the Fund may be unable to rebalance its portfolio, may be unable to accurately price its investments and/or may incur substantial trading losses.

Valuation Risk: The sales price the Fund could receive for a security may differ from the Fund's valuation of the security and may differ from the value used by the Underlying Index, particularly for securities that trade in low value or volatile markets or that are valued using a fair value methodology. The value of the securities in the Fund's portfolio may change on days when shareholders will not be able to purchase or sell the Fund's Shares.

PERFORMANCE INFORMATION

The bar chart and table that follow show how the Fund performed on a calendar year basis and provide an indication of the risks of investing in the Fund by showing changes in the Fund's performance from year to year and by showing how the Fund's average annual returns for the indicated periods compare with the Fund's benchmark index and a broad measure of market performance. The Fund's past performance (before and after taxes) is not necessarily indicative of how the Fund will perform in the future. Updated performance information is available online at www.globalxfunds.com.



Annual Total Returns (Years Ended December 31)

| Best Quarter: | 06/30/16 | 63.01% |
|----------------|----------|---------|
| Worst Quarter: | 06/30/13 | -35.36% |

Average Annual Total Returns (for the Periods Ended December 31, 2016)

| | One Year Ended December 31, 2016 | Five Years Ended December 31, 2016 | Since Inception (04/19/2010) |
|--|-------------------------------------|---------------------------------------|---------------------------------|
| Global X Silver Miners ETF: Return before taxes Return after taxes on distributions ¹ Return after taxes on distributions and sale of Fund Shares ¹ | 80.33% 78.13% 45.79% | -11.59% -11.85% -8.29% | -3.39% -3.64% -2.51% |
| Solactive Global Silver Miners Total Return Index (net) (Index returns do not reflect deductions for fees, expenses, or taxes) | 80.03% | -11.14% | -2.80% |
| S&P 500 Index (Index returns do not reflect deductions for fees, expenses, or taxes) | 11.96% | 14.66% | 12.14% |
| MSCI ACWI Index (net) ² (Index returns do not reflect deductions for fees, expenses, or taxes) | 7.86% | 9.36% | 6.88% |

¹ After-tax returns are calculated using the historical highest individual U.S. federal marginal income tax rates and do not reflect the impact of state and local taxes. Your actual after-tax returns will depend on your specific tax situation and may differ from those shown above. After-tax returns are not relevant to investors who hold Shares of the Fund through tax-deferred arrangements, such as 401(k) plans or individual retirement accounts (IRAs).

² As of March 1, 2017, the Fund changed its broad based benchmark from the S&P 500 Index to the MSCI ACWI Index. The new benchmark is a more appropriate comparison for the Fund.

FUND MANAGEMENT

Investment Adviser: Global X Management Company LLC.

Portfolio Managers: The professionals primarily responsible for the day-to-day management of the Fund are Luis Berruga, Chang Kim, CFA, James Ong and Hailey Harris ("Portfolio Managers"). Messrs. Berruga and Kim have been Portfolio Managers of the Fund since February 15, 2014. Mr. Ong and Ms. Harris have been Portfolio Managers of the Fund since March 1, 2016.

OTHER IMPORTANT INFORMATION REGARDING FUND SHARES

For important information about purchase and sale of Fund Shares, tax information and financial intermediary compensation, please turn to the sections of this Prospectus entitled "Purchase and Sale of Fund Shares," "Tax Information," and "Payments to Broker-Dealers and Other Financial Intermediaries" on page 43 of the Prospectus.

Global X Gold Explorers ETF

Ticker: GOEX Exchange: NYSE Arca, Inc.

INVESTMENT OBJECTIVE

As of May 1, 2017, the Global X Gold Explorers ETF ("Fund") seeks to provide investment results that correspond generally to the price and yield performance, before fees and expenses, of the Solactive Global Gold Explorers & Developers Total Return Index ("Underlying Index"). Prior thereto, the Fund seeks to track the Solactive Global Gold Explorers & Developers Total Return Transition Index. It is an interim index that will gradually reduce exposure to small-capitalization stocks while proportionately increasing exposure to other stocks based on their weightings in the Underlying Index.

FEES AND EXPENSES

This table describes the fees and expenses that you may pay if you buy and hold shares ("Shares") of the Fund. You will also incur usual and customary brokerage commissions when buying and selling Shares.

Annual Fund Operating Expenses (expenses that you pay each year as a percentage of the value of your investment):

| Management Fees: | 0.65% |
|--|-------|
| Distribution and Service (12b-1) Fees: | None |
| Other Expenses: | 0.01% |
| Total Annual Fund Operating Expenses: | 0.66% |

Example: The following example is intended to help you compare the cost of investing in the Fund with the cost of investing in other funds. This example does not take into account customary brokerage commissions that you pay when purchasing or selling shares of the Fund in the secondary market. The example assumes that you invest \$10,000 in the Fund for the time periods indicated and then sell all of your shares at the end of those periods. The example also assumes that your investment has a 5% return each year and that the Fund's operating expenses remain the same. Although your actual costs may be higher or lower, based on these assumptions, your costs would be:

| One Year | Three Years | Five Years | Ten Years |
|----------|--------------------|-------------------|------------------|
| \$67 | \$211 | \$368 | \$822 |

Portfolio Turnover: The Fund pays transaction costs, such as commissions, when it buys and sells securities (or "turns over" its portfolio). A higher portfolio turnover rate may indicate higher transaction costs and may result in higher taxes when Shares are held in a taxable account. These costs, which are not reflected in annual fund operating expenses or in the example, affect the Fund's performance. During the most recent fiscal year, the Fund's portfolio turnover rate was 17.06% of the average value of its portfolio.

PRINCIPAL INVESTMENT STRATEGIES

The Fund invests at least 80% of its total assets in the securities of the Underlying Index and in American Depositary Receipts ("ADRs") and Global Depositary Receipts ("GDRs") based on the securities in the Underlying Index. The Fund also invests at least 80% of its total assets in securities of companies that are economically tied to the gold exploration industry. Companies economically tied to the gold exploration industry include those engaged in the exploration of gold mining projects. The Fund's 80% investment policies are non-fundamental and require 60 days' prior written notice to shareholders before they can be changed. The Fund may lend securities representing up to one-third of the value of the Fund's total assets (including the value of the collateral received).

The Underlying Index is a free float-adjusted, liquidity-tested and market capitalization-weighted index that is designed to measure broad-based equity market performance of global companies involved in gold exploration, as defined by Solactive AG, the provider of the Underlying Index ("Index Provider"). As of December 30, 2016, the Underlying Index had 51 constituents, 48 of which are foreign companies. The Fund's investment objective and Underlying Index may be changed without shareholder approval.

The Underlying Index is sponsored by the Index Provider, which is an organization that is independent of the Fund and Global X Management Company LLC, the investment adviser for the Fund ("Adviser"). The Index Provider determines the relative weightings of the securities in the Underlying Index and publishes information regarding the market value of the Underlying Index.

The Adviser uses a "passive" or indexing approach to try to achieve the Fund's investment objective. Unlike many investment companies, the Fund does not try to outperform the Underlying Index and does not seek temporary defensive positions when markets decline or appear overvalued.

The Fund generally will use a replication strategy. A replication strategy is an indexing strategy that involves investing in the securities of the Underlying Index in approximately the same proportions as in the Underlying Index. However, the Fund may utilize a representative sampling strategy with respect to the Underlying Index when a replication strategy might be detrimental or disadvantageous to shareholders, such as when there are practical difficulties or substantial costs involved in compiling a portfolio of equity securities to replicate the Underlying Index, in instances in which a security in the Underlying Index becomes temporarily illiquid, unavailable or less liquid, or as a result of legal restrictions or limitations (such as tax diversification requirements) that apply to the Fund but not the Underlying Index.

The Adviser expects that, over time, the correlation between the Fund's performance and that of the Underlying Index, before fees and expenses, will exceed 95%. A correlation percentage of 100% would indicate perfect correlation. If the Fund uses a replication strategy, it can be expected to have greater correlation to the Underlying Index than if it uses a representative sampling strategy.

The Fund concentrates its investments (*i.e.*, holds 25% or more of its total assets) in a particular industry or group of industries to approximately the same extent that the Underlying Index is concentrated. As of December 30, 2016, the Underlying Index was concentrated in the Materials sector.

SUMMARY OF PRINCIPAL RISKS

As with any investment, you could lose all or part of your investment in the Fund, and the Fund's performance could trail that of other investments. There is no guarantee that the Fund will achieve its investment objective. The Fund is subject to the principal risks noted below, any of which may adversely affect the Fund's net asset value ("NAV"), trading price, yield, total return and ability to meet its investment objective, as well as other risks that are described in greater detail in the **Additional Information About the Funds** section of the Prospectus and in the Statement of Additional Information ("SAI").

Asset Class Risk: Securities in the Underlying Index or otherwise held in the Fund's portfolio may underperform in comparison to the general securities markets or other asset classes.

Authorized Participant Concentration Risk: The Fund has a limited number of financial institutions that may act as Authorized Participants. Only Authorized Participants who have entered into agreements with the Fund's distributor may engage in creation or redemption transactions directly with the Fund. To the extent that those Authorized Participants exit the business or are unable to process creation and/or redemption orders, and no other Authorized Participant is able to step forward to create or redeem in either of those cases, Shares may be more likely to trade at a premium or discount to NAV, and possibly face trading halts and/or delisting from an exchange. The Authorized Participant Concentration Risk may be heightened because the Fund invests in non-U.S. securities.

Commodity Exposure Risk: The Fund invests in companies that are economically tied to the gold exploration industry, which are susceptible to fluctuations in certain commodity markets. Any negative changes in commodity markets could have a great impact on the gold exploration industry.

Commodity Price Relationship Risk: The Underlying Index measures the performance of companies primarily involved in gold exploration and not the performance of the price of gold itself. The securities of companies involved in gold exploration may not be correlated with the performance of the price of gold itself and may under- or over-perform the performance of the price of gold itself over the short-term or the long-term.

Concentration Risk: Because the Fund's investments are concentrated in the materials sector, the Fund will be susceptible to loss due to adverse occurrences affecting this sector and metals and mining industries. To the extent that the Underlying Index concentrates in the securities of issuers in a particular industry or sector, the Fund will also concentrate its investments to approximately the same extent. By concentrating its investments in an industry or sector, the Fund faces more risks than if it were diversified broadly over numerous industries or sectors. Such industry-based risks, any of which may adversely affect the companies in which the Fund invests, may include, but are not limited to, the following: general economic conditions or cyclical market patterns that could negatively affect supply and demand in a particular industry; competition for resources, adverse labor relations,

political or world events; obsolescence of technologies; and increased competition or new product introductions that may affect the profitability or viability of companies in an industry. In addition, at times, such industry or sector may be out of favor and underperform other industries or sectors or the market as a whole. For additional details on these risks, please see **Risks Related to Investing in the Exploration Industry, Risks Related to Investing in the Mining Industry**, and **Risks Related to Investing in the Materials Sector**.

Currency Risk: Because the Fund's NAV is determined in U.S. dollars, the Fund's NAV could decline if a relevant foreign currency depreciates against the U.S. dollar or if there are delays or limits on repatriation of such currency. Currency exchange rates can be very volatile and can change quickly and unpredictably. As a result, the Fund's NAV may change quickly and without warning, which could have a significant negative impact on the Fund.

Custody Risk: Less developed markets are more likely to experience problems with the clearing and settling of trades and the holding of securities by local banks, agents and depositories.

Emerging Market Risk: The Fund targets gold exploration companies globally and is expected to invest in securities in emerging market countries. The Fund's investment in an emerging market country may be subject to a greater risk of loss than investments in developed markets. Securities markets of emerging market countries are less liquid, subject to greater price volatility, have smaller market capitalizations, have less government regulation, and are not subject to as extensive and frequent accounting, financial, and other reporting requirements as the securities markets of more developed countries.

Equity Securities Risk: Equity securities are subject to changes in value and their values may be more volatile than other asset classes, as a result of such factors as a company's business performance, investor perceptions, stock market trends and general economic conditions.

Foreign Securities Risk: The Fund is expected to invest in securities in foreign countries, currently including Canada, Australia and China. The Fund may invest in securities from additional foreign countries as the Underlying Index rebalances over time. Investments in the securities of foreign issuers (including investments in ADRs and GDRs) are subject to the risks associated with investing in those foreign markets, such as heightened risks of inflation or nationalization. In addition, securities of foreign issuers may lose value due to political, economic and geographic events affecting a foreign issuer or market. During periods of social, political or economic instability in a country or region, the value of a foreign security traded on U.S. exchanges, nonetheless, could be affected by, among other things, increasing price volatility, illiquidity, or the closure of the primary market on which the security (or the security underlying the ADR or GDR) is traded. You may lose money due to political, economic and geographic events affecting a foreign issuer or market.

Geographic Risk: The Fund targets gold exploration companies globally and is expected to invest in securities in geographic regions currently including North America, and Australia. The Fund may invest in additional or changing geographic regions as the Underlying Index rebalances over time. A natural or other disaster could occur in a geographic region in which the Fund invests, causing an adverse impact on the Fund's investments in North America and Australia.

Index-Related Risk: There is no guarantee that the Fund will achieve a high degree of correlation to the Underlying Index and therefore achieve its investment objective. Market disruptions and regulatory restrictions could have an adverse effect on the Fund's ability to adjust its exposure to the required levels in order to track the Underlying Index. Errors in index data, index computations and/or the construction of the Underlying Index in accordance with its methodology may occur from time to time and may not be identified and corrected by the Index Provider for a period of time or at all, which may have an adverse impact on the Fund and its shareholders.

International Closed Market Trading Risk: To the extent that the underlying securities held by the Fund trade on foreign exchanges that may be closed when the securities exchange on which the Fund's Shares trade is open, there are likely to be deviations between the current price of such an underlying security and the last quoted price for the underlying security (i.e., the Fund's quote from the closed foreign market). These deviations could result in premiums or discounts to the Fund's NAV that may be greater than those experienced by other exchange-traded funds.

Investable Universe of Companies Risk: The investable universe of companies in which the Fund may invest may be limited. If a company no longer meets the Index Provider's criteria for inclusion in the Underlying Index, the Fund may need to reduce or eliminate its holdings in that company. The reduction or elimination of the Fund's holdings in the company may have an adverse impact on the liquidity of the Fund's overall portfolio holdings and on Fund performance.

Issuer Risk: Fund performance depends on the performance of individual companies in which the Fund invests. Changes to the financial condition of any of those companies may cause the value of their securities to decline.

Management Risk: The Fund is subject to the risk that the Adviser's investment management strategy may cause the Fund to underperform the market or its relevant benchmark or adversely affect the ability of the Fund to achieve its investment objective.

Market Risk: Turbulence in the financial markets and reduced liquidity may negatively affect issuers, which could have an adverse effect on the Fund. In addition, there is a risk that policy changes by the U.S. Government, Federal Reserve, or other government actors, which could include increasing interest rates, could cause increased volatility in financial markets and lead to higher levels of Fund redemptions, which could have a negative impact on the Fund. The Fund's NAV could decline over short periods due to short-term market movements and over longer periods during market downturns.

Market Trading Risk: The Fund faces numerous market trading risks, including the potential lack of an active market for Shares, losses from trading in secondary markets, periods of high volatility and disruption in the creation/redemption process of the Fund. Any of these factors may lead to the Shares trading at a premium or discount to NAV.

Micro-Capitalization Companies Risk: Stock prices of micro-cap companies are significantly more volatile, and more vulnerable to adverse business and economic developments, than those of larger companies. Microcap stocks may also be thinly traded, making it difficult for the Fund to buy and sell them.

Non-Diversification Risk: The Fund is classified as a "non-diversified" investment company under the Investment Company Act of 1940 ("1940 Act"). As a result, the Fund is subject to the risk that it will be more volatile than a diversified fund because the Fund may invest its assets in a smaller number of issuers or may invest a larger proportion of its assets in a single issuer. As a result, the gains and losses on a single investment may have a greater impact on the Fund's NAV and may make the Fund more volatile than more diversified funds.

Passive Investment Risk: The Fund is not actively managed and the Adviser does not attempt to take defensive positions in declining markets. Unlike many investment companies, the Fund does not utilize an investing strategy that seeks returns in excess of its Underlying Index. Therefore, it would not necessarily buy or sell a security unless that security is added or removed, respectively, from the Underlying Index, even if that security generally is underperforming. Maintaining investments in securities regardless of market conditions or the performance of individual securities could cause the Fund's return to be lower than if the Fund employed an active strategy.

Premium/Discount Risk: Disruptions to creations and redemptions, the existence of extreme market volatility or potential lack of an active trading market for Shares may result in Shares trading at a significant premium or discount to NAV. If a shareholder purchases Shares at a time when the market price is at a premium to the NAV or sells Shares at a time when the market price is at a discount to the NAV, the shareholder may sustain losses.

Risk of Investing in Canada: The Canadian economy is highly dependent on the demand for and price of natural resources. As a result, the Canadian market is relatively concentrated in issuers involved in the production and distribution of natural resources and any changes in these sectors could have an adverse impact on the Canadian economy.

Risks Related to Investing in the Exploration Industry: The exploration and development of mineral deposits involve significant financial risks over a significant period of time, which even a combination of careful evaluation, experience and knowledge may not eliminate. Few properties which are explored are ultimately developed into producing mines. Major expenditures may be required to establish reserves by drilling and to construct mining and processing facilities at a site. In addition, mineral exploration companies typically operate at a loss and are dependent on securing equity and/or debt financing, which might be more difficult to secure for an exploration company than for a more established counterpart.

Risks Related to Investing in the Mining Industry: Securities in the Fund's portfolio may be significantly subject to the effects of competitive pressures in the gold mining industry and the price of gold bullion. The price of gold may be affected by changes in inflation rates, interest rates, monetary policy, economic conditions and political stability. A significant portion of the world's gold reserves are held by governments, central banks and related institutions. If one or more of these institutions sold their holdings of gold in significant quantities, it could cause gold prices to fall. The price of gold may fluctuate substantially over short periods of time, therefore the Fund's Share price may be more volatile than other types of investments. In addition, gold mining companies may also be significantly affected by import controls, worldwide competition, liability for environmental damage, depletion of resources, and mandated expenditures for safety and pollution control devices.

Risks Related to Investing in the Materials Sector: Companies in the materials sector are affected by commodity price volatility, exchange rates, import controls and worldwide competition. At times, worldwide production of industrial materials has exceeded demand, leading to poor investment returns or outright losses. Issuers in the materials sector are at risk of depletion of resources, technological progress, labor relations, governmental regulations and environmental damage and product liability claims.

Securities Lending Risk: Securities lending involves a risk of loss because the borrower may fail to return the securities in a timely manner or at all. If the Fund is not able to recover the securities loaned, it may sell the collateral and purchase a replacement security in the market. Lending securities entails a risk of loss to the Fund if and to the extent that the market value of the loaned securities increases and the collateral is not increased accordingly. Additionally, the Fund will bear any loss on the investment of cash collateral it receives. These events could also trigger adverse tax consequences for the Fund. As securities on loan may not be voted by the Fund, there is a risk that the Fund may not be able to recall the securities in sufficient time to vote on material proxy matters.

Small-Capitalization Companies Risk: Compared to mid- and large-capitalization companies, small-capitalization companies may be less stable and more susceptible to adverse developments, and their securities may be more volatile and less liquid.

Tax Status Risk: The Fund intends to pay dividends each taxable year to enable it to continue to satisfy the distribution requirements necessary to qualify for treatment as a regulated investment company ("RIC"). If the Fund were to distribute to its shareholders less than the minimum amount required for any year, the Fund would become subject to federal income tax for that year on all of its taxable income and recognized gains, even those distributed to its shareholders. In addition, under the Internal Revenue Code of 1986, as amended (the "Code"), the Fund may not earn more than 10% of its annual gross income from gains resulting from the sale of commodities and precious metals. This could make it more difficult for the Fund to pursue its investment strategy and maintain qualification as a RIC. In lieu of potential disqualification as a RIC, the Fund is permitted to pay a tax for certain failures to satisfy this income requirement, which, in general, are limited to those due to reasonable cause and not willful neglect.

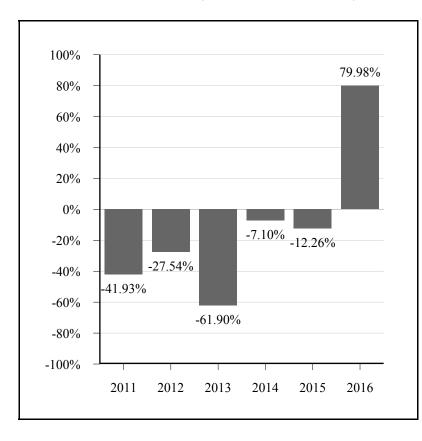
Tracking Error Risk: Tracking error is the divergence of the Fund's performance from that of the Underlying Index. Tracking error may occur because of differences between the securities and other instruments held in the Fund's portfolio and those included in the Underlying Index, pricing differences (including differences between a security's price at the local market close and the Fund's valuation of a security at the time of calculation of the Fund's NAV), differences in transaction costs, the Fund's holding of uninvested cash, differences in timing of the accrual of or the valuation of dividends or interest, tax gains or losses, changes to the Underlying Index or the costs to the Fund of complying with various new or existing regulatory requirements. This risk may be heightened during times of increased market volatility or other unsual market conditions. Tracking error also may result because the Fund incurs fees and expenses, while the Underlying Index does not. Index ETFs that are track indices with significant weight in emerging markets issuers may experience higher tracking error other than other index ETFs that do not track such indices.

Trading Halt Risk: An exchange or market may close or issue trading halts on specific securities, or the ability to buy or sell certain securities or financial instruments may be restricted, which may result in the Fund being unable to buy or sell certain securities or financial instruments. In such circumstances, the Fund may be unable to rebalance its portfolio, may be unable to accurately price its investments and/or may incur substantial trading losses.

Valuation Risk: The sales price the Fund could receive for a security may differ from the Fund's valuation of the security and may differ from the value used by the Underlying Index, particularly for securities that trade in low value or volatile markets or that are valued using a fair value methodology. The value of the securities in the Fund's portfolio may change on days when shareholders will not be able to purchase or sell the Fund's Shares.

PERFORMANCE INFORMATION

The bar chart and table that follow show how the Fund performed on a calendar year basis and provide an indication of the risks of investing in the Fund by showing changes in the Fund's performance from year to year and by showing how the Fund's average annual returns for the indicated periods compare with the Fund's benchmark index and a broad measure of market performance. On December 1, 2016, the Fund changed it's underlying index from the Solactive Global Gold Explorers Total Return Index to the Solactive Global Gold Explorers & Developers Total Return Transition Index, an interim index. As of May 1, 2017, the Fund's underlying index is the Solactive Global Gold Explorers & Developers Total Return Index. The Fund's past performance (before and after taxes) is not necessarily indicative of how the Fund will perform in the future. Updated performance information is available online at www.globalxfunds.com.



Annual Total Returns (Years Ended December 31)

| Best Quarter: | 06/30/16 | 71.12% |
|----------------|----------|---------|
| Worst Quarter: | 06/30/13 | -42.12% |

Average Annual Total Returns (for the Periods Ended December 31, 2016)

| | One Year Ended December 31, 2016 | Five Years Ended December 31, 2016 | Since Inception (11/03/2010) |
|--|-------------------------------------|---------------------------------------|------------------------------------|
| Global X Gold Explorers ETF: · Return before taxes · Return after taxes on distributions ¹ · Return after taxes on distributions and sale of Fund Shares ¹ | 79.98% 57.40% 44.61% | -16.54% -19.78% -12.86% | -18.40% -21.09% -12.95% |
| Hybrid Solactive Global Gold Explorers & Developers Total Return Transition Index (net) ² (Index returns do not reflect deductions for fees, expenses, or taxes) | 80.96% | -15.53% | -17.72% |
| S&P 500 Index (Index returns do not reflect deductions for fees, expenses, or taxes) | 11.96% | 14.66% | 13.07% |
| MSCI EAFE Index (net) ³ (Index returns do not reflect deductions for fees, expenses, or taxes) | 1.00% | 6.53% | 3.43% |

¹ After-tax returns are calculated using the historical highest individual U.S. federal marginal income tax rates and do not reflect the impact of state and local taxes. Your actual after-tax returns will depend on your specific tax situation and may differ from those shown above. After-tax returns are not relevant to investors who hold Shares of the Fund through tax-deferred arrangements, such as 401(k) plans or individual retirement accounts (IRAs).

² Hybrid index performance reflects the performance of the Solactive Global Gold Explorers Total Return Index through November 30, 2016 and the Solactive Global Gold Explorers & Developers Total Return Transition Index thereafter. This change was due to planned migration to the new Underlying Index, in an effort to provide broader exposure to the local market.

³ As of March 1, 2017, the Fund changed its broad based benchmark from the S&P 500 Index to the MSCI EAFE Index. The new benchmark is a more appropriate comparison for the Fund.

FUND MANAGEMENT

Investment Adviser: Global X Management Company LLC.

Portfolio Managers: The professionals primarily responsible for the day-to-day management of the Fund are Luis Berruga, Chang Kim, CFA, James Ong and Hailey Harris ("Portfolio Managers"). Messrs. Berruga and Kim have been Portfolio Managers of the Fund since February 15, 2014. Mr. Ong and Ms. Harris have been Portfolio Managers of the Fund since March 1, 2016.

OTHER IMPORTANT INFORMATION REGARDING FUND SHARES

For important information about purchase and sale of Fund Shares, tax information and financial intermediary compensation, please turn to the sections of this Prospectus entitled "Purchase and Sale of Fund Shares," "Tax Information," and "Payments to Broker-Dealers and Other Financial Intermediaries" on page 43 of the Prospectus.

Global X Copper Miners ETF

Ticker: COPX Exchange: NYSE Arca, Inc.

INVESTMENT OBJECTIVE

The Global X Copper Miners ETF ("Fund") seeks to provide investment results that correspond generally to the price and yield performance, before fees and expenses, of the Solactive Global Copper Miners Total Return Index ("Underlying Index").

FEES AND EXPENSES

This table describes the fees and expenses that you may pay if you buy and hold shares ("Shares") of the Fund. You will also incur usual and customary brokerage commissions when buying and selling Shares.

Annual Fund Operating Expenses (expenses that you pay each year as a percentage of the value of your investment):

| Management Fees: | 0.65% |
|--|-------|
| Distribution and Service (12b-1) Fees: | None |
| Other Expenses: | 0.00% |
| Total Annual Fund Operating Expenses: | 0.65% |

Example: The following example is intended to help you compare the cost of investing in the Fund with the cost of investing in other funds. This example does not take into account customary brokerage commissions that you pay when purchasing or selling Shares of the Fund in the secondary market. The example assumes that you invest \$10,000 in the Fund for the time periods indicated and then sell all of your Shares at the end of those periods. The example also assumes that your investment has a 5% return each year and that the Fund's operating expenses remain the same. Although your actual costs may be higher or lower, based on these assumptions, your costs would be:

| One Year | Three Years | Five Years | Ten Years |
|----------|--------------------|-------------------|------------------|
| \$66 | \$208 | \$362 | \$810 |

Portfolio Turnover: The Fund pays transaction costs, such as commissions, when it buys and sells securities (or "turns over" its portfolio). A higher portfolio turnover rate may indicate higher transaction costs and may result in higher taxes when Shares are held in a taxable account. These costs, which are not reflected in annual fund operating expenses or in the example, affect the Fund's performance. During the most recent fiscal year, the Fund's portfolio turnover rate was 34.73% of the average value of its portfolio.

PRINCIPAL INVESTMENT STRATEGIES

The Fund invests at least 80% of its total assets in the securities of the Underlying Index and in American Depositary Receipts ("ADRs") and Global Depositary Receipts ("GDRs") based on the securities in the Underlying Index. The Fund also invests at least 80% of its total assets in securities of companies that are economically tied to the copper mining industry. Companies economically tied to the copper mining industry include those engaged in copper mining and/or closely related activities such as exploration and refining. The Fund's 80% investment policies are non-fundamental and require 60 days' prior written notice to shareholders before they can be changed. The Fund may lend securities representing up to one-third of the value of the Fund's total assets (including the value of the collateral received).

The Underlying Index is designed to measure broad-based equity market performance of global companies involved in the copper mining industry, as defined by Solactive AG, the provider of the Underlying Index ("Index Provider"). As of December 30, 2016, the Underlying Index had 22 constituents, 21 of which are foreign companies. The Fund's investment objective and Underlying Index may be changed without shareholder approval.

The Underlying Index is sponsored by the Index Provider, which is an organization that is independent of the Fund and Global X Management Company LLC, the investment adviser for the Fund ("Adviser"). The Index Provider determines the relative weightings of the securities in the Underlying Index and publishes information regarding the market value of the Underlying Index.

The Adviser uses a "passive" or indexing approach to try to achieve the Fund's investment objective. Unlike many investment companies, the Fund does not try to outperform the Underlying Index and does not seek temporary defensive positions when markets decline or appear overvalued.

The Fund generally will use a replication strategy. A replication strategy is an indexing strategy that involves investing in the securities of the Underlying Index in approximately the same proportions as in the Underlying Index. However, the Fund may utilize a representative sampling strategy with respect to the Underlying Index when a replication strategy might be detrimental or disadvantageous to shareholders, such as when there are practical difficulties or substantial costs involved in compiling a portfolio of equity securities to replicate the Underlying Index, in instances in which a security in the Underlying Index becomes temporarily illiquid, unavailable or less liquid, or as a result of legal restrictions or limitations (such as tax diversification requirements) that apply to the Fund but not the Underlying Index.

The Adviser expects that, over time, the correlation between the Fund's performance and that of the Underlying Index, before fees and expenses, will exceed 95%. A correlation percentage of 100% would indicate perfect correlation. If the Fund uses a replication strategy, it can be expected to have greater correlation to the Underlying Index than if it uses a representative sampling strategy.

The Fund concentrates its investments (*i.e.*, holds 25% or more of its total assets) in a particular industry or group of industries to approximately the same extent that the Underlying Index is concentrated. As of December 30, 2016, the Underlying Index was concentrated in the Materials sector.

SUMMARY OF PRINCIPAL RISKS

As with any investment, you could lose all or part of your investment in the Fund, and the Fund's performance could trail that of other investments. There is no guarantee that the Fund will achieve its investment objective. The Fund is subject to the principal risks noted below, any of which may adversely affect the Fund's net asset value ("NAV"), trading price, yield, total return and ability to meet its investment objective, as well as other risks that are described in greater detail in the **Additional Information About the Funds** section of the Prospectus and in the Statement of Additional Information ("SAI").

Asset Class Risk: Securities in the Underlying Index or otherwise held in the Fund's portfolio may underperform in comparison to the general securities markets or other asset classes.

Authorized Participant Concentration Risk: The Fund has a limited number of financial institutions that may act as Authorized Participants. Only Authorized Participants who have entered into agreements with the Fund's distributor may engage in creation or redemption transactions directly with the Fund. To the extent that those Authorized Participants exit the business or are unable to process creation and/or redemption orders, and no other Authorized Participant is able to step forward to create or redeem in either of those cases, Shares may be more likely to trade at a premium or discount to NAV, and possibly face trading halts and/or delisting from an exchange. The Authorized Participant Concentration Risk may be heightened because the Fund invests in non-U.S. securities.

Commodity Exposure Risk: The Fund invests in companies engaged in the copper mining industry, which are susceptible to fluctuations in certain commodity markets. Any negative changes in commodity markets could have a great impact on the copper mining industry.

Commodity Price Relationship Risk: The Underlying Index measures the performance of companies involved in the copper mining industry and not the performance of the price of copper itself. The securities of companies involved in the copper mining industry may under- or over-perform the price of copper itself over the short-term or the long-term.

Concentration Risk: Because the Fund's investments are concentrated in the materials sector, the Fund will be susceptible to loss due to adverse occurrences affecting this sector and metals and mining industries. To the extent that the Underlying Index concentrates in the securities of issuers in a particular industry or sector, the Fund will also concentrate its investments to approximately the same extent. By concentrating its investments in an industry or sector, the Fund faces more risks than if it were diversified broadly over numerous industries or sectors. Such industry-based risks, any of which may adversely affect the companies in which the Fund invests, may include, but are not limited to, the following: general economic conditions or cyclical market patterns that could negatively affect supply and demand in a particular industry; competition for resources, adverse labor relations, political or world events; obsolescence of technologies; and increased competition or new product introductions that may affect the profitability or viability of companies in an industry. In addition, at times, such industry or sector may be out of favor and underperform other industries or sectors or the market as a whole. For additional details on these risks, please see **Risks Related to Investing in the Exploration Industry, Risks Related to Investing in the Mining Industry**, and **Risks Related to Investing in the Materials Sector**.

Currency Risk: Because the Fund's NAV is determined in U.S. dollars, the Fund's NAV could decline if a relevant foreign currency depreciates against the U.S. dollar or if there are delays or limits on repatriation of such currency. Currency exchange rates can be very volatile and can change quickly and unpredictably. As a result, the Fund's NAV may change quickly and without warning, which could have a significant negative impact on the Fund.

Custody Risk: Less developed markets are more likely to experience problems with the clearing and settling of trades and the holding of securities by local banks, agents and depositories.

Emerging Market Risk: The Fund targets copper mining companies globally and is expected to invest in securities in emerging market countries, currently including China, Mexico, Poland, and Turkey. The Fund may invest in securities from additional emerging markets as the Underlying Index rebalances over time. The Fund's investment in an emerging market country may be subject to a greater risk of loss than investments in developed markets. Securities markets of emerging market countries are less liquid, subject to greater price volatility, have smaller market capitalizations, have less government regulation, and are not subject to as extensive and frequent accounting, financial, and other reporting requirements as the securities markets of more developed countries.

Equity Securities Risk: Equity securities are subject to changes in value and their values may be more volatile than other asset classes, as a result of such factors as a company's business performance, investor perceptions, stock market trends and general economic conditions.

Foreign Securities Risk: The Fund targets copper mining companies globally and is expected to invest in securities in foreign countries, currently including Australia, Canada, China, Mexico, Switzerland, Poland, South Africa, and the United Kingdom. The Fund may invest in securities from additional foreign countries as the Underlying Index rebalances over time. Investments in the securities of foreign issuers (including investments in ADRs and GDRs) are subject to the risks associated with investing in those foreign markets, such as heightened risks of inflation or nationalization. In addition, securities of foreign issuers may lose value due to political, economic and geographic events affecting a foreign security traded on U.S. exchanges, nonetheless, could be affected by, among other things, increasing price volatility, illiquidity, or the closure of the primary market on which the security (or the security underlying the ADR or GDR) is traded. You may lose money due to political, economic and geographic events affecting a foreign issuer or market affecting a foreign issuer or market.

Geographic Risk: The Fund targets copper mining companies globally and is expected to invest in securities in geographic regions currently including North America, Europe, Asia, and Australia. The Fund may invest in additional or changing geographic regions as the Underlying Index rebalances over time. A natural or other disaster could occur in a geographic region in which the Fund invests, causing an adverse impact on the Fund's investments in North America, Europe, Asia, and Australia.

Index-Related Risk: There is no guarantee that the Fund will achieve a high degree of correlation to the Underlying Index and therefore achieve its investment objective. Market disruptions and regulatory restrictions could have an adverse effect on the Fund's ability to adjust its exposure to the required levels in order to track the Underlying Index. Errors in index data, index computations and/or the construction of the Underlying Index in accordance with its methodology may occur from time to time and may not be identified and corrected by the Index Provider for a period of time or at all, which may have an adverse impact on the Fund and its shareholders.

International Closed Market Trading Risk: To the extent that the underlying securities held by the Fund trade on foreign exchanges that may be closed when the securities exchange on which the Fund's Shares trade is open, there are likely to be deviations between the current price of such an underlying security and the last quoted price for the underlying security (i.e., the Fund's quote from the closed foreign market). These deviations could result in premiums or discounts to the Fund's NAV that may be greater than those experienced by other exchange-traded funds.

Investable Universe of Companies Risk: The investable universe of companies in which the Fund may invest may be limited. If a company no longer meets the Index Provider's criteria for inclusion in the Underlying Index, the Fund may need to reduce or eliminate its holdings in that company. The reduction or elimination of the Fund's holdings in the company may have an adverse impact on the liquidity of the Fund's overall portfolio holdings and on Fund performance.

Issuer Risk: Fund performance depends on the performance of individual companies in which the Fund invests. Changes to the financial condition of any of those companies may cause the value of their securities to decline.

Large-Capitalization Companies Risk: Large-capitalization companies may trail the returns of the overall stock market. Large-capitalization stocks tend to go through cycles of doing better - or worse - than the stock market in general. These periods have, in the past, lasted for as long as several years.

Management Risk: The Fund is subject to the risk that the Adviser's investment management strategy may cause the Fund to underperform the market or its relevant benchmark or adversely affect the ability of the Fund to achieve its investment objective.

Market Risk: Turbulence in the financial markets and reduced liquidity may negatively affect issuers, which could have an adverse effect on the Fund. In addition, there is a risk that policy changes by the U.S. Government, Federal Reserve, or other government actors, which could include increasing interest rates, could cause increased volatility in financial markets and lead to higher levels of Fund redemptions, which could have a negative impact on the Fund. The Fund's NAV could decline over short periods due to short-term market movements and over longer periods during market downturns.

Market Trading Risk: The Fund faces numerous market trading risks, including the potential lack of an active market for Shares, losses from trading in secondary markets, periods of high volatility and disruption in the creation/redemption process of the Fund. Any of these factors may lead to the Shares trading at a premium or discount to NAV.

Mid-Capitalization Companies Risk: Mid-capitalization companies may have greater price volatility, lower trading volume and less liquidity than large-capitalization companies. In addition, mid-capitalization companies may have have smaller revenues, narrower product lines, less management depth and experience, smaller shares of their product or service markets, fewer financial resources and less competitive strength than large-capitalization companies.

Non-Diversification Risk: The Fund is classified as a "non-diversified" investment company under the Investment Company Act of 1940 ("1940 Act"). As a result, the Fund is subject to the risk that it will be more volatile than a diversified fund because the Fund may invest its assets in a smaller number of issuers or may invest a larger proportion of its assets in a single issuer. As a result, the gains and losses on a single investment may have a greater impact on the Fund's NAV and may make the Fund more volatile than more diversified funds.

Passive Investment Risk: The Fund is not actively managed and the Adviser does not attempt to take defensive positions in declining markets. Unlike many investment companies, the Fund does not utilize an investing strategy that seeks returns in excess of its Underlying Index. Therefore, it would not necessarily buy or sell a security unless that security is added or removed, respectively, from the Underlying Index, even if that security generally is underperforming. Maintaining investments in securities regardless of market conditions or the performance of individual securities could cause the Fund's return to be lower than if the Fund employed an active strategy.

Premium/Discount Risk: Disruptions to creations and redemptions, the existence of extreme market volatility or potential lack of an active trading market for Shares may result in Shares trading at a significant premium or discount to NAV. If a shareholder purchases Shares at a time when the market price is at a premium to the NAV or sells Shares at a time when the market price is at a discount to the NAV, the shareholder may sustain losses.

Risk of Investing in Canada: The Canadian economy is highly dependent on the demand for and price of natural resources. As a result, the Canadian market is relatively concentrated in issuers involved in the production and distribution of natural resources and any changes in these sectors could have an adverse impact on the Canadian economy.

Risks Related to Investing in the Exploration Industry: The exploration and development of mineral deposits involve significant financial risks over a significant period of time, which even a combination of careful evaluation, experience and knowledge may not eliminate. Few properties which are explored are ultimately developed into producing mines. Major expenditures may be required to establish reserves by drilling and to construct mining and processing facilities at a site. In addition, mineral exploration companies typically operate at a loss and are dependent on securing equity and/or debt financing, which might be more difficult to secure for an exploration company than for a more established counterpart.

Risks Related to Investing in the Mining Industry: Securities in the Fund's portfolio may be significantly subject to the effects of competitive pressures in the copper mining industry and the price of copper itself. The price of copper may be affected by changes in inflation rates, interest rates, monetary policy, economic conditions and political stability. The price of copper may fluctuate substantially over short periods of time, therefore the Fund's Share price may be more volatile than other types of investments. In addition, copper mining companies may also be significantly affected by import controls, worldwide competition, liability for environmental damage, depletion of resources, and mandated expenditures for safety and pollution control devices.

Risks Related to Investing in the Materials Sector: Companies in the materials sector are affected by commodity price volatility, exchange rates, import controls and worldwide competition. At times, worldwide production of industrial materials has exceeded demand, leading to poor investment returns or outright losses. Issuers in the materials sector are at risk of depletion of resources, technological progress, labor relations, governmental regulations and environmental damage and product liability claims.

Securities Lending Risk: Securities lending involves a risk of loss because the borrower may fail to return the securities in a timely manner or at all. If the Fund is not able to recover the securities loaned, it may sell the collateral and purchase a replacement security in the market. Lending securities entails a risk of loss to the Fund if and to the extent that the market value of the loaned securities increases and the collateral is not increased accordingly. Additionally, the Fund will bear any loss on the investment of cash collateral it receives. These events could also trigger adverse tax consequences for the Fund. As securities on loan may not be voted by the Fund, there is a risk that the Fund may not be able to recall the securities in sufficient time to vote on material proxy matters.

Small-Capitalization Companies Risk: Compared to mid- and large-capitalization companies, small-capitalization companies may be less stable and more susceptible to adverse developments, and their securities may be more volatile and less liquid.

Tax Status Risk: The Fund intends to pay dividends each taxable year to enable it to continue to satisfy the distribution requirements necessary to qualify for treatment as a regulated investment company ("RIC"). If the Fund were to distribute to its shareholders less than the minimum amount required for any year, the Fund would become subject to federal income tax for that year on all of its taxable income and recognized gains, even those distributed to its shareholders. In addition, under the Internal Revenue Code of 1986, as amended (the "Code"), the Fund may not earn more than 10% of its annual gross income from gains resulting from the sale of commodities and precious metals. This could make it more difficult for the Fund to pursue its investment strategy and maintain qualification as a RIC. In lieu of potential disqualification as a RIC, the Fund is permitted to pay a tax for certain failures to satisfy this income requirement, which, in general, are limited to those due to reasonable cause and not willful neglect.

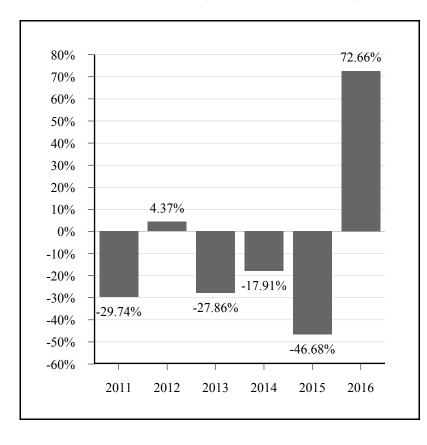
Tracking Error Risk: Tracking error is the divergence of the Fund's performance from that of the Underlying Index. Tracking error may occur because of differences between the securities and other instruments held in the Fund's portfolio and those included in the Underlying Index, pricing differences (including differences between a security's price at the local market close and the Fund's valuation of a security at the time of calculation of the Fund's NAV), differences in transaction costs, the Fund's holding of uninvested cash, differences in timing of the accrual of or the valuation of dividends or interest, tax gains or losses, changes to the Underlying Index or the costs to the Fund of complying with various new or existing regulatory requirements. This risk may be heightened during times of increased market volatility or other unsual market conditions. Tracking error also may result because the Fund incurs fees and expenses, while the Underlying Index does not. Index ETFs that are track indices with significant weight in emerging markets issuers may experience higher tracking error other than other index ETFs that do not track such indices.

Trading Halt Risk: An exchange or market may close or issue trading halts on specific securities, or the ability to buy or sell certain securities or financial instruments may be restricted, which may result in the Fund being unable to buy or sell certain securities or financial instruments. In such circumstances, the Fund may be unable to rebalance its portfolio, may be unable to accurately price its investments and/or may incur substantial trading losses.

Valuation Risk: The sales price the Fund could receive for a security may differ from the Fund's valuation of the security and may differ from the value used by the Underlying Index, particularly for securities that trade in low value or volatile markets or that are valued using a fair value methodology. The value of the securities in the Fund's portfolio may change on days when shareholders will not be able to purchase or sell the Fund's Shares.

PERFORMANCE INFORMATION

The bar chart and table that follow show how the Fund performed on a calendar year basis and provide an indication of the risks of investing in the Fund by showing changes in the Fund's performance from year to year and by showing how the Fund's average annual returns for the indicated periods compare with the Fund's benchmark index and a broad measure of market performance. The Fund's past performance (before and after taxes) is not necessarily indicative of how the Fund will perform in the future. Updated performance information is available online at www.globalxfunds.com.



Annual Total Returns (Years Ended December 31)

| Best Quarter: | 12/31/16 | 21.68% |
|----------------|----------|---------|
| Worst Quarter: | 09/30/11 | -39.44% |

Average Annual Total Returns (for the Periods Ended December 31, 2016)

| | One Year Ended December 31, 2016 | Five Years Ended December 31, 2016 | Since Inception (04/19/2010) |
|--|-------------------------------------|---------------------------------------|---------------------------------|
| Global X Copper Miners ETF: Return before taxes Return after taxes on distributions ¹ Return after taxes on distributions and sale of Fund Shares ¹ | 72.66% 72.28% 41.18% | -10.66% -10.94% -7.53% | -8.59% -8.97% -5.84% |
| Solactive Global Copper Miners Total Return Index (net) (Index returns do not reflect deductions for fees, expenses, or taxes) | 73.77% | -10.43% | -8.28% |
| S&P 500 Index (Index returns do not reflect deductions for fees, expenses, or taxes) | 11.96% | 14.66% | 12.14% |
| MSCI EAFE Index (net) ² (Index returns do not reflect deductions for fees, expenses, or taxes) | 1.00% | 6.53% | 3.75% |

¹ After-tax returns are calculated using the historical highest individual U.S. federal marginal income tax rates and do not reflect the impact of state and local taxes. Your actual after-tax returns will depend on your specific tax situation and may differ from those shown above. After-tax returns are not relevant to investors who hold Shares of the Fund through tax-deferred arrangements, such as 401(k) plans or individual retirement accounts (IRAs).

² As of March 1, 2017, the Fund changed its broad based benchmark from the S&P 500 Index to the MSCI EAFE Index. The new benchmark is a more appropriate comparison for the Fund.

FUND MANAGEMENT

Investment Adviser: Global X Management Company LLC.

Portfolio Managers: The professionals primarily responsible for the day-to-day management of the Fund are Luis Berruga, Chang Kim, CFA, James Ong and Hailey Harris ("Portfolio Managers"). Messrs. Berruga and Kim have been Portfolio Managers of the Fund since February 15, 2014. Mr. Ong and Ms. Harris have been Portfolio Managers of the Fund since March 1, 2016.

OTHER IMPORTANT INFORMATION REGARDING FUND SHARES

For important information about purchase and sale of Fund Shares, tax information and financial intermediary compensation, please turn to the sections of this Prospectus entitled "Purchase and Sale of Fund Shares," "Tax Information," and "Payments to Broker-Dealers and Other Financial Intermediaries" on page 43 of the Prospectus.

Global X Uranium ETF

Ticker: URA Exchange: NYSE Arca, Inc.

INVESTMENT OBJECTIVE

The Global X Uranium ETF ("Fund") seeks to provide investment results that correspond generally to the price and yield performance, before fees and expenses, of the Solactive Global Uranium Total Return Index ("Underlying Index").

FEES AND EXPENSES

This table describes the fees and expenses that you may pay if you buy and hold shares ("Shares") of the Fund. You will also incur usual and customary brokerage commissions when buying and selling Shares.

Annual Fund Operating Expenses (expenses that you pay each year as a percentage of the value of your investment):

| Management Fees: | 0.69% |
|--|-------|
| Distribution and Service (12b-1) Fees: | None |
| Other Expenses: | 0.01% |
| Total Annual Fund Operating Expenses: | 0.70% |

Example: The following example is intended to help you compare the cost of investing in the Fund with the cost of investing in other funds. This example does not take into account customary brokerage commissions that you pay when purchasing or selling Shares of the Fund in the secondary market. The example assumes that you invest \$10,000 in the Fund for the time periods indicated and then sell all of your Shares at the end of those periods. The example also assumes that your investment has a 5% return each year and that the Fund's operating expenses remain the same. Although your actual costs may be higher or lower, based on these assumptions, your costs would be:

| One Year | Three Years | Five Years | Ten Years |
|----------|--------------------|-------------------|------------------|
| \$72 | \$224 | \$390 | \$871 |

Portfolio Turnover: The Fund pays transaction costs, such as commissions, when it buys and sells securities (or "turns over" its portfolio). A higher portfolio turnover rate may indicate higher transaction costs and may result in higher taxes when Shares are held in a taxable account. These costs, which are not reflected in annual fund operating expenses or in the example, affect the Fund's performance. During the most recent fiscal year, the Fund's portfolio turnover rate was 14.48% of the average value of its portfolio.

PRINCIPAL INVESTMENT STRATEGIES

The Fund invests at least 80% of its total assets in the securities of the Underlying Index and in American Depositary Receipts ("ADRs") and Global Depositary Receipts ("GDRs") based on the securities in the Underlying Index. The Fund also invests at least 80% of its total assets in securities of companies that are active in some aspect of the uranium mining industry such as mining, refining, exploration, or manufacturing of equipment for the uranium industry. The Fund may also invest in companies that do not derive a significant percentage of revenues from activities related to the uranium industry, but generate large absolute revenues from the uranium mining industry (in particular, uranium mining, exploration for uranium, physical uranium investments and technologies related to the uranium industry). The Fund's 80% investment policies are non-fundamental and require 60 days' prior written notice to shareholders before they can be changed. The Fund may lend securities representing up to one-third of the value of the Fund's total assets (including the value of the collateral received).

The Underlying Index is designed to measure broad-based equity market performance of global companies involved in the uranium industry, as defined by Solactive AG, the provider of the Underlying Index ("Index Provider"). As of December 30, 2016, the Underlying Index had 23 constituents, 20 of which are foreign companies. The Fund's investment objective and Underlying Index may be changed without shareholder approval.

The Underlying Index is sponsored by the Index Provider, which is an organization that is independent of the Fund and Global X Management Company LLC, the investment adviser for the Fund ("Adviser"). The Index Provider determines the relative weightings of the securities in the Underlying Index and publishes information regarding the market value of the Underlying Index.

The Adviser uses a "passive" or indexing approach to try to achieve the Fund's investment objective. Unlike many investment companies, the Fund does not try to outperform the Underlying Index and does not seek temporary defensive positions when markets decline or appear overvalued.

The Fund generally will use a replication strategy. A replication strategy is an indexing strategy that involves investing in the securities of the Underlying Index in approximately the same proportions as in the Underlying Index. However, the Fund may utilize a representative sampling strategy with respect to the Underlying Index when a replication strategy might be detrimental or disadvantageous to shareholders, such as when there are practical difficulties or substantial costs involved in compiling a portfolio of equity securities to replicate the Underlying Index, in instances in which a security in the Underlying Index becomes temporarily illiquid, unavailable or less liquid, or as a result of legal restrictions or limitations (such as tax diversification requirements) that apply to the Fund but not the Underlying Index.

The Adviser expects that, over time, the correlation between the Fund's performance and that of the Underlying Index, before fees and expenses, will exceed 95%. A correlation percentage of 100% would indicate perfect correlation. If the Fund uses a replication strategy, it can be expected to have greater correlation to the Underlying Index than if it uses a representative sampling strategy.

The Fund concentrates its investments (*i.e.*, holds 25% or more of its total assets) in a particular industry or group of industries to approximately the same extent that the Underlying Index is concentrated. As of December 30, 2016, the Underlying Index was concentrated in the Energy sector.

SUMMARY OF PRINCIPAL RISKS

As with any investment, you could lose all or part of your investment in the Fund, and the Fund's performance could trail that of other investments. There is no guarantee that the Fund will achieve its investment objective. The Fund is subject to the principal risks noted below, any of which may adversely affect the Fund's net asset value ("NAV"), trading price, yield, total return and ability to meet its investment objective, as well as other risks that are described in greater detail in the **Additional Information About the Funds** section of the Prospectus and in the Statement of Additional Information ("SAI").

Asset Class Risk: Securities in the Underlying Index or otherwise held in the Fund's portfolio may underperform in comparison to the general securities markets or other asset classes.

Authorized Participant Concentration Risk: The Fund has a limited number of financial institutions that may act as Authorized Participants. Only Authorized Participants who have entered into agreements with the Fund's distributor may engage in creation or redemption transactions directly with the Fund. To the extent that those Authorized Participants exit the business or are unable to process creation and/or redemption orders, and no other Authorized Participant is able to step forward to create or redeem in either of those cases, Shares may be more likely to trade at a premium or discount to NAV, and possibly face trading halts and/or delisting from an exchange. The Authorized Participant Concentration Risk may be heightened because the Fund invests in non-U.S. securities.

Commodity Exposure Risk: The Fund invests in companies that are active in some aspect of the uranium mining industry, which are susceptible to fluctuations in certain commodity markets. Any negative changes in commodity markets could have a great impact on such companies.

Commodity Price Relationship Risk: The Underlying Index measures the performance of companies involved in the uranium industry and not the performance of the price of uranium itself. The securities of companies involved in the uranium industry may under- or over-perform the price of uranium itself over the short-term or the long-term.

Concentration Risk: Because the Fund's investments are concentrated in the energy sector, the Fund will be susceptible to loss due to adverse occurrences affecting this sector and metals and mining industries. To the extent that the Underlying Index concentrates in the securities of issuers in a particular industry or sector, the Fund will also concentrate its investments to approximately the same extent. By concentrating its investments in an industry or sector, the Fund faces more risks than if it were diversified broadly over numerous industries or sectors. Such industry-based risks, any of which may adversely affect the companies in which the Fund invests, may include, but are not limited to, the following: general economic conditions or cyclical market patterns that could negatively affect supply and demand in a particular industry; competition for resources, adverse labor relations, political or world events; obsolescence of technologies; and increased competition or new product introductions that may affect

the profitability or viability of companies in an industry. In addition, at times, such industry or sector may be out of favor and underperform other industries or sectors or the market as a whole. For additional details on these risks, please see **Risks Related** to **Investing in the Exploration Industry**, **Risks Related to Investing in the Mining Industry**, and **Risks Related to Investing** in the Energy Sector.

Currency Risk: Because the Fund's NAV is determined in U.S. dollars, the Fund's NAV could decline if a relevant foreign currency depreciates against the U.S. dollar or if there are delays or limits on repatriation of such currency. Currency exchange rates can be very volatile and can change quickly and unpredictably. As a result, the Fund's NAV may change quickly and without warning, which could have a significant negative impact on the Fund.

Custody Risk: Less developed markets are more likely to experience problems with the clearing and settling of trades and the holding of securities by local banks, agents and depositories.

Emerging Market Risk: The Fund targets uranium mining companies globally and invest in securities in emerging market countries. The Fund's investment in an emerging market country may be subject to a greater risk of loss than investments in developed markets. Securities markets of emerging market countries are less liquid, subject to greater price volatility, have smaller market capitalizations, have less government regulation, and are not subject to as extensive and frequent accounting, financial, and other reporting requirements as the securities markets of more developed countries.

Equity-Linked Instruments Risk. The Fund may invest in equity-linked instruments, including participatory notes. Such instruments are used to obtain exposure to an equity investment, including common stocks. The purchase of equity-linked instruments involves risks that are in addition to the risks normally associated with a direct investment in the underlying securities. The Fund is subject to the risk that the issuer of the instrument (i.e., the issuing bank or broker-dealer) is unable or refuses to perform under the terms of the instrument. Such instruments are also not traded on exchanges, are privately issued, and may be illiquid. There can be no assurance that the trading price or value of an equity-linked instrument will equal the value of the underlying equity security to which it is linked.

Equity Securities Risk: Equity securities are subject to changes in value and their values may be more volatile than other asset classes, as a result of such factors as a company's business performance, investor perceptions, stock market trends and general economic conditions.

Exposure to Non-Uranium Markets Risk: Although the Fund invests a large percentage of its assets in the securities of companies that are active in the exploration and/or mining of uranium, these companies may derive a significant percentage of their profits from other business activities including, for example, physical uranium investments and technologies related to the uranium industry. As a result, the performance of these markets and the profits of these companies from such activities may significantly impact the Fund's performance.

Foreign Securities Risk: The Fund targets uranium mining companies globally and is expected to invest in securities in foreign countries, currently including Canada, Australia, and France. The Fund may invest in securities from additional foreign countries as the Underlying Index rebalances over time. Investments in the securities of foreign issuers (including investments in ADRs and GDRs) are subject to the risks associated with investing in those foreign markets, such as heightened risks of inflation or nationalization. In addition, securities of foreign issuers may lose value due to political, economic and geographic events affecting a foreign issuer or market. During periods of social, political or economic instability in a country or region, the value of a foreign security traded on U.S. exchanges, nonetheless, could be affected by, among other things, increasing price volatility, illiquidity, or the closure of the primary market on which the security (or the security underlying the ADR or GDR) is traded. You may lose money due to political, economic and geographic events affecting a foreign issuer or market.

Geographic Risk: The Fund targets uranium mining companies globally and is expected to invest in securities in geographic regions currently including North America, Australia and Europe. The Fund may invest in additional or changing geographic regions as the Underlying Index rebalances over time. A natural or other disaster could occur in a geographic region in which the Fund invests, causing an adverse impact on the Fund's investments in North America, Australia and Europe.

Index-Related Risk: There is no guarantee that the Fund will achieve a high degree of correlation to the Underlying Index and therefore achieve its investment objective. Market disruptions and regulatory restrictions could have an adverse effect on the Fund's ability to adjust its exposure to the required levels in order to track the Underlying Index. Errors in index data, index computations and/or the construction of the Underlying Index in accordance with its methodology may occur from time to time and may not be identified and corrected by the Index Provider for a period of time or at all, which may have an adverse impact on the Fund and its shareholders.

International Closed Market Trading Risk: To the extent that the underlying securities held by the Fund trade on foreign exchanges that may be closed when the securities exchange on which the Fund's Shares trade is open, there are likely to be deviations between the current price of such an underlying security and the last quoted price for the underlying security (i.e., the Fund's quote from the closed foreign market). These deviations could result in premiums or discounts to the Fund's NAV that may be greater than those experienced by other exchange-traded funds.

Investable Universe of Companies Risk: The investable universe of companies in which the Fund may invest may be limited. If a company no longer meets the Index Provider's criteria for inclusion in the Underlying Index, the Fund may need to reduce or eliminate its holdings in that company. The reduction or elimination of the Fund's holdings in the company may have an adverse impact on the liquidity of the Fund's overall portfolio holdings and on Fund performance.

Issuer Risk: Fund performance depends on the performance of individual companies in which the Fund invests. Changes to the financial condition of any of those companies may cause the value of their securities to decline.

Management Risk: The Fund is subject to the risk that the Adviser's investment management strategy may cause the Fund to underperform the market or its relevant benchmark or adversely affect the ability of the Fund to achieve its investment objective.

Market Risk: Turbulence in the financial markets and reduced liquidity may negatively affect issuers, which could have an adverse effect on the Fund. In addition, there is a risk that policy changes by the U.S. Government, Federal Reserve, or other government actors, which could include increasing interest rates, could cause increased volatility in financial markets and lead to higher levels of Fund redemptions, which could have a negative impact on the Fund. The Fund's NAV could decline over short periods due to short-term market movements and over longer periods during market downturns.

Market Trading Risk: The Fund faces numerous market trading risks, including the potential lack of an active market for Shares, losses from trading in secondary markets, periods of high volatility and disruption in the creation/redemption process of the Fund. Any of these factors may lead to the Shares trading at a premium or discount to NAV.

Micro-Capitalization Companies Risk: Stock prices of micro-cap companies are significantly more volatile, and more vulnerable to adverse business and economic developments, than those of larger companies. Microcap stocks may also be thinly traded, making it difficult for the Fund to buy and sell them.

Mid-Capitalization Companies Risk: Mid-capitalization companies may have greater price volatility, lower trading volume and less liquidity than large-capitalization companies. In addition, mid-capitalization companies may have have smaller revenues, narrower product lines, less management depth and experience, smaller shares of their product or service markets, fewer financial resources and less competitive strength than large-capitalization companies.

Non-Diversification Risk: The Fund is classified as a "non-diversified" investment company under the Investment Company Act of 1940 ("1940 Act"). As a result, the Fund is subject to the risk that it will be more volatile than a diversified fund because the Fund may invest its assets in a smaller number of issuers or may invest a larger proportion of its assets in a single issuer. As a result, the gains and losses on a single investment may have a greater impact on the Fund's NAV and may make the Fund more volatile than more diversified funds.

Passive Investment Risk: The Fund is not actively managed and the Adviser does not attempt to take defensive positions in declining markets. Unlike many investment companies, the Fund does not utilize an investing strategy that seeks returns in excess of its Underlying Index. Therefore, it would not necessarily buy or sell a security unless that security is added or removed, respectively, from the Underlying Index, even if that security generally is underperforming. Maintaining investments in securities regardless of market conditions or the performance of individual securities could cause the Fund's return to be lower than if the Fund employed an active strategy.

Premium/Discount Risk: Disruptions to creations and redemptions, the existence of extreme market volatility or potential lack of an active trading market for Shares may result in Shares trading at a significant premium or discount to NAV. If a shareholder purchases Shares at a time when the market price is at a premium to the NAV or sells Shares at a time when the market price is at a discount to the NAV, the shareholder may sustain losses.

Risk of Investing in Canada: The Canadian economy is highly dependent on the demand for and price of natural resources. As a result, the Canadian market is relatively concentrated in issuers involved in the production and distribution of natural resources and any changes in these sectors could have an adverse impact on the Canadian economy.

Risks Related to Investing in the Energy Sector: The value of securities issued by companies in the energy sector may decline for many reasons, including, without limitation, changes in energy prices; international politics; energy conservation; the success of exploration projects; natural disasters or other catastrophes; changes in exchange rates, interest rates, or economic conditions; changes in demand for energy products and services; and tax and other government regulatory policies.

Risks Related to Investing in the Exploration Industry: The exploration and development of mineral deposits involve significant financial risks over a significant period of time, which even a combination of careful evaluation, experience and knowledge may not eliminate. Few properties which are explored are ultimately developed into producing mines. Major expenditures may be required to establish reserves by drilling and to construct mining and processing facilities at a site. In addition, mineral exploration companies typically operate at a loss and are dependent on securing equity and/or debt financing, which might be more difficult to secure for an exploration company than for a more established counterpart.

Risks Related to Investing in the Uranium Mining Industry: Securities in the Fund's portfolio may be significantly subject to the effects of competitive pressures in the uranium mining industry and the price of uranium. The price of uranium may be affected by changes in inflation rates, interest rates, monetary policy, economic conditions and political stability. The price of uranium may fluctuate substantially over short periods of time, therefore the Fund's Share price may be more volatile than other types of investments. In addition, uranium mining companies may also be significantly affected by import controls, worldwide competition, liability for environmental damage, depletion of resources, and mandated expenditures for safety and pollution control devices. The primary demand for uranium is from the nuclear energy industry, which uses uranium as fuel for nuclear power plants. Demand for nuclear energy may face considerable risk as a result of, among other risks, incidents and accidents, breaches of security, ill-intentioned acts or terrorism, air crashes, natural disasters (such as floods or earthquakes), equipment malfunctions or mishandling in storage, handling, transportation, treatment or conditioning of substances and nuclear materials.

Securities Lending Risk: Securities lending involves a risk of loss because the borrower may fail to return the securities in a timely manner or at all. If the Fund is not able to recover the securities loaned, it may sell the collateral and purchase a replacement security in the market. Lending securities entails a risk of loss to the Fund if and to the extent that the market value of the loaned securities increases and the collateral is not increased accordingly. Additionally, the Fund will bear any loss on the investment of cash collateral it receives. These events could also trigger adverse tax consequences for the Fund. As securities on loan may not be voted by the Fund, there is a risk that the Fund may not be able to recall the securities in sufficient time to vote on material proxy matters.

Small-Capitalization Companies Risk: Compared to mid- and large-capitalization companies, small-capitalization companies may be less stable and more susceptible to adverse developments, and their securities may be more volatile and less liquid.

Tax Status Risk: The Fund intends to pay dividends each taxable year to enable it to continue to satisfy the distribution requirements necessary to qualify for treatment as a regulated investment company ("RIC"). If the Fund were to distribute to its shareholders less than the minimum amount required for any year, the Fund would become subject to federal income tax for that year on all of its taxable income and recognized gains, even those distributed to its shareholders. In addition, under the Internal Revenue Code of 1986, as amended (the "Code"), the Fund may not earn more than 10% of its annual gross income from gains resulting from the sale of commodities and precious metals. This could make it more difficult for the Fund to pursue its investment strategy and maintain qualification as a RIC. In lieu of potential disqualification as a RIC, the Fund is permitted to pay a tax for certain failures to satisfy this income requirement, which, in general, are limited to those due to reasonable cause and not willful neglect.

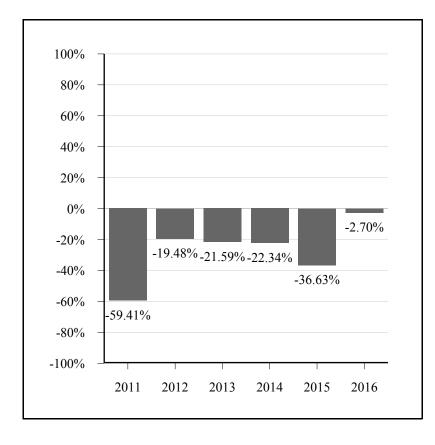
Tracking Error Risk: Tracking error is the divergence of the Fund's performance from that of the Underlying Index. Tracking error may occur because of differences between the securities and other instruments held in the Fund's portfolio and those included in the Underlying Index, pricing differences (including differences between a security's price at the local market close and the Fund's valuation of a security at the time of calculation of the Fund's NAV), differences in transaction costs, the Fund's holding of uninvested cash, differences in timing of the accrual of or the valuation of dividends or interest, tax gains or losses, changes to the Underlying Index or the costs to the Fund of complying with various new or existing regulatory requirements. This risk may be heightened during times of increased market volatility or other unsual market conditions. Tracking error also may result because the Fund incurs fees and expenses, while the Underlying Index does not. Index ETFs that are track indices with significant weight in emerging markets issuers may experience higher tracking error other than other index ETFs that do not track such indices.

Trading Halt Risk: An exchange or market may close or issue trading halts on specific securities, or the ability to buy or sell certain securities or financial instruments may be restricted, which may result in the Fund being unable to buy or sell certain securities or financial instruments. In such circumstances, the Fund may be unable to rebalance its portfolio, may be unable to accurately price its investments and/or may incur substantial trading losses.

Valuation Risk: The sales price the Fund could receive for a security may differ from the Fund's valuation of the security and may differ from the value used by the Underlying Index, particularly for securities that trade in low value or volatile markets or that are valued using a fair value methodology. The value of the securities in the Fund's portfolio may change on days when shareholders will not be able to purchase or sell the Fund's Shares.

PERFORMANCE INFORMATION

The bar chart and table that follow show how the Fund performed on a calendar year basis and provide an indication of the risks of investing in the Fund by showing changes in the Fund's performance from year to year and by showing how the Fund's average annual returns for the indicated periods compare with the Fund's benchmark index and a broad measure of market performance. The Fund's past performance (before and after taxes) is not necessarily indicative of how the Fund will perform in the future. Updated performance information is available online at www.globalxfunds.com.



Annual Total Returns (Years Ended December 31)

| Best Quarter: | 03/31/12 | 14.81% |
|----------------|----------|---------|
| Worst Quarter: | 09/30/11 | -34.00% |

Average Annual Total Returns (for the Periods Ended December 31, 2016)

| | One Year Ended December 31, 2016 | Five Years Ended December 31, 2016 | Since Inception (11/04/2010) |
|---|-------------------------------------|---------------------------------------|---------------------------------|
| Global X Uranium ETF: Return before taxes Return after taxes on distributions ¹ Return after taxes on distributions and sale of Fund Shares ¹ | -2.70% -5.50% -1.41% | -21.28% -22.23% -14.11% | -26.42% -27.22% -15.46% |
| Solactive Global Uranium Total Return Index (net) (Index returns do not reflect deductions for fees, expenses, or taxes) | -2.04% | -20.87% | -25.97% |
| S&P 500 Index (Index returns do not reflect deductions for fees, expenses, or taxes) | 11.96% | 14.66% | 12.72% |
| MSCI EAFE Index (net) ² (Index returns do not reflect deductions for fees, expenses, or taxes) | 1.00% | 6.53% | 2.95% |

¹ After-tax returns are calculated using the historical highest individual U.S. federal marginal income tax rates and do not reflect the impact of state and local taxes. Your actual after-tax returns will depend on your specific tax situation and may differ from those shown above. After-tax returns are not relevant to investors who hold Shares of the Fund through tax-deferred arrangements, such as 401(k) plans or individual retirement accounts (IRAs).

² As of March 1, 2017, the Fund changed its broad based benchmark from the S&P 500 Index to the MSCI EAFE Index. The new benchmark is a more appropriate comparison for the Fund.

FUND MANAGEMENT

Investment Adviser: Global X Management Company LLC.

Portfolio Managers: The professionals primarily responsible for the day-to-day management of the Fund are Luis Berruga, Chang Kim, CFA, James Ong and Hailey Harris ("Portfolio Managers"). Messrs. Berruga and Kim have been Portfolio Managers of the Fund since February 15, 2014. Mr. Ong and Ms. Harris have been Portfolio Managers of the Fund since March 1, 2016.

OTHER IMPORTANT INFORMATION REGARDING FUND SHARES

For important information about purchase and sale of Fund Shares, tax information and financial intermediary compensation, please turn to the sections of this Prospectus entitled "Purchase and Sale of Fund Shares," "Tax Information," and "Payments to Broker-Dealers and Other Financial Intermediaries" on page 43 of the Prospectus.

Global X Lithium & Battery Tech ETF

Ticker: LIT Exchange: NYSE Arca, Inc.

INVESTMENT OBJECTIVE

The Global X Lithium & Battery Tech ETF (formerly, Global X Lithium ETF) ("Fund") seeks to provide investment results that correspond generally to the price and yield performance, before fees and expenses, of the Solactive Global Lithium Index ("Underlying Index").

FEES AND EXPENSES

This table describes the fees and expenses that you may pay if you buy and hold shares ("Shares") of the Fund. You will also incur usual and customary brokerage commissions when buying and selling Shares.

Annual Fund Operating Expenses (expenses that you pay each year as a percentage of the value of your investment):

| Management Fees: | 0.75% |
|--|-------|
| Distribution and Service (12b-1) Fees: | None |
| Other Expenses: | 0.01% |
| Total Annual Fund Operating Expenses: | 0.76% |

Example: The following example is intended to help you compare the cost of investing in the Fund with the cost of investing in other funds. This example does not take into account customary brokerage commissions that you pay when purchasing or selling Shares of the Fund in the secondary market. The example assumes that you invest \$10,000 in the Fund for the time periods indicated and then sell all of your Shares at the end of those periods. The example also assumes that your investment has a 5% return each year and that the Fund's operating expenses remain the same. Although your actual costs may be higher or lower, based on these assumptions, your costs would be:

| One Year | Three Years | Five Years | Ten Years |
|----------|--------------------|-------------------|------------------|
| \$78 | \$243 | \$422 | \$942 |

Portfolio Turnover: The Fund pays transaction costs, such as commissions, when it buys and sells securities (or "turns over" its portfolio). A higher portfolio turnover rate may indicate higher transaction costs and may result in higher taxes when Shares are held in a taxable account. These costs, which are not reflected in annual fund operating expenses or in the example, affect the Fund's performance. During the most recent fiscal year, the Fund's portfolio turnover rate was 44.90% of the average value of its portfolio.

PRINCIPAL INVESTMENT STRATEGIES

The Fund invests at least 80% of its total assets in the securities of the Underlying Index and in American Depositary Receipts ("ADRs") and Global Depositary Receipts ("GDRs") based on the securities in the Underlying Index. The Fund also invests at least 80% of its total assets in securities of companies that are economically tied to the lithium industry. Companies economically tied to the lithium industry include those engaged in lithium mining and lithium battery production. The Fund's 80% investment policies are non-fundamental and require 60 days' prior written notice to shareholders before they can be changed. The Fund may lend securities representing up to one-third of the value of the Fund's total assets (including the value of the collateral received).

The Underlying Index is designed to measure broad-based equity market performance of global companies involved in the lithium industry, as defined by Solactive AG, the provider of the Underlying Index ("Index Provider"). As of December 30, 2016, the Underlying Index had 27 constituents, 22 of which are foreign companies. The Fund's investment objective and Underlying Index may be changed without shareholder approval.

The Underlying Index is sponsored by the Index Provider, which is an organization that is independent of the Fund and Global X Management Company LLC, the investment adviser for the Fund ("Adviser"). The Index Provider determines the relative weightings of the securities in the Underlying Index and publishes information regarding the market value of the Underlying Index.

The Adviser uses a "passive" or indexing approach to try to achieve the Fund's investment objective. Unlike many investment companies, the Fund does not try to outperform the Underlying Index and does not seek temporary defensive positions when markets decline or appear overvalued.

The Fund generally will use a replication strategy. A replication strategy is an indexing strategy that involves investing in the securities of the Underlying Index in approximately the same proportions as in the Underlying Index. However, the Fund may utilize a representative sampling strategy with respect to the Underlying Index when a replication strategy might be detrimental or disadvantageous to shareholders, such as when there are practical difficulties or substantial costs involved in compiling a portfolio of equity securities to replicate the Underlying Index, in instances in which a security in the Underlying Index becomes temporarily illiquid, unavailable or less liquid, or as a result of legal restrictions or limitations (such as tax diversification requirements) that apply to the Fund but not the Underlying Index.

The Adviser expects that, over time, the correlation between the Fund's performance and that of the Underlying Index, before fees and expenses, will exceed 95%. A correlation percentage of 100% would indicate perfect correlation. If the Fund uses a replication strategy, it can be expected to have greater correlation to the Underlying Index than if it uses a representative sampling strategy.

The Fund concentrates its investments (*i.e.*, holds 25% or more of its total assets) in a particular industry or group of industries to approximately the same extent that the Underlying Index is concentrated. As of December 30, 2016, the Underlying Index was concentrated in the Materials sector.

SUMMARY OF PRINCIPAL RISKS

As with any investment, you could lose all or part of your investment in the Fund, and the Fund's performance could trail that of other investments. There is no guarantee that the Fund will achieve its investment objective. The Fund is subject to the principal risks noted below, any of which may adversely affect the Fund's net asset value ("NAV"), trading price, yield, total return and ability to meet its investment objective, as well as other risks that are described in greater detail in the **Additional Information About the Funds** section of the Prospectus and in the Statement of Additional Information ("SAI").

Asset Class Risk: Securities in the Underlying Index or otherwise held in the Fund's portfolio may underperform in comparison to the general securities markets or other asset classes.

Authorized Participant Concentration Risk: The Fund has a limited number of financial institutions that may act as Authorized Participants. Only Authorized Participants who have entered into agreements with the Fund's distributor may engage in creation or redemption transactions directly with the Fund. To the extent that those Authorized Participants exit the business or are unable to process creation and/or redemption orders, and no other Authorized Participant is able to step forward to create or redeem in either of those cases, Shares may be more likely to trade at a premium or discount to NAV, and possibly face trading halts and/or delisting from an exchange. The Authorized Participant Concentration Risk may be heightened because the Fund invests in non-U.S. securities.

Commodity Exposure Risk: The Fund invests in lithium companies, which are susceptible to fluctuations in certain commodity markets. Any negative changes in commodity markets could have a great impact on lithium companies.

Commodity Price Relationship Risk: The Underlying Index measures the performance of companies involved in the lithium mining and lithium-ion battery industries and not the performance of the price of lithium itself. The securities of companies involved in the lithium industry may under- or over-perform the price of lithium itself over the short-term or the long-term.

Concentration Risk: Because the Fund's investments are concentrated in the materials sector, the Fund will be susceptible to loss due to adverse occurrences affecting this sector and metals and mining industries. To the extent that the Underlying Index concentrates in the securities of issuers in a particular industry or sector, the Fund will also concentrate its investments to approximately the same extent. By concentrating its investments in an industry or sector, the Fund faces more risks than if it were diversified broadly over numerous industries or sectors. Such industry-based risks, any of which may adversely affect the companies in which the Fund invests, may include, but are not limited to, the following: general economic conditions or cyclical market patterns that could negatively affect supply and demand in a particular industry; competition for resources, adverse labor relations, political or world events; obsolescence of technologies; and increased competition or new product introductions that may affect the profitability or viability of companies in an industry. In addition, at times, such industry or sector may be out of favor and underperform other industries or sectors or the market as a whole. For additional details on these risks, please see **Risks Related to Investing in the Exploration Industry, Risks Related to Investing in the Mining Industry**, and **Risks Related to Investing in the Materials Sector**.

Currency Risk: Because the Fund's NAV is determined in U.S. dollars, the Fund's NAV could decline if a relevant foreign currency depreciates against the U.S. dollar or if there are delays or limits on repatriation of such currency. Currency exchange rates can be very volatile and can change quickly and unpredictably. As a result, the Fund's NAV may change quickly and without warning, which could have a significant negative impact on the Fund.

Custody Risk: Less developed markets are more likely to experience problems with the clearing and settling of trades and the holding of securities by local banks, agents and depositories.

Emerging Market Risk: The Fund is expected to invest in securities in emerging market countries, currently including Chile, China, South Korea and Taiwan. The Fund may invest in securities from additional emerging markets as the Underlying Index rebalances over time. The Fund's investment in an emerging market country may be subject to a greater risk of loss than investments in developed markets. Securities markets of emerging market countries are less liquid, subject to greater price volatility, have smaller market capitalizations, have less government regulation, and are not subject to as extensive and frequent accounting, financial, and other reporting requirements as the securities markets of more developed countries.

Equity Securities Risk: Equity securities are subject to changes in value and their values may be more volatile than other asset classes, as a result of such factors as a company's business performance, investor perceptions, stock market trends and general economic conditions.

Exposure to Non-Lithium Markets Risk: Although the Fund invests a large percentage of its assets in the securities of companies that are active in the exploration and/or mining of lithium, these companies may derive a significant percentage of their profits from other business activities including, for example, the production of fertilizers and/or specialty and industrial chemicals. As a result, the performance of these markets and the profits of these companies from such activities may significantly impact the Fund's performance.

Foreign Securities Risk: The Fund is expected to invest in securities in foreign countries, currently including Chile, Canada, France, Australia, Japan, Taiwan, South Korea and China. The Fund may invest in securities from additional foreign countries as the Underlying Index rebalances over time. Investments in the securities of foreign issuers (including investments in ADRs and GDRs) are subject to the risks associated with investing in those foreign markets, such as heightened risks of inflation or nationalization. In addition, securities of foreign issuers may lose value due to political, economic and geographic events affecting a foreign issuer or market. During periods of social, political or economic instability in a country or region, the value of a foreign security traded on U.S. exchanges, nonetheless, could be affected by, among other things, increasing price volatility, illiquidity, or the closure of the primary market on which the security (or the security underlying the ADR or GDR) is traded. You may lose money due to political, economic and geographic events affecting a foreign issuer or market.

Geographic Risk: The Fund targets companies economically tied to the lithium industry and is expected to invest in securities in geographic regions currently including North America, Europe, Australia and Asia. The Fund may invest in additional or changing geographic regions as the Underlying Index rebalances over time. A natural or other disaster could occur in a geographic region in which the Fund invests, causing an adverse impact on the Fund's investments in North America, Europe, Australia and Asia.

Index-Related Risk: There is no guarantee that the Fund will achieve a high degree of correlation to the Underlying Index and therefore achieve its investment objective. Market disruptions and regulatory restrictions could have an adverse effect on the Fund's ability to adjust its exposure to the required levels in order to track the Underlying Index. Errors in index data, index computations and/or the construction of the Underlying Index in accordance with its methodology may occur from time to time and may not be identified and corrected by the Index Provider for a period of time or at all, which may have an adverse impact on the Fund and its shareholders.

International Closed Market Trading Risk: To the extent that the underlying securities held by the Fund trade on foreign exchanges that may be closed when the securities exchange on which the Fund's Shares trade is open, there are likely to be deviations between the current price of such an underlying security and the last quoted price for the underlying security (i.e., the Fund's quote from the closed foreign market). These deviations could result in premiums or discounts to the Fund's NAV that may be greater than those experienced by other exchange-traded funds.

Investable Universe of Companies Risk: The investable universe of companies in which the Fund may invest may be limited. If a company no longer meets the Index Provider's criteria for inclusion in the Underlying Index, the Fund may need to reduce or eliminate its holdings in that company. The reduction or elimination of the Fund's holdings in the company may have an adverse impact on the liquidity of the Fund's overall portfolio holdings and on Fund performance.

Issuer Risk: Fund performance depends on the performance of individual companies in which the Fund invests. Changes to the financial condition of any of those companies may cause the value of their securities to decline.

Large-Capitalization Companies Risk: Large-capitalization companies may trail the returns of the overall stock market. Large-capitalization stocks tend to go through cycles of doing better - or worse - than the stock market in general. These periods have, in the past, lasted for as long as several years.

Management Risk: The Fund is subject to the risk that the Adviser's investment management strategy may cause the Fund to underperform the market or its relevant benchmark or adversely affect the ability of the Fund to achieve its investment objective.

Market Risk: Turbulence in the financial markets and reduced liquidity may negatively affect issuers, which could have an adverse effect on the Fund. In addition, there is a risk that policy changes by the U.S. Government, Federal Reserve, or other government actors, which could include increasing interest rates, could cause increased volatility in financial markets and lead to higher levels of Fund redemptions, which could have a negative impact on the Fund. The Fund's NAV could decline over short periods due to short-term market movements and over longer periods during market downturns.

Market Trading Risk: The Fund faces numerous market trading risks, including the potential lack of an active market for Shares, losses from trading in secondary markets, periods of high volatility and disruption in the creation/redemption process of the Fund. Any of these factors may lead to the Shares trading at a premium or discount to NAV.

Micro-Capitalization Companies Risk: Stock prices of micro-cap companies are significantly more volatile, and more vulnerable to adverse business and economic developments, than those of larger companies. Microcap stocks may also be thinly traded, making it difficult for the Fund to buy and sell them.

Mid-Capitalization Companies Risk: Mid-capitalization companies may have greater price volatility, lower trading volume and less liquidity than large-capitalization companies. In addition, mid-capitalization companies may have have smaller revenues, narrower product lines, less management depth and experience, smaller shares of their product or service markets, fewer financial resources and less competitive strength than large-capitalization companies.

Non-Diversification Risk: The Fund is classified as a "non-diversified" investment company under the Investment Company Act of 1940 ("1940 Act"). As a result, the Fund is subject to the risk that it will be more volatile than a diversified fund because the Fund may invest its assets in a smaller number of issuers or may invest a larger proportion of its assets in a single issuer. As a result, the gains and losses on a single investment may have a greater impact on the Fund's NAV and may make the Fund more volatile than more diversified funds.

Passive Investment Risk: The Fund is not actively managed and the Adviser does not attempt to take defensive positions in declining markets. Unlike many investment companies, the Fund does not utilize an investing strategy that seeks returns in excess of its Underlying Index. Therefore, it would not necessarily buy or sell a security unless that security is added or removed, respectively, from the Underlying Index, even if that security generally is underperforming. Maintaining investments in securities regardless of market conditions or the performance of individual securities could cause the Fund's return to be lower than if the Fund employed an active strategy.

Premium/Discount Risk: Disruptions to creations and redemptions, the existence of extreme market volatility or potential lack of an active trading market for Shares may result in Shares trading at a significant premium or discount to NAV. If a shareholder purchases Shares at a time when the market price is at a premium to the NAV or sells Shares at a time when the market price is at a discount to the NAV, the shareholder may sustain losses.

Risks Related to Investing in the Exploration Industry: The exploration and development of mineral deposits involve significant financial risks over a significant period of time, which even a combination of careful evaluation, experience and knowledge may not eliminate. Few properties which are explored are ultimately developed into producing mines. Major expenditures may be required to establish reserves by drilling and to construct mining and processing facilities at a site. In addition, mineral exploration companies typically operate at a loss and are dependent on securing equity and/or debt financing, which might be more difficult to secure for an exploration company than for a more established counterpart.

Risks Related to Investing in the Lithium-Ion Battery Industry: Securities in the Fund's portfolio involved in the manufacturing of lithium-ion batteries are subject to the effects of price fluctuations of traditional and alternative sources of energy, developments in battery and alternative energy technology, the possibility that government subsidies for alternative energy will be eliminated and the possibility that lithium-ion technology is not suitable for widespread adoption.

Risks Related to Investing in the Mining Industry: Securities in the Fund's portfolio may be significantly subject to the effects of competitive pressures in the lithium mining industry and the price of lithium. The price of lithium may be affected by changes in inflation rates, interest rates, monetary policy, economic conditions and political stability. The price of lithium may fluctuate substantially over short periods of time, therefore the Fund's Share price may be more volatile than other types of investments. In addition, lithium mining companies may also be significantly affected by import controls, worldwide competition, liability for environmental damage, depletion of resources, and mandated expenditures for safety and pollution control devices.

Risks Related to Investing in the Materials Sector: Companies in the materials sector are affected by commodity price volatility, exchange rates, import controls and worldwide competition. At times, worldwide production of industrial materials has exceeded demand, leading to poor investment returns or outright losses. Issuers in the materials sector are at risk of depletion of resources, technological progress, labor relations, governmental regulations and environmental damage and product liability claims.

Securities Lending Risk: Securities lending involves a risk of loss because the borrower may fail to return the securities in a timely manner or at all. If the Fund is not able to recover the securities loaned, it may sell the collateral and purchase a replacement security in the market. Lending securities entails a risk of loss to the Fund if and to the extent that the market value of the loaned securities increases and the collateral is not increased accordingly. Additionally, the Fund will bear any loss on the investment of cash collateral it receives. These events could also trigger adverse tax consequences for the Fund. As securities on loan may not be voted by the Fund, there is a risk that the Fund may not be able to recall the securities in sufficient time to vote on material proxy matters.

Small-Capitalization Companies Risk: Compared to mid- and large-capitalization companies, small-capitalization companies may be less stable and more susceptible to adverse developments, and their securities may be more volatile and less liquid.

Tax Status Risk: The Fund intends to pay dividends each taxable year to enable it to continue to satisfy the distribution requirements necessary to qualify for treatment as a regulated investment company ("RIC"). If the Fund were to distribute to its shareholders less than the minimum amount required for any year, the Fund would become subject to federal income tax for that year on all of its taxable income and recognized gains, even those distributed to its shareholders. In addition, under the Internal Revenue Code of 1986, as amended (the "Code"), the Fund may not earn more than 10% of its annual gross income from gains resulting from the sale of commodities and precious metals. This could make it more difficult for the Fund to pursue its investment strategy and maintain qualification as a RIC. In lieu of potential disqualification as a RIC, the Fund is permitted to pay a tax for certain failures to satisfy this income requirement, which, in general, are limited to those due to reasonable cause and not willful neglect.

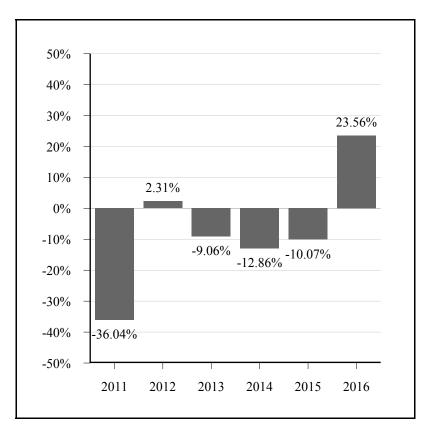
Tracking Error Risk: Tracking error is the divergence of the Fund's performance from that of the Underlying Index. Tracking error may occur because of differences between the securities and other instruments held in the Fund's portfolio and those included in the Underlying Index, pricing differences (including differences between a security's price at the local market close and the Fund's valuation of a security at the time of calculation of the Fund's NAV), differences in transaction costs, the Fund's holding of uninvested cash, differences in timing of the accrual of or the valuation of dividends or interest, tax gains or losses, changes to the Underlying Index or the costs to the Fund of complying with various new or existing regulatory requirements. This risk may be heightened during times of increased market volatility or other unsual market conditions. Tracking error also may result because the Fund incurs fees and expenses, while the Underlying Index does not. Index ETFs that are track indices with significant weight in emerging markets issuers may experience higher tracking error other than other index ETFs that do not track such indices.

Trading Halt Risk: An exchange or market may close or issue trading halts on specific securities, or the ability to buy or sell certain securities or financial instruments may be restricted, which may result in the Fund being unable to buy or sell certain securities or financial instruments. In such circumstances, the Fund may be unable to rebalance its portfolio, may be unable to accurately price its investments and/or may incur substantial trading losses.

Valuation Risk: The sales price the Fund could receive for a security may differ from the Fund's valuation of the security and may differ from the value used by the Underlying Index, particularly for securities that trade in low value or volatile markets or that are valued using a fair value methodology. The value of the securities in the Fund's portfolio may change on days when shareholders will not be able to purchase or sell the Fund's Shares.

PERFORMANCE INFORMATION

The bar chart and table that follow show how the Fund performed on a calendar year basis and provide an indication of the risks of investing in the Fund by showing changes in the Fund's performance from year to year and by showing how the Fund's average annual returns for the indicated periods compare with the Fund's benchmark index and a broad measure of market performance. The Fund's past performance (before and after taxes) is not necessarily indicative of how the Fund will perform in the future. Updated performance information is available online at www.globalxfunds.com.



Annual Total Returns (Years Ended December 31)

| Best Quarter: | 09/30/13 | 18.95% |
|----------------|----------|---------|
| Worst Quarter: | 09/30/11 | -31.46% |

Average Annual Total Returns (for the Periods Ended December 31, 2016)

| | One Year Ended December 31, 2016 | Five Years Ended December 31, 2016 | Since Inception (07/22/2010) |
|--|-------------------------------------|---------------------------------------|---------------------------------|
| Global X Lithium & Battery Tech ETF: Return before taxes Return after taxes on distributions ¹ Return after taxes on distributions and sale of Fund Shares ¹ | 23.56% 22.88% 13.78% | -2.07% -2.30% -1.51% | -2.48% -2.69% -1.78% |
| Solactive Global Lithium Index (net) (Index returns do not reflect deductions for fees, expenses, or taxes) | 24.81% | -1.33% | -1.65% |
| S&P 500 Index (Index returns do not reflect deductions for fees, expenses, or taxes) | 11.96% | 14.66% | 14.16% |
| MSCI ACWI Index (net) ² (Index returns do not reflect deductions for fees, expenses, or taxes) | 7.86% | 9.36% | 8.48% |

¹ After-tax returns are calculated using the historical highest individual U.S. federal marginal income tax rates and do not reflect the impact of state and local taxes. Your actual after-tax returns will depend on your specific tax situation and may differ from those shown above. After-tax returns are not relevant to investors who hold Shares of the Fund through tax-deferred arrangements, such as 401(k) plans or individual retirement accounts (IRAs).

² As of March 1, 2017, the Fund changed its broad based benchmark from the S&P 500 Index to the MSCI ACWI Index. The new benchmark is a more appropriate comparison for the Fund.

FUND MANAGEMENT

Investment Adviser: Global X Management Company LLC.

Portfolio Managers: The professionals primarily responsible for the day-to-day management of the Fund are Luis Berruga, Chang Kim, CFA, James Ong and Hailey Harris ("Portfolio Managers"). Messrs. Berruga and Kim have been Portfolio Managers of the Fund since February 15, 2014. Mr. Ong and Ms. Harris have been Portfolio Managers of the Fund since March 1, 2016.

OTHER IMPORTANT INFORMATION REGARDING FUND SHARES

For important information about purchase and sale of Fund Shares, tax information and financial intermediary compensation, please turn to the sections of this Prospectus entitled "Purchase and Sale of Fund Shares," "Tax Information," and "Payments to Broker-Dealers and Other Financial Intermediaries" on page 43 of the Prospectus.

Global X Fertilizers/Potash ETF

Ticker: SOIL Exchange: NYSE Arca, Inc.

INVESTMENT OBJECTIVE

The Global X Fertilizers/Potash ETF ("Fund") seeks to provide investment results that correspond generally to the price and yield performance, before fees and expenses, of the Solactive Global Fertilizers/Potash Total Return Index ("Underlying Index").

FEES AND EXPENSES

This table describes the fees and expenses that you may pay if you buy and hold shares ("Shares") of the Fund. You will also incur usual and customary brokerage commissions when buying and selling Shares.

Annual Fund Operating Expenses (expenses that you pay each year as a percentage of the value of your investment):

| Management Fees: | 0.69% |
|--|-------|
| Distribution and Service (12b-1) Fees: | None |
| Other Expenses: | 0.00% |
| Total Annual Fund Operating Expenses: | 0.69% |

Example: The following example is intended to help you compare the cost of investing in the Fund with the cost of investing in other funds. This example does not take into account customary brokerage commissions that you pay when purchasing or selling shares of the Fund in the secondary market. The example assumes that you invest \$10,000 in the Fund for the time periods indicated and then sell all of your shares at the end of those periods. The example also assumes that your investment has a 5% return each year and that the Fund's operating expenses remain the same. Although your actual costs may be higher or lower, based on these assumptions, your costs would be:

| One Year | Three Years | Five Years | Ten Years |
|----------|--------------------|-------------------|------------------|
| \$70 | \$221 | \$384 | \$859 |

Portfolio Turnover: The Fund pays transaction costs, such as commissions, when it buys and sells securities (or "turns over" its portfolio). A higher portfolio turnover rate may indicate higher transaction costs and may result in higher taxes when Shares are held in a taxable account. These costs, which are not reflected in annual fund operating expenses or in the example, affect the Fund's performance. During the most recent fiscal year, the Fund's portfolio turnover rate was 25.38% of the average value of its portfolio.

PRINCIPAL INVESTMENT STRATEGIES

The Fund invests at least 80% of its total assets in the securities of the Underlying Index and in American Depositary Receipts ("ADRs") and Global Depositary Receipts ("GDRs") based on the securities in the Underlying Index. The Fund also invests at least 80% of its total assets in securities of companies that are economically tied to the fertilizer/potash industry. Companies primarily engaged in the fertilizer/potash industry include those engaged in the development, distribution and/or production of fertilizers. The Fund's 80% investment policies are non-fundamental and require 60 days' prior written notice to shareholders before they can be changed. The Fund may lend securities representing up to one-third of the value of the Fund's total assets (including the value of the collateral received).

The Underlying Index is designed to track the performance of the largest listed companies globally that are active in some aspect of the fertilizer/potash industry, as defined by Solactive AG, the provider of the Underlying Index ("Index Provider"). As of December 30, 2016, the Underlying Index had 28 constituents, 23 of which are foreign companies. The Fund's investment objective and Underlying Index may be changed without shareholder approval.

The Underlying Index is sponsored by the Index Provider, which is an organization that is independent of the Fund and Global X Management Company LLC, the investment adviser for the Fund ("Adviser"). The Index Provider determines the relative weightings of the securities in the Underlying Index and publishes information regarding the market value of the Underlying Index.

The Adviser uses a "passive" or indexing approach to try to achieve the Fund's investment objective. Unlike many investment companies, the Fund does not try to outperform the Underlying Index and does not seek temporary defensive positions when markets decline or appear overvalued.

The Fund generally will use a replication strategy. A replication strategy is an indexing strategy that involves investing in the securities of the Underlying Index in approximately the same proportions as in the Underlying Index. However, the Fund may utilize a representative sampling strategy with respect to the Underlying Index when a replication strategy might be detrimental or disadvantageous to shareholders, such as when there are practical difficulties or substantial costs involved in compiling a portfolio of equity securities to replicate the Underlying Index, in instances in which a security in the Underlying Index becomes temporarily illiquid, unavailable or less liquid, or as a result of legal restrictions or limitations (such as tax diversification requirements) that apply to the Fund but not the Underlying Index.

The Adviser expects that, over time, the correlation between the Fund's performance and that of the Underlying Index, before fees and expenses, will exceed 95%. A correlation percentage of 100% would indicate perfect correlation. If the Fund uses a replication strategy, it can be expected to have greater correlation to the Underlying Index than if it uses a representative sampling strategy.

The Fund concentrates its investments (*i.e.*, holds 25% or more of its total assets) in a particular industry or group of industries to approximately the same extent that the Underlying Index is concentrated. As of December 30, 2016, the Underlying Index was concentrated in the Materials sector.

SUMMARY OF PRINCIPAL RISKS

As with any investment, you could lose all or part of your investment in the Fund, and the Fund's performance could trail that of other investments. There is no guarantee that the Fund will achieve its investment objective. The Fund is subject to the principal risks noted below, any of which may adversely affect the Fund's net asset value ("NAV"), trading price, yield, total return and ability to meet its investment objective, as well as other risks that are described in greater detail in the **Additional Information About the Funds** section of the Prospectus and in the Statement of Additional Information ("SAI").

Asset Class Risk: Securities in the Underlying Index or otherwise held in the Fund's portfolio may underperform in comparison to the general securities markets or other asset classes.

Assets Under Management (AUM) Risk: From time to time an Authorized Participant, a third party investor, the Fund's adviser or another affiliate of the Fund's adviser or the Fund may invest in the Fund and hold its investment for a specific period of time in order to facilitate commencement of the Fund's operations or for the Fund to achieve size or scale. There can be no assurance that any such entity would not redeem its investment or that the size of the Fund would be maintained at such levels which could negatively impact the Fund.

Authorized Participant Concentration Risk: The Fund has a limited number of financial institutions that may act as Authorized Participants. Only Authorized Participants who have entered into agreements with the Fund's distributor may engage in creation or redemption transactions directly with the Fund. To the extent that those Authorized Participants exit the business or are unable to process creation and/or redemption orders, and no other Authorized Participant is able to step forward to create or redeem in either of those cases, Shares may be more likely to trade at a premium or discount to NAV, and possibly face trading halts and/or delisting from an exchange. The Authorized Participant Concentration Risk may be heightened because the Fund invests in non-U.S. securities.

Commodity Exposure Risk: The Fund invests in companies that are economically tied to the fertilizers/potash industry, which are susceptible to fluctuations in certain commodity markets. Any negative changes in commodity markets could have a great impact on the fertilizers/potash industry.

Commodity Prices Relationship Risk: The Underlying Index measures the performance of companies involved in the fertilizer industry and not the performance of fertilizer commodities themselves. The securities of companies involved in the fertilizer industry may under- or over-perform fertilizer commodities prices over the short-term or the long-term.

Concentration Risk: Because the Fund's investments are concentrated in the materials sector, the Fund will be susceptible to loss due to adverse occurrences affecting this sector and fertilizer industry. To the extent that the Underlying Index concentrates in the securities of issuers in a particular industry or sector, the Fund will also concentrate its investments to approximately the same extent. By concentrating its investments in an industry or sector, the Fund faces more risks than if it were diversified broadly over numerous industries or sectors. Such industry-based risks, any of which may adversely affect the companies in which the Fund invests, may include, but are not limited to, the following: general economic conditions or cyclical market patterns that could

negatively affect supply and demand in a particular industry; competition for resources, adverse labor relations, political or world events; obsolescence of technologies; and increased competition or new product introductions that may affect the profitability or viability of companies in an industry. In addition, at times, such industry or sector may be out of favor and underperform other industries or sectors or the market as a whole. For additional details on these risks, please see **Risks Related to Investing in the Exploration Industry**, **Risks Related to Investing in the Mining Industry**, and **Risks Related to Investing in the Materials Sector**.

Currency Risk: Because the Fund's NAV is determined in U.S. dollars, the Fund's NAV could decline if a relevant foreign currency depreciates against the U.S. dollar or if there are delays or limits on repatriation of such currency. Currency exchange rates can be very volatile and can change quickly and unpredictably. As a result, the Fund's NAV may change quickly and without warning, which could have a significant negative impact on the Fund.

Custody Risk: Less developed markets are more likely to experience problems with the clearing and settling of trades and the holding of securities by local banks, agents and depositories.

Emerging Market Risk: The Fund targets fertilizer companies globally and is expected to invest in securities in emerging market countries, currently including China, South Korea, Taiwan, and Turkey. The Fund may invest in securities from additional emerging markets as the Underlying Index rebalances over time. The Fund's investment in an emerging market country may be subject to a greater risk of loss than investments in developed markets. Securities markets of emerging market countries are less liquid, subject to greater price volatility, have smaller market capitalizations, have less government regulation, and are not subject to as extensive and frequent accounting, financial, and other reporting requirements as the securities markets of more developed countries.

Equity Securities Risk: Equity securities are subject to changes in value and their values may be more volatile than other asset classes, as a result of such factors as a company's business performance, investor perceptions, stock market trends and general economic conditions.

Foreign Securities Risk: The Fund targets fertilizer companies globally and is expected to invest in securities in foreign countries, currently including Australia, Brazil, Canada, Chile, China, Germany, Israel, Norway, Russia, South Korea, Switzerland, Taiwan and Turkey. The Fund may invest in securities from additional foreign countries as the Underlying Index rebalances over time. Investments in the securities of foreign issuers (including investments in ADRs and GDRs) are subject to the risks associated with investing in those foreign markets, such as heightened risks of inflation or nationalization. In addition, securities of foreign issuers may lose value due to political, economic and geographic events affecting a foreign issuer or market. During periods of social, political or economic instability in a country or region, the value of a foreign security traded on U.S. exchanges, nonetheless, could be affected by, among other things, increasing price volatility, illiquidity, or the closure of the primary market on which the security (or the security underlying the ADR or GDR) is traded. You may lose money due to political, economic and geographic events affecting a foreign issuer or market.

Geographic Risk: The Fund targets fertilizer companies globally and is expected to invest in securities in geographic regions currently including Asia, Europe, and North America. The Fund may invest in additional or changing geographic regions as the Underlying Index rebalances over time. A natural or other disaster could occur in a geographic region in which the Fund invests, causing an adverse impact on the Fund's investments in Asia, Europe, and North America.

Index-Related Risk: There is no guarantee that the Fund will achieve a high degree of correlation to the Underlying Index and therefore achieve its investment objective. Market disruptions and regulatory restrictions could have an adverse effect on the Fund's ability to adjust its exposure to the required levels in order to track the Underlying Index. Errors in index data, index computations and/or the construction of the Underlying Index in accordance with its methodology may occur from time to time and may not be identified and corrected by the Index Provider for a period of time or at all, which may have an adverse impact on the Fund and its shareholders.

International Closed Market Trading Risk: To the extent that the underlying securities held by the Fund trade on foreign exchanges that may be closed when the securities exchange on which the Fund's Shares trade is open, there are likely to be deviations between the current price of such an underlying security and the last quoted price for the underlying security (i.e., the Fund's quote from the closed foreign market). These deviations could result in premiums or discounts to the Fund's NAV that may be greater than those experienced by other exchange-traded funds.

Investable Universe of Companies Risk: The investable universe of companies in which the Fund may invest may be limited. If a company no longer meets the Index Provider's criteria for inclusion in the Underlying Index, the Fund may need to reduce or

eliminate its holdings in that company. The reduction or elimination of the Fund's holdings in the company may have an adverse impact on the liquidity of the Fund's overall portfolio holdings and on Fund performance.

Issuer Risk: Fund performance depends on the performance of individual companies in which the Fund invests. Changes to the financial condition of any of those companies may cause the value of their securities to decline.

Large-Capitalization Companies Risk: Large-capitalization companies may trail the returns of the overall stock market. Large-capitalization stocks tend to go through cycles of doing better - or worse - than the stock market in general. These periods have, in the past, lasted for as long as several years.

Management Risk: The Fund is subject to the risk that the Adviser's investment management strategy may cause the Fund to underperform the market or its relevant benchmark or adversely affect the ability of the Fund to achieve its investment objective.

Market Risk: Turbulence in the financial markets and reduced liquidity may negatively affect issuers, which could have an adverse effect on the Fund. In addition, there is a risk that policy changes by the U.S. Government, Federal Reserve, or other government actors, which could include increasing interest rates, could cause increased volatility in financial markets and lead to higher levels of Fund redemptions, which could have a negative impact on the Fund. The Fund's NAV could decline over short periods due to short-term market movements and over longer periods during market downturns.

Market Trading Risk: The Fund faces numerous market trading risks, including the potential lack of an active market for Shares, losses from trading in secondary markets, periods of high volatility and disruption in the creation/redemption process of the Fund. Any of these factors may lead to the Shares trading at a premium or discount to NAV.

Mid-Capitalization Companies Risk: Mid-capitalization companies may have greater price volatility, lower trading volume and less liquidity than large-capitalization companies. In addition, mid-capitalization companies may have have smaller revenues, narrower product lines, less management depth and experience, smaller shares of their product or service markets, fewer financial resources and less competitive strength than large-capitalization companies.

Non-Diversification Risk: The Fund is classified as a "non-diversified" investment company under the Investment Company Act of 1940 ("1940 Act"). As a result, the Fund is subject to the risk that it will be more volatile than a diversified fund because the Fund may invest its assets in a smaller number of issuers or may invest a larger proportion of its assets in a single issuer. As a result, the gains and losses on a single investment may have a greater impact on the Fund's NAV and may make the Fund more volatile than more diversified funds.

Passive Investment Risk: The Fund is not actively managed and the Adviser does not attempt to take defensive positions in declining markets. Unlike many investment companies, the Fund does not utilize an investing strategy that seeks returns in excess of its Underlying Index. Therefore, it would not necessarily buy or sell a security unless that security is added or removed, respectively, from the Underlying Index, even if that security generally is underperforming. Maintaining investments in securities regardless of market conditions or the performance of individual securities could cause the Fund's return to be lower than if the Fund employed an active strategy.

Premium/Discount Risk: Disruptions to creations and redemptions, the existence of extreme market volatility or potential lack of an active trading market for Shares may result in Shares trading at a significant premium or discount to NAV. If a shareholder purchases Shares at a time when the market price is at a premium to the NAV or sells Shares at a time when the market price is at a discount to the NAV, the shareholder may sustain losses.

Risks Related to Investing in the Exploration Industry: The exploration and development of mineral deposits involve significant financial risks over a significant period of time, which even a combination of careful evaluation, experience and knowledge may not eliminate. Few properties which are explored are ultimately developed into producing mines. Major expenditures may be required to establish reserves by drilling and to construct mining and processing facilities at a site. In addition, mineral exploration companies typically operate at a loss and are dependent on securing equity and/or debt financing, which might be more difficult to secure for an exploration company than for a more established counterpart.

Risks Related to Investing in the Mining Industry: Economic forces, including forces affecting the agricultural commodity, energy and financial markets, as well as government policies and regulations affecting the agricultural sector and related industries, could adversely affect the Fund's portfolio companies and, thus, the Fund's returns. Agricultural production and trade flows are significantly affected by government policies and regulations. In addition, the Fund's portfolio companies must comply with a broad range of environmental laws and regulations which could adversely affect the Fund. Additional or more stringent

environmental laws and regulations may be enacted in the future and such changes could have a material adverse effect on the business of the Fund's portfolio companies.

Securities in the Fund's portfolio also may be significantly subject to the effects of competitive pressures in the fertilizer industry and the price of fertilizer commodities. The price of fertilizer may be affected by changes in inflation rates, interest rates, monetary policy, economic conditions and political stability. The price of fertilizer may fluctuate substantially over short periods of time, therefore the Fund's Share price may be more volatile than other types of investments. In addition, fertilizer companies may also be significantly affected by import controls, worldwide competition, liability for environmental damage, depletion of resources, and mandated expenditures for safety and pollution control devices.

Risks Related to Investing in the Materials Sector: Companies in the materials sector are affected by commodity price volatility, exchange rates, import controls and worldwide competition. At times, worldwide production of industrial materials has exceeded demand, leading to poor investment returns or outright losses. Issuers in the materials sector are at risk of depletion of resources, technological progress, labor relations, governmental regulations and environmental damage and product liability claims.

Securities Lending Risk: Securities lending involves a risk of loss because the borrower may fail to return the securities in a timely manner or at all. If the Fund is not able to recover the securities loaned, it may sell the collateral and purchase a replacement security in the market. Lending securities entails a risk of loss to the Fund if and to the extent that the market value of the loaned securities increases and the collateral is not increased accordingly. Additionally, the Fund will bear any loss on the investment of cash collateral it receives. These events could also trigger adverse tax consequences for the Fund. As securities on loan may not be voted by the Fund, there is a risk that the Fund may not be able to recall the securities in sufficient time to vote on material proxy matters.

Small-Capitalization Companies Risk: Compared to mid- and large-capitalization companies, small-capitalization companies may be less stable and more susceptible to adverse developments, and their securities may be more volatile and less liquid.

Tax Status Risk: The Fund intends to pay dividends each taxable year to enable it to continue to satisfy the distribution requirements necessary to qualify for treatment as a regulated investment company ("RIC"). If the Fund were to distribute to its shareholders less than the minimum amount required for any year, the Fund would become subject to federal income tax for that year on all of its taxable income and recognized gains, even those distributed to its shareholders. In addition, under the Internal Revenue Code of 1986, as amended (the "Code"), the Fund may not earn more than 10% of its annual gross income from gains resulting from the sale of commodities and precious metals. This could make it more difficult for the Fund to pursue its investment strategy and maintain qualification as a RIC. In lieu of potential disqualification as a RIC, the Fund is permitted to pay a tax for certain failures to satisfy this income requirement, which, in general, are limited to those due to reasonable cause and not willful neglect.

Tracking Error Risk: Tracking error is the divergence of the Fund's performance from that of the Underlying Index. Tracking error may occur because of differences between the securities and other instruments held in the Fund's portfolio and those included in the Underlying Index, pricing differences (including differences between a security's price at the local market close and the Fund's valuation of a security at the time of calculation of the Fund's NAV), differences in transaction costs, the Fund's holding of uninvested cash, differences in timing of the accrual of or the valuation of dividends or interest, tax gains or losses, changes to the Underlying Index or the costs to the Fund of complying with various new or existing regulatory requirements. This risk may be heightened during times of increased market volatility or other unsual market conditions. Tracking error also may result because the Fund incurs fees and expenses, while the Underlying Index does not. Index ETFs that are track indices with significant weight in emerging markets issuers may experience higher tracking error other than other index ETFs that do not track such indices.

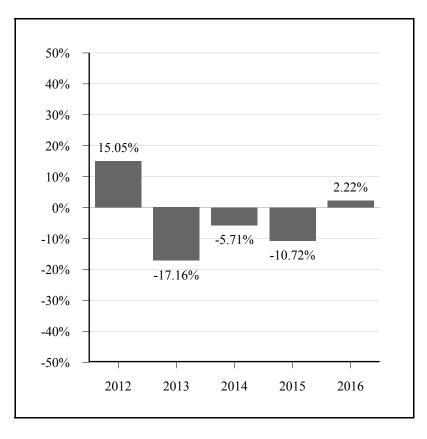
Trading Halt Risk: An exchange or market may close or issue trading halts on specific securities, or the ability to buy or sell certain securities or financial instruments may be restricted, which may result in the Fund being unable to buy or sell certain securities or financial instruments. In such circumstances, the Fund may be unable to rebalance its portfolio, may be unable to accurately price its investments and/or may incur substantial trading losses.

Valuation Risk: The sales price the Fund could receive for a security may differ from the Fund's valuation of the security and may differ from the value used by the Underlying Index, particularly for securities that trade in low value or volatile markets or that are valued using a fair value methodology. The value of the securities in the Fund's portfolio may change on days when shareholders will not be able to purchase or sell the Fund's Shares.

PERFORMANCE INFORMATION

The bar chart and table that follow show how the Fund performed on a calendar year basis and provide an indication of the risks of investing in the Fund by showing changes in the Fund's performance from year to year and by showing how the Fund's average

annual returns for the indicated periods compare with the Fund's benchmark index and a broad measure of market performance. The Fund's past performance (before and after taxes) is not necessarily indicative of how the Fund will perform in the future. Updated performance information is available online at www.globalxfunds.com.



Annual Total Returns (Years Ended December 31)

| Best Quarter: | 03/31/12 | 13.09% |
|----------------|----------|---------|
| Worst Quarter: | 09/30/15 | -17.24% |

Average Annual Total Returns (for the Periods Ended December 31, 2016)

| | One Year Ended December 31, 2016 | Five Years Ended December 31, 2016 | Since Inception (05/25/11) |
|--|-------------------------------------|---------------------------------------|-------------------------------|
| Global X Fertilizers/Potash ETF: Return before taxes Return after taxes on distributions ¹ | 2.22% 1.51% | -3.89% -4.18% | -6.75% -7.01% |
| Return after taxes on distributions and sale of Fund Shares ¹ Solactive Global Fertilizers/Potash Total Return Index (net) (Index returns do not reflect deductions for fees, expenses, or taxes) | 1.93% 2.64% | -2.63% -3.65% | -4.68% -6.47% |
| S&P 500 Index (Index returns do not reflect deductions for fees, expenses, or taxes) | 11.96% | 14.66% | 12.26% |
| MSCI ACWI Index (net) ² (Index returns do not reflect deductions for fees, expenses, or taxes) | 7.86% | 9.36% | 6.21% |

¹ After-tax returns are calculated using the historical highest individual U.S. federal marginal income tax rates and do not reflect the impact of state and local taxes. Your actual after-tax returns will depend on your specific tax situation and may differ from those shown above. After-tax returns are not relevant to investors who hold Shares of the Fund through tax-deferred arrangements, such as 401(k) plans or individual retirement accounts (IRAs).

² As of March 1, 2017, the Fund changed its broad based benchmark from the S&P 500 Index to the MSCI ACWI Index. The new benchmark is a more appropriate comparison for the Fund.

FUND MANAGEMENT

Investment Adviser: Global X Management Company LLC.

Portfolio Managers: The professionals primarily responsible for the day-to-day management of the Fund are Luis Berruga, Chang Kim, CFA, James Ong and Hailey Harris ("Portfolio Managers"). Messrs. Berruga and Kim have been Portfolio Managers of the Fund since February 15, 2014. Mr. Ong and Ms. Harris have been Portfolio Managers of the Fund since March 1, 2016.

OTHER IMPORTANT INFORMATION REGARDING FUND SHARES

For important information about purchase and sale of Fund Shares, tax information and financial intermediary compensation, please turn to the sections of this Prospectus entitled "Purchase and Sale of Fund Shares," "Tax Information," and "Payments to Broker-Dealers and Other Financial Intermediaries" on page 43 of the Prospectus.

PURCHASE AND SALE OF FUND SHARES

Shares of the Funds are or will be listed and traded at market prices on a national securities exchange. Shares may only be purchased and sold on the Exchange through a broker-dealer. The price of Shares is based on market price, and because ETF shares trade at market prices rather than at NAV, Shares may trade at a price greater than NAV (a premium) or less than NAV (a discount). Only "Authorized Participants" (as defined in the SAI) who have entered into agreements with the Funds' distributor, SEI Investments Distribution Co. ("Distributor"), may engage in creation or redemption transactions directly with a Fund. The Funds will only issue or redeem Shares that have been aggregated into blocks of 50,000 Shares or multiples thereof ("Creation Units"). The Funds will issue or redeem Creation Units in return for a basket of cash and/or securities that a Fund specifies each Business Day.

TAX INFORMATION

Each Fund intends to make distributions that may be taxable to you as ordinary income or capital gains, unless you are investing through a tax-deferred arrangement, such as a 401(k) plan or an individual retirement account ("IRA"), in which case distributions from such tax-deferred arrangement, may be taxable to you.

PAYMENTS TO BROKER-DEALERS AND OTHER FINANCIAL INTERMEDIARIES

The Adviser and its related companies may pay broker/dealers or other financial intermediaries (such as a bank) for the sale of Fund Shares and related services. These payments may create a conflict of interest by influencing your broker/dealer, sales persons or other intermediary or its employees or associated persons to recommend a Fund over another investment. Ask your financial adviser or visit your financial intermediary's website for more information.

ADDITIONAL INFORMATION ABOUT THE FUNDS

Each Fund invests at least 80% of its total assets in the securities of the Underlying Index. Each Fund's 80% investment policy is non-fundamental and requires 60 days' prior written notice to shareholders before it can be changed. The Adviser anticipates that, generally, each Fund will hold all of the securities that comprise its Underlying Index in proportion to their weightings in such Underlying Index. However, under various circumstances, it may not be possible or practicable to purchase all of those securities in those weightings. In these circumstances, a Fund may purchase a sample of securities in its Index. There also may be instances in which the Adviser may choose to underweight or overweight a security in a Fund's Underlying Index, purchase securities not in the Fund's Underlying Index that the Adviser believes are appropriate to substitute for certain securities in such Underlying Index or utilize various combinations of other available investment techniques in seeking to replicate as closely as possible, before fees and expenses, the price and yield performance of a Fund's Underlying Index. Each Fund may sell securities that are represented in its Underlying Index in anticipation of their removal from such Underlying Index or purchase securities not represented in its Index in anticipation of their addition to such Underlying Index. Each Fund's investment objective and its Underlying Index may be changed without shareholder approval.

The Funds are subject to the risks described below. Some or all of these risks may adversely affect a Fund's NAV, trading price, yield, total return and/or its ability to meet its objectives.

Asset Class Risk

The returns from the types of securities in which a Fund invests may under-perform returns from the various general securities markets or different asset classes. The stocks in the Underlying Indices may under-perform fixed-income investments and stock market investments that track other markets, segments and sectors. Different types of securities tend to go through cycles of outperformance and under-performance in comparison to the general securities markets.

Assets Under Management Risk

Assets Under Management Risk applies to the Global X Fertilizers/Potash ETF.

From time to time an authorized participant, a third party investor, the Fund's adviser or another affiliate of the Fund's adviser or the Fund may invest in the Fund and hold its investment for a specific period of time in order to facilitate commencement of the Fund's operations or for the Fund to achieve size or scale. There can be no assurance that any such entity would not redeem its investment or that the size of the Fund would be maintained at such levels which could negatively impact the Fund.

Authorized Participant Concentration Risk

A Fund has a limited number of financial institutions that may act as Authorized Participants ("APs"). Only APs who have entered into agreements with the Fund's distributor may engage in creation or redemption transactions directly with the Fund. To the extent that those APs exit the business, or are unable to process creation and/or redemption orders, and no other AP is able to step forward to create and redeem in either of those cases, Shares may trade like closed-end fund shares at a discount to NAV, and may possibly face delisting from the Exchange.

Commodity Exposure Risk

To the extent that its Underlying Index invests in, or otherwise has exposure to, securities and markets that are susceptible to fluctuations in certain commodity markets, any negative changes in commodity markets could have a great impact on a Fund. Commodity prices may be influenced or characterized by unpredictable factors, including, where applicable, high volatility, changes in supply and demand relationships, weather, agriculture, trade, changes in interest rates and monetary and other governmental policies, action and inaction. Securities of companies held by a Fund that are dependent on a single commodity, or are concentrated on a single commodity sector, may typically exhibit even higher volatility attributable to commodity prices.

Commodity Price Relationship Risk

Each Underlying Index measures the performance of companies engaged in a particular industry and not the performance of metal or commodities prices themselves. Companies may under- or over-perform metal or commodities prices over the short-term or the long-term.

Concentration Risk

In following its methodology, an Underlying Index will be concentrated to a significant degree in securities of issuers located in a single country, market, industry, group of industries, asset class, or sector. To the extent that the Underlying Index concentrates in the securities of issuers in such an area, a Fund will also concentrate its investments to approximately the same extent. By concentrating its investments in a single country, market, industry, group of industries, asset class, or sector, a Fund faces more risks than if it were diversified broadly over numerous such areas. Such risks, any of which may adversely affect the companies in which a Fund invests, may include, but are not limited to, the following: general economic conditions or cyclical market patterns that could negatively affect supply and demand; competition for resources, adverse labor relations, political or world events; obsolescence of technologies; and increased competition or new product introductions that may affect the profitability or viability of companies in a country, market, industry, group of industries, asset class, or sector. In addition, at times, such country, market, industry, group of industries, asset class, or sector and underperform other such categories or the market as a whole.

Currency Risk

Foreign currencies are subject to risks, which include changes in the debt level and trade deficit of the country issuing the foreign currency; inflation rates of the United States and the country issuing the foreign currency; investors' expectations concerning inflation rates; interest rates of the United States and the country issuing the foreign currency; investors' expectations concerning interest rates; investment and trading activities of mutual funds, hedge funds and currency funds; and global or regional political, economic or financial events and situations.

In addition, a foreign currency in which a Fund invests may not maintain its long-term value in terms of purchasing power in the future. When the price of a foreign currency in which a Fund invests declines, it may have an adverse impact on the Fund.

Foreign exchange rates are influenced by the factors identified above and may also be influenced by: changing supply and demand for a particular currency; monetary policies of governments (including exchange control programs, restrictions on local exchanges or markets and limitations on foreign investment in a country or on investment by residents of a country in other countries); changes in balances of payments and trade; trade restrictions; and currency devaluations and revaluations. Also, governments from time to time intervene in the currency markets, directly and by regulation, in order to influence prices directly. These events and actions are unpredictable. The resulting volatility in the U.S. dollar/foreign currency exchange rate could materially and adversely affect the performance of a Fund.

Custody Risk

Custody risk refers to risks in the process of clearing and settling trades and to the holding of securities by local banks, agents and depositories. Low trading volumes and volatile prices in less developed markets make trades harder to complete and settle. Local agents are held only to the standard of care of the local markets. Governments or trade groups may compel local agents to hold securities in designated depositories that are subject to independent evaluation. The less developed a country's securities market, the greater the likelihood of custody problems occurring.

Emerging Market Risk

Emerging markets risk is the risk that the securities markets of emerging countries are less liquid, subject to greater price volatility, have smaller market capitalizations, have less government regulation and are not subject to as extensive and frequent accounting, financial and other reporting requirements as the securities markets of more developed countries, as has historically been the case.

The risks of foreign investment are heightened when the issuer is located in an emerging country. A Fund's purchase and sale of portfolio securities in certain emerging countries may be constrained by limitations relating to daily changes in the prices of listed securities, periodic trading or settlement volume and/or limitations on aggregate holdings of foreign investors. Such limitations may be computed based on the aggregate trading volume by or holdings of a Fund, the Adviser, its affiliates and their respective clients and other service providers. A Fund may not be able to sell securities in circumstances where price, trading or settlement volume limitations have been reached.

Foreign investment in the securities markets of certain emerging countries is restricted or controlled to varying degrees, which may limit investment in such countries or increase the administrative costs of such investments. For example, certain Asian countries require government approval prior to investments by foreign persons or limit investment by foreign persons to only a specified percentage of an issuer's outstanding securities or a specific class of securities which may have less advantageous terms (including price) than securities of the issuer available for purchase by nationals. In addition, certain countries may restrict or

prohibit investment opportunities in issuers or industries deemed important to national interests. Such restrictions may affect the market price, liquidity and rights of securities that may be purchased by a Fund. The repatriation of both investment income and capital from certain emerging countries is subject to restrictions, such as the need for governmental consents. In situations where a country restricts direct investment in securities (which may occur in certain Asian, Latin American and other countries), a Fund may invest in such countries through other investment funds in such countries.

Many emerging countries have recently experienced currency devaluations and substantial (and, in some cases, extremely high) rates of inflation. Other emerging countries have experienced economic recessions. These circumstances have had a negative effect on the economies and securities markets of those emerging countries. Economies in emerging countries generally are dependent heavily upon commodity prices and international trade and, accordingly, have been and may continue to be affected adversely by the economies of their trading partners, trade barriers, exchange controls, managed adjustments in relative currency values and other protectionist measures imposed or negotiated by the countries with which they trade. As a result, emerging countries are particularly vulnerable to downturns of the world economy. The recent global financial crisis tightened international credit supplies and weakened the global demand for their exports. As a result, certain of these economies faced significant economic difficulties, which caused some emerging market economies to fall into recession. Recovery from such conditions may be gradual and/or halting as weak economic conditions in developed markets may continue to suppress demand for exports from emerging countries.

Many emerging countries are subject to a substantial degree of economic, political and social instability. Governments of some emerging countries are authoritarian in nature or have been installed or removed as a result of military coups, while governments in other emerging countries have periodically used force to suppress civil dissent. Disparities of wealth, the pace and success of democratization, and ethnic, religious and racial disaffection, among other factors, have also led to social unrest, violence and/or labor unrest in some emerging countries. Many emerging markets have experienced strained international relations due to border disputes, historical animosities or other defense concerns. These situations may cause uncertainty in the markets and may adversely affect the performance of these economies. Unanticipated political or social developments may result in sudden and significant investment losses. Investing in emerging countries involves greater risk of loss due to expropriation, nationalization, confiscation of assets and property or the imposition of restrictions on foreign investments and on repatriation of capital invested. As an example, in the past some Eastern European governments have expropriated substantial amounts of private property, and many claims of the property owners have never been fully settled. There is no assurance that similar expropriations will not occur in other emerging market countries, including China.

A Fund's investment in emerging countries may also be subject to withholding or other taxes, which may be significant and may reduce the return to the Fund from an investment in such countries.

Settlement and clearance procedures in emerging countries are frequently less developed and reliable than those in the United States and may involve a Fund's delivery of securities before receipt of payment for their sale. In addition, significant delays may occur in certain markets in registering the transfer of securities. Settlement, clearance or registration problems may make it more difficult for a Fund to value its portfolio securities and could cause the Fund to miss attractive investment opportunities, to have a portion of its assets uninvested or to incur losses due to the failure of a counterparty to pay for securities the Fund has delivered or the Fund's inability to complete its contractual obligations because of theft or other reasons. In addition, local agents and depositories are subject to local standards of care that may not be as rigorous as developed countries. Governments and other groups may also require local agents to hold securities in depositories that are not subject to independent verification. The less developed a country's securities market, the greater the risk to a Fund.

The creditworthiness of the local securities firms used by a Fund in emerging countries may not be as sound as the creditworthiness of firms used in more developed countries. As a result, the Fund may be subject to a greater risk of loss if a securities firm defaults in the performance of its responsibilities.

A Fund's use of foreign currency management techniques in emerging countries may be limited. Due to the limited market for these instruments in emerging countries, all or a significant portion of a Fund's currency exposure in emerging countries may not be covered by such instruments.

Rising interest rates, combined with widening credit spreads, could negatively impact the value of emerging market debt and increase funding costs for foreign issuers. In such a scenario, foreign issuers might not be able to service their debt obligations, the market for emerging market debt could suffer from reduced liquidity, and any investing Fund could lose money.

Certain issuers in emerging market countries may utilize share blocking schemes. Share blocking refers to a practice, in certain foreign markets, where voting rights related to an issuer's securities are predicated on these securities being blocked from trading at the custodian or sub-custodian level, for a period of time around a shareholder meeting. These restrictions have the effect of barring the purchase and sale of certain voting securities within a specified number of days before and, in certain instances, after

a shareholder meeting where a vote of shareholders will be taken. Share blocking may prevent a Fund from buying or selling securities for a period of time. During the time that shares are blocked trades in such securities will not settle, The blocking period can last up to several weeks. The process for having a blocking restriction lifted can be quite onerous with the particular requirements varying widely by country. In addition, in certain countries, the block cannot be removed. As a result of the ramifications of voting ballots in markets that allow share blocking, the Adviser, on behalf of a Fund, reserves the right to abstain from voting proxies in those markets.

Equity-Linked Instruments Risk

Equity-Linked Instruments Risk applies to the Global X Uranium ETF.

The Fund may invest in equity-linked instruments, including participatory notes. Such instruments are used to obtain exposure to an equity investment, including common stocks. The purchase of equity-linked instruments involves risks that are in addition to the risks normally associated with a direct investment in the underlying securities. The Fund is subject to the risk that the issuer of the instrument (i.e., the issuing bank or broker-dealer) is unable or refuses to perform under the terms of the instrument. Such instruments are also not traded on exchanges, are privately issued, and may be illiquid. There can be no assurance that the trading price or value of an equity-linked instrument will equal the value of the underlying equity security to which it is linked.

Equity Securities Risk

A Fund may invest in equity securities, which are subject to changes in value that may be attributable to market perception of a particular issuer, general stock market fluctuations that affect all issuers, or as a result of such factors as a company's business performance, investor perceptions, stock market trends and general economic conditions. Investments in equity securities may be more volatile than investments in other asset classes.

Exposure to Non-Lithium Markets Risk

Exposure to Non-Lithium Markets Risk only applies to the Global X Lithium & Battery Tech ETF.

Although the Fund invests a large percentage of its assets in the securities of companies that are active in the exploration and/or mining of lithium, these companies may derive a significant percentage of their profits from other business activities including, for example, the production of fertilizers and/or specialty and industrial chemicals. As a result, the performance of these markets and the profits of these companies from such activities may significantly impact the Fund's performance.

Exposure to Non-Uranium Markets Risk

Exposure to Non-Uranium Markets Risk only applies to the Global X Uranium ETF.

Although the Fund invests a large percentage of its assets in the securities of companies that are active in the exploration and/or mining of uranium, these companies may derive a significant percentage of their profits from other business activities including, for example, physical investments and technologies related to the uranium industry. As a result, the performance of these markets and the profits of these companies from such activities may significantly impact the Fund's performance.

Foreign Securities Risk

Each Fund's assets may be invested within the equity markets of countries outside of the U.S. These markets are subject to special risks associated with foreign investment, including, but not limited to: lower levels of liquidity and market efficiency; greater securities price volatility; exchange rate fluctuations and exchange controls; less availability of public information about issuers; limitations on foreign ownership of securities; imposition of withholding or other taxes; imposition of restrictions on the expatriation of the assets of a Fund; higher transaction and custody costs and delays in settlement procedures; difficulties in enforcing contractual obligations; lower levels of regulation of the securities market; and weaker accounting, disclosure and reporting requirements. Shareholder rights under the laws of some foreign countries may not be as favorable as U.S. laws. Thus, a shareholder may have more difficulty in asserting its rights or enforcing a judgment against a foreign company than a shareholder of a comparable U.S. company. Investment of more than 25% of a Fund's total assets in securities located in one country or region will subject the Fund to increased country or region risk with respect to that country or region.

Geographic Risk

Geographic risk is the risk that a Fund's assets may be concentrated in countries located in the same geographic region. This concentration will subject a Fund to risks associated with that particular region, such as a natural disaster.

Index-Related Risk

There is no guarantee that the Fund will achieve a high degree of correlation to the Underlying Index and therefore achieve its investment objective. Market disruptions and regulatory restrictions could have an adverse effect on the Fund's ability to adjust its exposure to the required levels in order to track the Underlying Index. Errors in index data, index computations and/or the construction of the Underlying Index in accordance with its methodology may occur from time to time and may not be identified and corrected by the Index Provider for a period of time or at all, which may have an adverse impact on the Fund and its shareholders.

International Closed Market Trading Risk

To the extent that the underlying securities held by the Fund trade on foreign exchanges that may be closed when the securities exchange on which the Fund's shares trade is open, there are likely to be deviations between the current price of such an underlying security and the last quoted price for the underlying security (i.e., the Fund's quote from the closed foreign market). These deviations could result in premiums or discounts to the Fund's NAV that may be greater than those experienced by other exchange-traded funds ("ETFs").

Investable Universe of Companies Risk

The investable universe of companies in which a Fund may invest may be limited. If a company no longer meets the Index Provider's criteria for inclusion in the Underlying Index, a Fund may need to reduce or eliminate its holdings in that company. The reduction or elimination of a Fund's holdings in the company may have an adverse impact on the liquidity of the Fund's underlying portfolio holdings and on Fund performance.

Issuer Risk

Issuer risk is the risk that any of the individual companies that a Fund invests in may perform badly, causing the value of its securities to decline. Poor performance may be caused by poor management decisions, competitive pressures, changes in technology, disruptions in supply, labor problems or shortages, corporate restructurings, fraudulent disclosures or other factors. Issuers may, in times of distress or on their own discretion, decide to reduce or eliminate dividends, which would also cause their stock prices to decline.

Large-Capitalization Companies Risk

Large-Capitalization Companies Risk applies to the Global X Silver Miners ETF, Global X Copper Miners ETF, Global X Lithium & Battery Tech ETF, and Global X Fertilizers/Potash ETF.

Large-capitalization companies may trail the returns of the overall stock market. Large-capitalization stocks tend to go through cycles of doing better - or worse - than the stock market in general. These periods have, in the past, lasted for as long as several years.

Leverage Risk

Under the 1940 Act, a Fund is permitted to borrow from a bank up to 33 1/3% of its net assets for short term or emergency purposes. Each Fund may borrow money at fiscal quarter end to maintain the required level of diversification to qualify as a RIC for purposes of the Code. As a result, a Fund may be exposed to the risks of leverage, which may be considered a speculative investment technique. Leverage magnifies the potential for gain and loss on amounts invested and therefore increase the risks associated with investing in a Fund. If the value of a Fund's assets increases, then leveraging would cause the Fund's NAV to increase more sharply than it would have had the Fund not leveraged. Conversely, if the value of a Fund's assets decreases, leveraging would cause the Fund's NAV to decline more sharply than it otherwise would have had the Fund not leveraged. The Fund may incur additional expenses in connection with borrowings.

Management Risk

Each Fund may not fully replicate its Underlying Index and may hold securities not included in its Underlying Index. Therefore, each Fund is subject to management risk. That is, the Adviser's investment strategy, the implementation of which is subject to a number of constraints, may cause the Fund to underperform the market or its relevant benchmark or adversely affect the ability of the Fund to achieve its investment objective. The ability of the Adviser to successfully implement each Fund's investment strategies will influence each Fund's performance significantly.

Market Risk

Market risk is the risk that the value of the securities in which a Fund invests may go up or down in response to the prospects of individual issuers and/or general economic conditions. Turbulence in the financial markets and reduced market liquidity may negatively affect issuers, which could have an adverse effect on a Fund. In addition, there is a risk that policy changes by the U.S. Government, Federal Reserve, or other government actors, which could include increasing interest rates, could cause increased volatility in financial markets and lead to higher levels of Fund redemptions, which could have a negative impact on a Fund. A Fund's NAV could decline over short periods due to short-term market movements and over longer periods during market downturns.

Market Trading Risks

Absence of Active Market

Although Shares of a Fund are or will be listed for trading on a U.S. exchange and may be listed on certain foreign exchanges, there can be no assurance that an active trading market for such Shares will develop or be maintained.

Risks of Secondary Listings

A Fund's Shares may be listed or traded on U.S. and non-U.S. exchanges other than the U.S. exchange where the Fund's primary listing is maintained. There can be no assurance that a Fund's Shares will continue to trade on any such exchange or in any market or that a Fund's Shares will continue to meet the requirements for listing or trading on any exchange or in any market. A Fund's Shares may be less actively traded in certain markets than others, and investors are subject to the execution and settlement risks and market standards of the market where they or their broker direct their trades for execution. Certain information available to investors who trade Shares on a U.S. exchange during regular U.S. market hours may not be available to investors who trade in other markets, which may result in secondary market prices in such markets being less efficient.

Secondary Market Trading Risk

Shares of a Fund may trade in the secondary market on days when the Fund does not accept orders to purchase or redeem Shares. On such days, Shares may trade in the secondary market with more significant premiums or discounts than might be experienced on days when the Fund accepts purchase and redemption orders.

Secondary market trading in Fund Shares may be halted by a stock exchange because of market conditions or other reasons. In addition, trading in Fund Shares on a stock exchange or in any market may be subject to trading halts caused by extraordinary market volatility pursuant to "circuit breaker" rules on the stock exchange or market. There can be no assurance that the requirements necessary to maintain the listing or trading of Fund Shares will continue to be met or will remain unchanged.

Shares of the Funds May Trade at Prices Other Than NAV

Shares of a Fund may trade at, above or below NAV. The per share NAV of each Fund will fluctuate with changes in the market value of such Fund's holdings. The trading prices of Shares will fluctuate in accordance with changes in its NAV as well as market supply and demand. The trading prices of a Fund's Shares may deviate significantly from NAV during periods of market volatility. Any of these factors may lead to the Fund's Shares trading at a premium or discount to NAV. While the creation/redemption feature is designed to make it likely that Shares normally will trade close to the Fund's NAV, exchange prices are not expected to correlate exactly with a Fund's NAV due to timing reasons as well as market supply and demand factors. In addition, disruptions to creations and redemptions or the existence of extreme market volatility may result in trading prices that differ significantly from NAV. If a shareholder purchases at a time when the market price is at a premium to the NAV or sells at a time when the market price is at a discount to the NAV, the shareholder may sustain losses.

Since foreign exchanges may be open on days when a Fund does not price Shares, the value of the securities in the Fund's portfolio may change on days when shareholders will not be able to purchase or sell Shares.

Costs of Buying or Selling Fund Shares

Buying or selling Fund Shares involves two types of costs that apply to all securities transactions. When buying or selling Shares of a Fund through a broker, you will likely incur a brokerage commission or other charges imposed by brokers as determined by that broker. In addition, you may incur the cost of the "spread" - that is, the difference between what professional investors are willing to pay for Fund Shares (the "bid" price) and the market price at which they are willing to sell Fund Shares (the "ask" price). Because of the costs inherent in buying or selling Fund Shares, frequent trading may detract significantly from investment results and an investment in Fund Shares may not be advisable for investors who anticipate regularly making small investments.

Micro-Capitalization Companies Risk

Micro-Capitalization Companies Risk applies to the Global X Gold Explorers ETF, Global X Uranium ETF, and Global X Lithium & Battery Tech ETF.

A Fund may invest in micro-capitalization companies. These companies are subject to substantially greater risks of loss and price fluctuations because their earnings and revenues tend to be less predictable (and some companies may be experiencing significant losses), and their share prices tend to be more volatile and their markets less liquid than companies with larger market capitalizations. Micro-capitalization companies may be newly formed or in the early stages of development, with limited product lines, markets or financial resources and may lack management depth. In addition, there may be less public information available about these companies. The shares of micro-capitalization companies tend to trade less frequently than those of larger, more established companies, which can adversely affect the pricing of these securities and the future ability to sell these securities. Also, it may take a long time before a Fund realizes a gain, if any, on an investment in a micro-capitalization company.

Mid-Capitalization Companies Risk

Mid-Capitalization Companies Risk applies to the Global X Silver Miners ETF, Global X Copper Miners ETF, Global X Uranium ETF, Global X Lithium & Battery Tech ETF, and Global X Fertilizers/Potash ETF.

Mid-capitalization companies may have greater price volatility, lower trading volume and less liquidity than large-capitalization companies. In addition, mid-capitalization companies may have have smaller revenues, narrower product lines, less management depth and experience, smaller shares of their product or service markets, fewer financial resources and less competitive strength than large-capitalization companies.

Non-Diversification Risk

Each Fund is classified as a "non-diversified" investment company under the 1940 Act. This means that each Fund may invest most of its assets in securities issued by or representing a small number of companies. As a result, each Fund may be more susceptible to the risks associated with these particular companies, or to a single economic, political or regulatory occurrence affecting these companies.

Passive Investment Risk

Each Fund is not actively managed and may be affected by a general decline in market segments relating to the respective Underlying Index. Each Fund invests in securities included in, or representative of, the Underlying Index regardless of their investment merits. The Adviser does not attempt to take defensive positions in declining markets beyond the mechanics built into the Underlying Index. Unlike many investment companies, a Fund does not utilize an investing strategy that seeks returns in excess of its Underlying Index. Therefore, a Fund would not necessarily buy or sell a security unless that security is added or removed, respectively, from the Underlying Index, even if that security generally is underperforming. Maintaining investments in securities regardless of market conditions or the performance of individual securities could cause the Fund's return to be lower than if the Fund employed an active strategy.

Premium/Discount Risk

Disruptions to creations and redemptions, the existence of extreme market volatility or potential lack of an active trading market for Shares may result in Shares trading at a significant premium or discount to NAV. If a shareholder purchases Shares at a time when the market price is at a premium to the NAV or sells Shares at a time when the market price is at a discount to the NAV, the shareholder may sustain losses.

Qualification as a Regulated Investment Company Risk

Each Fund must meet a number of diversification requirements to qualify as a RIC under Section 851 of the Code and, if qualified, to continue to qualify. If a Fund experiences difficulty in meeting those requirements for any fiscal quarter, it might enter into borrowings in order to increase the portion of the Fund's total assets represented by cash, cash items, and U.S. government securities shortly thereafter and, as of the close of the following fiscal quarter, to attempt to meet the requirements. However, a Fund may incur additional expenses in connection with any such borrowings, and increased investments by the Fund in cash, cash items, and U.S. government securities (whether the Funds make such investments from borrowings) are likely to reduce the Fund's return to investors.

Risk of Investing in Canada

Risk of Investing in Canada Applies to the Global X Silver Miners ETF, Global X Gold Explorers ETF, Global X Copper Miners ETF, and Global X Uranium ETF.

The United States is Canada's largest trading and investment partner, and the Canadian economy is significantly affected by developments in the U.S. economy. Since the implementation of NAFTA in 1994 among Canada, the United States and Mexico, total two-way merchandise trade between the United States and Canada has more than doubled. To further this relationship, the three NAFTA countries entered into the Security and Prosperity Partnership of North America in March 2005, which has further affected Canada's dependency on the U.S. economy. Any downturn in U.S. or Mexican economic activity is likely to have an adverse impact on the Canadian economy. The Canadian economy is also dependent upon external trade with other key trading partners, including China and the EU. In addition, Canada is a large supplier of natural resources (e.g., oil, natural gas and agricultural products). As a result, the Canadian economy is sensitive to fluctuations in certain commodity prices.

Risks Related to Investing in the Energy Sector

Risks Related to Investing in the Energy Sector applies to the Global X Uranium ETF.

Securities of companies in the energy sector are subject to swift energy price and supply fluctuations caused by events relating to international politics, energy conservation, the success of exploration projects, and tax and other governmental regulatory policies. Weak demand for the companies' products or services or for energy products and services in general, as well as negative developments in these other areas, would adversely impact the Funds' performance. Companies in the oil and gas sector (including alternative energy suppliers) may be adversely affected by natural disasters or other catastrophes, and may be at risk for environmental damage claims. These companies may also be adversely affected by changes in exchange rates, interest rates, economic conditions or world events in the regions that the companies operate (i.e., expropriation, nationalization, confiscation of assets and coups, social unrest, violence or labor unrest). Most or all of the Funds' investments are in companies located in emerging market countries, which may heighten these risks. Companies engaged in the distribution of energy, including electricity and gas, may be adversely affected by governmental limitation on rates charged to customers. Deregulation and greater competition may adversely affect the profitability of these companies and lead to diversification outside of their original geographic regions and their traditional lines of business, potentially increasing risk and making the price of their equity securities more volatile.

Risks Related to Investing in the Exploration Industry

Companies that are only in the exploration stage are typically unable to adopt specific strategies for controlling the impact of the price of commodities. If a natural disaster or other event with a significant economic impact occurs in a region where the companies in which a Fund invests operate, such disaster or event could negatively affect the profitability of such companies and, in turn, the Fund's investment in them. A Fund may invest in early stage mining companies that are in the exploration stage only or that hold properties that might not ultimately produce physical commodities. The exploration and development of mineral deposits involve significant financial risks over a significant period of time, which even a combination of careful evaluation, experience and knowledge may not eliminate. Few properties which are explored are ultimately developed into producing mines. Major expenditures may be required to establish reserves by drilling and to construct mining and processing facilities at a site. In addition, many early stage miners operate at a loss and are dependent on securing equity and/or debt financing, which might be more difficult to secure for an early stage mining company than for a more.

Risks Related to Investing in the Lithium-Ion Battery Industry

Risks Related to Investing in the Lithium-Ion Battery Industry applies to the Global X Lithium & Battery Tech ETF.

Securities in the Fund's portfolio involved in the manufacturing of lithium-ion batteries are subject to the effects of price fluctuations of traditional and alternative sources of energy, supply and demand of alternative energy sources, energy conservation, the success of exploration projects and tax and other government regulations and policies. The lithium-ion battery industry can be significantly affected by obsolescence of existing technology, short product lifecycles, falling prices and profits, competition from new market entrants and general economic conditions. Companies in this industry could be adversely affected by commodity price volatility, imposition of import controls, increased competition, depletion of resources, technological developments and labor relations. If government subsidies and economic incentives for alternative energy are reduced or eliminated, the demand for lithium-ion batteries may decline and cause corresponding declines in the revenues and profits of lithium-ion battery companies. If lithium-ion technology is not suitable for widespread adoption, or sufficient demand for lithium-ion products does not develop or takes long periods of time to develop, the revenues of lithium-ion battery companies may decline.

Risks Related to Investing in the Materials Sector

Risks Related to Investing in the Materials Sector to the Global X Silver Miners ETF, Global X Gold Explorers ETF, Global X Copper Miners ETF, Global X Lithium & Battery Tech ETF, and Global X Fertilizers/Potash ETF.

Issuers in the materials sector could be adversely affected by commodity price volatility, exchange rates, import controls and worldwide competition. At times, worldwide production of industrial materials has exceeded demand as a result of over-building or economic downturns, leading to poor investment returns or losses. Issuers in the materials sector are at risk for environmental damage and product liability claims and may be adversely affected by depletion of resources, technical progress, labor relations and governmental regulations.

Risks Related to Investing in the Mining Industry

Because each Fund invests in stocks and depositary receipts of U.S. and foreign companies that are involved in the mining industry, it is subject to certain risks associated with such companies. Competitive pressures may have a significant effect on the financial condition of companies in the mining industry. Also, mining companies are highly dependent on the price of the commodity they produce. These prices may fluctuate substantially over short periods of time, therefore the Fund's Share price may be more volatile than other types of investments. In particular, a drop in the price of a given commodity could adversely affect the profitability of mining companies and their ability to secure financing.

Risks Related to Investing in the Uranium Mining Industry

Risks Related to Investing in the Uranium Mining Industry applies to the Global X Uranium ETF.

The companies represented in the Fund's portfolio are actively involved in the uranium mining industry. The primary demand for uranium is from the nuclear energy industry, which uses uranium as fuel for nuclear power plants. A decrease in the demand for nuclear power would have an adverse effect on the performance of the Fund. Demand for nuclear energy may face considerable risk as a result of, among other risks, incidents and accidents, breaches of security, ill-intentioned acts or terrorism, air crashes, natural disasters (such as floods or earthquakes), equipment malfunctions or mishandling in storage, handling, transportation, treatment or conditioning of substances and nuclear materials. Such events could have serious consequences, especially in case of radioactive contamination and irradiation of the environment, for the general population, as well as a material, negative impact on the Fund's portfolio companies and thus the Fund's financial situation.

In addition, the nuclear energy industry is subject to competitive risk associated with the prices of other energy sources, such as natural gas and oil. Consumers of nuclear energy may have the ability to switch between the nuclear energy and other energy sources, thereby reducing demand for uranium.

Nuclear activity is also subject to particularly detailed and restrictive regulations, with a scheme for the monitoring and periodic re-examination of operating authorization, which primarily takes into account nuclear safety, environmental and public health protection, and also national safety considerations. These regulations may be subject to significant tightening by national and international authorities. This could result in increased operating costs that could make nuclear power less competitive and thereby reduce demand for uranium.

Furthermore, uranium prices are subject to fluctuation. The price of uranium has been and will continue to be affected by numerous factors beyond the Fund's control. With respect to uranium, such factors include the demand for nuclear power, political and economic conditions in uranium producing and consuming countries, uranium supply from secondary sources and uranium production levels and costs of production. In addition, the prices of crude oil, natural gas and electricity produced from traditional hydro power and possibly other undiscovered energy sources could potentially have a negative impact on the demand for uranium.

Securities Lending Risk

A Fund may engage in lending its portfolio securities. Each Fund may lend its portfolio securities to the extent noted under Fund Summaries-Principal Investment Strategies. In connection with such loans, each Fund receives liquid collateral equal to at least 102% of the value of domestic equity securities and ADRs and 105% of the value of the foreign equity securities (other than ADRs) being lent. This collateral is marked-to-market on a daily basis. Although a Fund will receive collateral in connection with all loans of its securities holdings, a Fund would be exposed to a risk of loss should a borrower default on its obligation to return the borrowed securities (e.g., the loaned securities may have appreciated beyond the value of the collateral held by a Fund). In addition, a Fund will bear the risk of loss of any cash collateral that it invests. Also, as securities on loan may not be voted by the Fund, there is a risk that the Fund may not be able to recall the securities in sufficient time to vote on material proxy matters.

Small-Capitalization Companies Risk

A Fund may invest a significant percentage of its assets in small-capitalization companies. If it does so, it may be subject to certain risks associated with small-capitalization companies. These companies often have greater price volatility, lower trading volume and less liquidity than larger, more established companies. In addition, these companies are often subject to less analyst coverage and may be in early and less predictable periods of their corporate existences. These companies tend to have smaller revenues, narrower product lines, less management depth and experience, smaller shares of their product or service markets, fewer financial resources and less competitive strength than larger companies.

Tax Status Risk

Each Fund intends to pay dividends each taxable year to enable it to continue to satisfy the distribution requirements necessary to qualify for treatment as a RIC. Under the Code, each Fund may not earn more than 10% of its annual gross income from gains resulting from selling precious metals and other commodities. This could make it more difficult for each Fund to qualify as a RIC. If a portfolio were to distribute to its shareholders less than the minimum amount required for any year, each Fund would become subject to federal income tax for that year on all of its taxable income and recognized gains, even those distributed to its shareholders. In lieu of potential disqualification as a RIC, the Fund is permitted to pay a tax for certain failures to satisfy this income requirement, which, in general, are limited to those due to reasonable cause and not willful neglect.

Tax Treaty Reclaims Uncertainty

A Fund may accrue for certain tax reclaims eligible under current bilateral double taxation treaties between the United States government and foreign governments. It is possible that the Fund ultimately may not be able to recover some or all of the outstanding tax reclaims, which may adversely affect the valuation of the Fund.

Tracking Error Risk

Tracking error is the divergence of the Fund's performance from that of the Underlying Index. Tracking error may occur because of differences between the securities and other instruments held in the Fund's portfolio and those included in the Underlying Index, pricing differences (including differences between a security's price at the local market close and the Fund's valuation of a security at the time of calculation of the Fund's NAV), differences in transaction costs, the Fund's holding of uninvested cash, differences in timing of the accrual of or the valuation of dividends or interest, tax gains or losses, changes to the Underlying Index or the costs to the Fund of complying with various new or existing regulatory requirements. This risk may be heightened during times of increased market volatility or other unsual market conditions. Tracking error also may result because the Fund incurs fees and expenses, while the Underlying Index does not. Index ETFs that are track indices with significant weight in emerging markets issuers may experience higher tracking error other than other index ETFs that do not track such indices.

Trading Halt Risk

An exchange or market may close or issue trading halts on specific securities, or the ability to buy or sell certain securities or financial instruments may be restricted, which may result in a Fund being unable to buy or sell certain securities or financial

instruments. In such circumstances, a Fund may be unable to rebalance its portfolio, may be unable to accurately price its investments and/or may incur substantial trading losses.

Valuation Risk

The sales price a Fund could receive for a security may differ from the Fund's valuation of the security and may differ from the value used by the Underlying Index, particularly for securities that trade in low value or volatile markets or that are valued using a fair value methodology. Because non-U.S. exchanges may be open on days when a Fund does not price its Shares, the value of the securities in the Fund's portfolio may change on days when shareholders will not be able to purchase or sell the Fund's Shares.

PORTFOLIO HOLDINGS INFORMATION

A description of the Trust's policies and procedures with respect to the disclosure of the Funds' portfolio securities is available in the Funds' combined Statement of Additional Information ("SAI"). The top holdings of each Fund and Fund Fact sheets providing information regarding each Fund's top holdings can be found at <u>www.globalxfunds.com</u> and may be requested by calling 1-888-GX-Fund-1 (1-888-493-8631).

FUND MANAGEMENT

Investment Adviser

Global X Management Company LLC (the "Adviser") serves as the investment adviser and the administrator for the Funds. Subject to the supervision of the Board of Trustees, the Adviser is responsible for managing the investment activities of the Funds and the Funds' business affairs and other administrative matters. The Adviser has been a registered investment adviser since 2008. The Adviser is a Delaware limited liability company with its principal offices located at 600 Lexington Avenue, 20th Floor, New York, New York 10022. As of February 17, 2017, the Adviser provided investment advisory services for assets of approximately \$4.5 billion.

Pursuant to a Supervision and Administration Agreement and subject to the general supervision of the Board of Trustees, the Adviser provides or causes to be furnished, all supervisory, administrative and other services reasonably necessary for the operation of the Funds and also bears the costs of various third-party services required by the Funds, including audit, certain custody, portfolio accounting, legal, transfer agency and printing costs. The Supervision and Administration Agreement also requires the Adviser to provide investment advisory services to the Funds pursuant to an Investment Advisory Agreement.

Each Fund pays the Adviser a fee ("Management Fee") in return for providing investment advisory, supervisory and administrative services under an all-in fee structure. For the fiscal year ended October 31, 2016, the Funds paid a monthly Management Fee to the Adviser at the following annual rates (stated as a percentage of the average daily net assets of each Fund taken separately):

| Fund | Management Fee |
|-------------------------------------|-----------------------|
| Global X Silver Miners ETF | 0.65% |
| Global X Gold Explorers ETF | 0.65% |
| Global X Copper Miners ETF | 0.65% |
| Global X Uranium ETF | 0.69% |
| Global X Lithium & Battery Tech ETF | 0.75% |
| Global X Fertilizers/Potash ETF | 0.69% |

In addition, each Fund bears other fees and expenses that are not covered by the Supervision and Administration Agreement, which may vary and will affect the total expense ratio of a Fund, such as taxes, brokerage fees, commissions and other transaction expenses, interest and extraordinary expenses (such as litigation and indemnification expenses). The Adviser may earn a profit on the Management Fee paid by the Funds. Also, the Adviser, and not shareholders of the Funds, would benefit from any price decreases in third-party services, including decreases resulting from an increase in net assets.

Approval of Advisory Agreement

A discussion regarding the basis for the Board of Trustees' approval of the Supervision and Administration Agreement and the related Investment Advisory Agreement for each Fund is available in the Funds' Semi-Annual Report to shareholders for the fiscal half-year ended April 30th.

Portfolio Management

The Portfolio Managers who are currently responsible for the day-to-day management of the Funds' portfolios are Luis Berruga, Chang Kim, James Ong, and Hailey Harris.

Luis Berruga: Luis Berruga has been Chief Operating Officer and Chief Financial Officer of the Adviser since February 2014 and September 2015, respectively. Previously, Mr. Berruga was an investment banker at Jefferies in the financial services group from 2012 through 2014 and a Regional Product Specialist in Morgan Stanley's Private Wealth Management Group from 2005 through 2012. Mr. Berruga received his MBA from the Kellogg School of Management at Northwestern University.

<u>Chang Kim</u>: Chang Kim, CFA, joined the Adviser in September, 2009. He currently holds the position of Vice President with the Adviser. Mr. Kim received his Bachelor of Arts from Yale University in 2009.

James Ong: James Ong joined the Adviser in July 2014 and was promoted to Associate Vice President in February 2017. Previously, Mr. Ong served for two years as an investment banker in the Media & Telecom group at Jefferies. Mr. Ong received his Bachelor in Economics from Harvard University in 2012.

<u>Hailey Harris:</u> Hailey Harris joined the Adviser in April 2015 as a Portfolio Management Associate. Previously, Ms. Harris was a Senior Analyst, Portfolio Management at ProShare Advisors, LLC from 2011 through 2015 and a Client Operations Associate at Cambridge Associates, LLC from 2010 through 2011. Ms. Harris received her Bachelor of Science from the University of Maryland in 2009.

The SAI provides additional information about the Portfolio Managers' compensation structure, other accounts managed by the Portfolio Managers, and the Portfolio Managers' ownership of securities of the Funds.

DISTRIBUTOR

SEI Investments Distribution Co. ("Distributor") distributes Creation Units for the Funds on an agency basis. The Distributor does not maintain a secondary market in Shares. The Distributor has no role in determining the policies of the Funds or the securities that are purchased or sold by each Fund. The Distributor's principal address is One Freedom Valley Drive, Oaks, PA 19456. The Distributor is not affiliated with the Adviser.

BUYING AND SELLING FUND SHARES

Shares of the Funds trade on the Exchange and in the secondary market during the trading day. Shares can be bought and sold throughout the trading day like other Shares of publicly-traded securities. There is no minimum investment for purchases made on the Exchange. When buying or selling Shares through a broker, you will incur customary brokerage commissions and charges. In addition, you will also incur the cost of the "spread," which is the difference between what professional investors are willing to pay for Shares (the "bid" price) and the price at which they are willing to sell Shares (the "ask" price). The commission is frequently a fixed amount and may be a significant proportional cost for investors seeking to buy or sell small amounts of Shares. The spread with respect to Shares varies over time based on a Fund's trading volume and market liquidity, and is generally lower if the Fund has a lot of trading volume and market liquidity and higher if the Fund has little trading volume and market liquidity. Because of the costs of buying and selling Shares, frequent trading may reduce investment return.

Shares of a Fund may be acquired or redeemed directly from the Fund only in Creation Units or multiples thereof, as discussed in the "Creations and Redemptions" section in the SAI. Once created, Shares generally trade in the secondary market in amounts less than a Creation Unit. Shares of the Funds trade under the trading symbols listed for each Fund in the Fund Summaries section of the Prospectus.

The Funds are listed on the Exchange, which is open for trading Monday through Friday and is closed on weekends and the following holidays, as observed: New Year's Day, Martin Luther King, Jr. Day, Presidents' Day, Good Friday, Memorial Day, Independence Day, Labor Day, Thanksgiving Day and Christmas Day.

Book Entry

Shares of the Funds are held in book-entry form, which means that no stock certificates are issued. The Depository Trust Company ("DTC") or its nominee is the record owner of all outstanding Shares and is recognized as the owner of all Shares for all purposes.

Investors owning Shares are beneficial owners as shown on the records of DTC or its participants. DTC serves as the securities depository for all Shares. Participants include DTC, securities brokers and dealers, banks, trust companies, clearing corporations and other institutions that directly or indirectly maintain a custodial relationship with DTC. As a beneficial owner of Shares, you are not entitled to receive physical delivery of stock certificates or to have Shares registered in your name, and you are not considered a registered owner of Shares. Therefore, to exercise any rights as an owner of Shares, you must rely upon the procedures of DTC and its participants. These procedures are the same as those that apply to any securities that you hold in book entry or "street name" form.

FREQUENT TRADING

Unlike frequent trading of shares of a traditional open-end mutual fund (i.e., not exchange-traded shares), frequent trading of Shares on the secondary market does not disrupt portfolio management, increase a Fund's trading costs, lead to realization of capital gains, or otherwise harm Fund shareholders because these trades do not involve a Fund directly. A few institutional investors are authorized to purchase and redeem each Fund's Shares directly with the Fund. When these trades are effected in-kind (i.e., for securities, and not for cash), they do not cause any of the harmful effects (noted above) that may result from frequent cash trades. Moreover, each Fund imposes transaction fees on in-kind purchases and redeemptions of the Fund intended to cover the custodial and other costs incurred by the Fund in effecting in-kind trades. These fees increase if an investor substitutes cash in part or in whole for securities, reflecting the fact that the Fund's trading costs incurred by a Fund. For these reasons, the Board of Trustees has determined that it is not necessary to adopt policies and procedures to detect and deter frequent trading and market-timing in Shares of the Funds.

DISTRIBUTION AND SERVICE PLAN

The Board of Trustees of the Trust has adopted a Distribution and Services Plan ("Plan") pursuant to Rule 12b-1 under the 1940 Act. Under the Plan, each Fund is authorized to pay distribution fees in connection with the sale and distribution of its Shares and pay service fees in connection with the provision of ongoing services to shareholders of each class and the maintenance of shareholder accounts in an amount up to 0.25% of its average daily net assets each year.

No Rule 12b-1 fees are currently paid by a Fund, and there are no current plans to impose these fees. However, in the event Rule 12b-1 fees are charged in the future, because these fees are paid out of each Fund's assets on an ongoing basis, these fees will increase the cost of your investment in a Fund. By purchasing Shares subject to distribution fees and service fees, you may pay more over time than you would by purchasing Shares with other types of sales charge arrangements. Long-term shareholders may pay more than the economic equivalent of the maximum front-end sales charge permitted by the rules of FINRA. The net income attributable to Shares will be reduced by the amount of distribution fees and service fees and other expenses of a Fund.

DIVIDENDS AND DISTRIBUTIONS

Dividends from net investment income, including any net foreign currency gains, generally are declared and paid at least annually and any net realized capital gains are distributed at least annually. In order to improve tracking error or comply with the distribution requirements of the Code, dividends may be declared and paid more frequently than annually for a Fund.

Dividends and other distributions on Shares are distributed on a pro rata basis to beneficial owners of such Shares. Dividend payments are made through DTC participants to beneficial owners then of record with proceeds received from a Fund. Dividends and security gain distributions are distributed in U.S. dollars and cannot be automatically reinvested in additional Shares.

No dividend reinvestment service is provided by the Trust. Broker-dealers may make available the DTC book-entry Dividend Reinvestment Service for use by beneficial owners of a Fund for reinvestment of their dividend distributions. Beneficial owners should contact their broker to determine the availability and costs of the service and the details of participation therein. Brokers may require beneficial owners to adhere to specific procedures and timetables. If this service is available and used, dividend distributions of both income and realized gains will be automatically reinvested in additional whole Shares purchased in the secondary market.

TAXES

The following is a summary of certain tax considerations that may be relevant to an investor in a Fund. Except where otherwise indicated, the discussion relates to investors who are individual United States citizens or residents and is based on current tax law. You should consult your tax advisor for further information regarding federal, state, local and/or foreign tax consequences relevant to your specific situation.

Distributions. Each Fund receives income and gains on its investments. The income, less expenses incurred in the operation of a Fund, constitutes the Fund's net investment income from which dividends may be paid to you. Each Fund intends to qualify as a RIC under the Code for federal tax purposes and to distribute to shareholders substantially all of its net investment income and net capital gain each year. Except as otherwise noted below, you will generally be subject to federal income tax on a Fund's distributions to you. For federal income tax purposes, Fund distributions attributable to short-term capital gains and net investment income are taxable to you as ordinary income. Distributions attributable to net capital gains (the excess of net long-term capital gains over net short-term capital losses) of a Fund generally are taxable to you as long-term capital gains. This is true no matter how long you own your Shares or whether you take distributions in cash of additional Shares. The maximum long-term capital gain rate applicable to individuals is 20%.

Distributions of "qualifying dividends" will also generally be taxable to you at long-term capital gain rates as long as certain requirements are met. In general, if 95% or more of the gross income of a Fund (other than net capital gain) consists of dividends received from domestic corporations or "qualified" foreign corporations ("qualifying dividends"), then all distributions paid by a Fund to individual shareholders will be treated as qualifying dividends. But if less than 95% of the gross income of a Fund (other than net capital gain) consists of qualifying dividends, then distributions by such Fund paid to individual shareholders will be qualifying dividends, then distributions by such Fund paid to individual shareholders will be qualifying dividends only to the extent they are derived from qualifying dividends earned by such Fund. For the lower rates to apply, you must have owned your Shares for at least 61 days during the 121-day period beginning on the date that is 60 days before such Fund's ex-dividend date (and such Fund will need to have met a similar holding period requirement with respect to the Shares of the corporation paying the qualifying dividend). The amount of a Fund's distributions that qualify for this favorable treatment may be reduced as a result of such Fund's securities lending activities (if any), a high portfolio turnover rate or investments in debt securities or "non-qualified" foreign corporations. In addition, whether distributions received from foreign corporations are qualifying dividends will depend on several factors including the country of residence of the corporation making the distribution. Accordingly, distributions from many of the Funds' holdings may not be qualifying dividends.

A portion of distributions paid by a Fund to shareholders that are corporations may also qualify for the dividends-received deduction for corporations, subject to certain holding period requirements and debt financing limitations. The amount of the dividends qualifying for this deduction may, however, be reduced as a result of such Fund's securities lending activities, by a high portfolio turnover rate or by investments in debt securities or foreign corporations. All dividends (including the deducted portion) must be included in a corporation's alternative minimum taxable income calculations.

Distributions from a Fund will generally be taxable to you in the year in which they are paid, with one exception. Dividends and distributions declared by a Fund in October, November or December and paid in January of the following year are taxed as though they were paid on December 31.

You should note that if you buy Shares of a Fund shortly before it makes a distribution, the distribution will be fully taxable to you even though, as an economic matter, it simply represents a return of a portion of your investment. This adverse tax result is known as "buying into a dividend."

You will be informed of the amount of your ordinary income dividends, qualifying dividend income, and capital gain distributions at the time they are paid, and you will be advised of the tax status for federal income tax purposes shortly after the close of each calendar year. If you have not held Shares for a full year, a Fund may designate and distribute to you, as ordinary income or capital gain, a percentage of income that is not equal to the actual amount of such income earned during the period of your investment in such Fund.

A Fund's investments in partnerships, including in partnerships defined as Qualified Publicly Traded Partnerships for tax purposes, may result in such Fund being subject to state, local or foreign income, franchise or withholding tax liabilities.

Excise Tax Distribution Requirements. Under the Code, a nondeductible excise tax of 4% is imposed on the excess of a RIC's "required distribution" for the calendar year ending within the RIC's taxable year over the "distributed amount" for such calendar year. The term "required distribution" means the sum of (a) 98% of ordinary income (generally net investment income) for the calendar year, (b) 98.2% of capital gain (both long-term and short-term) for the one-year period ending on October 31 (or December 31, if a Fund so elects), and (c) the sum of any untaxed, undistributed net investment income and net capital gains of the RIC for prior periods. The term "distributed amount" generally means the sum of (a) amounts actually distributed by a Fund from its current year's ordinary income and capital gain net income and (b) any amount on which a Fund pays income tax for the taxable year ending in the calendar year. Although each Fund intends to distribute its net investment income and net capital gains so as to avoid excise tax liability, a Fund may determine that it is in the interest of shareholders to distribute a lesser amount. The Funds intend to declare and pay these amounts in December (or in January, which must be treated by you as received in December) to avoid these excise taxes, but can give no assurances that their distributions will be sufficient to eliminate all such taxes.

Foreign Currencies. Under the Code, gains or losses attributable to fluctuations in exchange rates which occur between the time a Fund accrues interest or other receivables or accrues expenses or other liabilities denominated in a foreign currency, and the time such Fund actually collects such receivables or pays such liabilities, are treated as ordinary income or ordinary loss. Similarly, gains or losses from the disposition of foreign currencies, from the disposition of debt securities denominated in a foreign currency, or from the disposition of a forward foreign currency contract which are attributable to fluctuations in the value of the foreign currency between the date of acquisition of the asset and the date of disposition also are treated as ordinary income or loss. These gains or losses, referred to under the Code as "section 988" gains or losses, increase or decrease the amount of a Fund's investment company taxable income available to be distributed to its shareholders as ordinary income, rather than increasing or decreasing the amount of such Fund's net capital gain.

Foreign Taxes. Each Fund will be subject to foreign withholding taxes with respect to certain dividends or interest received from sources in foreign countries. If at the close of the taxable year more than 50% in value of a Fund's assets consists of stock in foreign corporations, such Fund will be eligible to make an election to treat a proportionate amount of those taxes as constituting a distribution to each shareholder, which would allow you either (subject to certain limitations) (1) to credit that proportionate amount of taxes against your U.S. Federal income tax liability as a foreign tax credit or (2) to take that amount as an itemized deduction. If a Fund is not eligible or chooses not to make this election, it will be entitled to deduct such taxes in computing the amounts it is required to distribute.

Sales and Exchanges. The sale of Shares is a taxable event on which a gain or loss is recognized. The amount of gain or loss is based on the difference between your tax basis in Shares and the amount you receive for them upon disposition. Generally, you will recognize long-term capital gain or loss if you have held your Shares for over one year at the time you sell or exchange them. Gains and losses on Shares held for one year or less will generally constitute short-term capital gains, except that a loss on Shares held six months or less will be re-characterized as a long-term capital loss to the extent of any long-term capital gain distributions that you have received on the Shares. A loss realized on a sale or exchange of Shares may be disallowed under the so-called "wash sale" rules to the extent the Shares disposed of are replaced with other Shares of that same Fund within a period of 61 days beginning 30 days before and ending 30 days after the Shares are disposed of, such as pursuant to a dividend reinvestment in Shares of a Fund. If disallowed, the loss will be reflected in an adjustment to the basis of the Shares acquired.

Taxes on Purchase and Redemption of Creation Units. An Authorized Participant that exchanges equity securities for Creation Units generally will recognize a gain or a loss. The gain or loss will be equal to the difference between the market value of the Creation Units at the time of purchase and the exchanger's aggregate basis in the securities surrendered and the cash component paid. A person who exchanges Creation Units for equity securities generally will recognize a gain or loss equal to the difference between the exchanger's basis in the Creation Units and the aggregate market value of the securities received and the cash redemption amount. The Internal Revenue Service ("IRS"), however, may assert that a loss realized upon an exchange of securities for Creation Units cannot be deducted currently under the rules governing "wash sales," or on the basis that there has been no significant change in economic position. Persons exchanging securities should consult their own tax advisor with respect to whether the wash sale rules apply and when a loss might be deductible.

IRAs and Other Tax-Qualified Plans. The one major exception to the preceding tax principles is that distributions on, and sales, exchanges and redemptions of, Shares held in an IRA or other tax-qualified plan are not currently taxable but may be taxable when funds are withdrawn from the tax qualified plan, unless the Shares were purchased with borrowed funds.

Medicare Tax. An additional 3.8% Medicare tax is imposed on certain net investment income (including ordinary dividends and capital gain distributions received from a Fund and net gains from redemptions or other taxable dispositions of Fund Shares) of U.S. individuals, estates and trusts to the extent that such person's "modified adjusted gross income" (in the case of an individual) or "adjusted gross income" (in the case of an estate or trust) exceeds a threshold amount. This Medicare tax, if applicable, is reported by you on, and paid with, your federal income tax return.

Backup Withholding. Each Fund will be required in certain cases to withhold and remit to the U.S. Treasury the applicable backup withholding rate of the dividends and gross sales proceeds paid to any shareholder (i) who has either provided an incorrect tax identification number or no number at all, (ii) who is subject to backup withholding by the IRS, or (iii) who has failed to certify to a Fund, when required to do so, that he or she is not subject to backup withholding or is an "exempt recipient."

Cost Basis Reporting. Federal law requires that mutual fund complexes or intermediaries report their shareholders' cost basis, gain/loss, and holding period to the IRS on the Funds' shareholders' Consolidated Form 1099s when "covered" securities are sold. Covered securities are any RIC and/or dividend reinvestment plan shares acquired on or after January 1, 2012.

For those securities defined as "covered" under current IRS cost basis tax reporting regulations, the Funds or intermediaries are responsible for maintaining accurate cost basis and tax lot information for tax reporting purposes. The Funds are not responsible

for the reliability or accuracy of the information for those securities that are not "covered." The Funds and their service providers do not provide tax advice. You should consult independent sources, which may include a tax professional, with respect to any decisions you may make with respect to choosing a tax lot identification method.

State and Local Taxes. You may also be subject to state and local taxes on income and gain attributable to your ownership of Shares. You should consult your tax advisor regarding the tax status of distributions in your state and locality.

U.S. Tax Treatment of Foreign Shareholders. A non-U.S. shareholder generally will not be subject to U.S. withholding tax on gain from the redemption of Shares or on capital gain dividends (i.e., dividends attributable to long-term capital gains of a Fund) unless, in the case of a shareholder who is a non-resident alien individual, the shareholder is present in the United States for 183 days or more during the taxable year and certain other conditions are met. Non-U.S. shareholders generally will be subject to U.S. withholding tax at a rate of 30% (or a lower treaty rate, if applicable) on distributions by a Fund of net investment income, other ordinary income, and the excess, if any, of net short-term capital gain over net long-term capital loss for the year, unless the distributions are effectively connected with a U.S. trade or business of the shareholder. Exemptions from U.S. withholding tax are provided for certain capital gain dividends paid by a Fund from net long-term capital gain, if any, interest-related dividends paid by the Fund from its qualified net interest income from U.S. sources and short-term capital gain dividends, if such amounts are reported by the Fund. Non-U.S. shareholders are subject to special U.S. tax certification requirements to avoid backup withholding and claim any treaty benefits. Non-U.S. shareholders should consult their tax advisors regarding the U.S. and foreign tax consequences of investing in a Fund.

Other Reporting and Withholding Requirements. Under the Foreign Account Tax Compliance Act ("FATCA"), a 30% withholding tax is imposed on payments or distributions made by the Fund to certain foreign entities, referred to as foreign financial institutions or nonfinancial foreign entities, that fail to comply (or be deemed compliant) with extensive reporting and withholding requirements designed to inform the U.S. department of the Treasury of U.S.-owned foreign investment accounts: (a) income dividends and (b) after December 31, 2018, certain capital gain distributions, return of capital distributions and the proceeds arising from the sale of Fund shares. Information about a shareholder in a Fund may be disclosed to the IRS, non-U.S. taxing authorities or other parties as necessary to comply with FATCA. Withholding also may be required if a foreign entity that is a shareholder of a Fund fails to provide the appropriate certifications or other documentation concerning its status under FATCA.

Consult Your Tax Professional. Your investment in a Fund could have additional tax consequences. You should consult your tax professional for information regarding all tax consequences applicable to your investments in a Fund. More tax information relating to the Funds is also provided in the Statement of Additional Information. This short summary is not intended as a substitute for careful tax planning.

DETERMINATION OF NET ASSET VALUE

Each Fund calculates its NAV as of the regularly scheduled close of business of the New York Stock Exchange ("NYSE") (normally 4:00 p.m. Eastern time) on each day that the NYSE is open for business, based on prices at the time of closing, provided that any assets or liabilities denominated in currencies other than the U.S. dollar shall be translated into U.S. dollars at the prevailing market rates on the date of valuation as quoted by one or more major banks or dealers that make a two-way market in such currencies (or a data service provider based on quotations received from such banks or dealers). The NAV of each Fund is calculated by dividing the value of the net assets of such Fund (i.e., the value of its total assets less total liabilities) by the total number of outstanding Shares, generally rounded to the nearest cent. The price of Fund shares is based on market price, and because ETF shares trade at market prices rather than NAV, Shares may trade at a price greater than NAV (a premium) or less than NAV (a discount).

In calculating a Fund's NAV, the Fund's investments are generally valued using market valuations. A market valuation generally means a valuation (i) obtained from an exchange or a major market maker (or dealer), (ii) based on a price quotation or other equivalent indication of value supplied by an exchange, a pricing service, or a major market maker (or dealer), or (iii) based on amortized cost, provided the amortized cost is approximately the value on current sale of the security. In the case of shares of funds that are not traded on an exchange, a market valuation means such fund's published NAV per share. A Fund may use various pricing services or discontinue the use of any pricing service.

In the event that current market valuations are not readily available or such valuations do not reflect current market values, the affected investments will be valued using fair value pricing pursuant to the pricing policy and procedures approved by a Fund's Board of Trustees. A price obtained from a pricing service based on such pricing service's valuation matrix may be used to fair value a security. The frequency with which a Fund's investments are valued using fair value pricing is primarily a function of the types of securities and other assets in which the Fund invests pursuant to its investment objective, strategies and limitations.

Investments that may be valued using fair value pricing include, but are not limited to: (i) an unlisted security related to corporate actions; (ii) a restricted security (i.e., one that may not be publicly sold without registration under the Securities Act of 1933, as amended (the "Securities Act")); (iii) a security whose trading has been suspended or which has been de-listed from its primary trading exchange; (iv) a security that is thinly traded; (v) a security in default or bankruptcy proceedings for which there is no current market quotation; (vi) a security affected by currency controls or restrictions; and (vii) a security affected by a significant event (i.e., an event that occurs after the close of the markets on which the security is traded but before the time as of which the Fund's NAV is computed and that may materially affect the value of the Fund's investments). Examples of events that may be "significant events" are government actions, natural disasters, armed conflict, acts of terrorism, and significant market fluctuations.

Valuing a Fund's investments using fair value pricing will result in using prices for those investments that may differ from current market valuations. Use of fair value prices and certain current market valuations could result in a difference between the prices used to calculate a Fund's NAV and the prices used by the Fund's Underlying Index, which, in turn, could result in a difference between the Fund's Underlying Index.

Because foreign markets may be open on different days than the days during which a shareholder may purchase Shares, the value of a Fund's investments may change on days when shareholders are not able to purchase Shares. Additionally, due to varying holiday schedules, redemption requests made on certain dates may result in a settlement period exceeding seven calendar days. A list of the holiday schedules of the foreign exchanges of each Fund's Underlying Index, as well as the dates on which a settlement period would exceed seven calendar days in 2016 and 2017, is contained in the SAI.

The value of assets denominated in foreign currencies is converted into U.S. dollars using exchange rates deemed appropriate by the Adviser. Any use of a different rate from the rates used by each Index Provider may adversely affect a Fund's ability to track its Underlying Index.

The right of redemption may be suspended or the date of payment postponed with respect to a Fund (1) for any period during which the NYSE or listing exchange is closed (other than customary weekend and holiday closings), (2) for any period during which trading on the NYSE or listing exchange is suspended or restricted, (3) for any period during which an emergency exists as a result of which disposal of the Fund's portfolio securities or determination of its NAV is not reasonably practicable, or (4) in such other circumstances as the SEC permits.

PREMIUM/DISCOUNT INFORMATION

Information regarding how often the Shares of each Fund traded on the Exchange at a price above (i.e., at a premium) or below (i.e., at a discount) the NAV of the Fund during the past four calendar quarters can be found at <u>www.globalxfunds.com</u>.

TOTAL RETURN INFORMATION

Each Fund had commenced operation as of the most recent fiscal year end. The tables that follow present information about the total returns of each of these Funds' Underlying Indices and the total returns of each Fund. The information presented for each Fund is as of the most recent fiscal year end.

"Annualized Total Returns" or "Cumulative Total Returns" represent the total change in value of an investment over the periods indicated.

Each Fund's per share NAV is the value of one share of the Fund as calculated in accordance with the standard formula for valuing mutual fund Shares. The NAV return is based on the NAV of each Fund and the market return is based on the market prices of the Fund. The price used to calculate market prices is determined by using the midpoint between the bid and the ask on the primary stock exchange on which Shares of the Fund are listed for trading, as of the time that the Fund's NAV is calculated. Market and NAV returns assume that dividends and capital gain distributions have been reinvested in the Fund at market prices and NAV, respectively.

An index is a statistical composite that tracks a specified financial market or sector. Unlike a Fund, an Underlying Index does not actually hold a portfolio of securities and therefore does not incur the expenses incurred by the Fund. These expenses negatively impact the performance of a Fund. Also, market returns do not include brokerage commissions that may be payable on secondary market transactions. If brokerage commissions were included, market returns would be lower. The returns shown in the tables below do not reflect the deduction of taxes that a shareholder would pay on Fund distributions or the redemption or sale of Fund Shares. The investment return and principal value of Shares of a Fund will vary with changes in market conditions. Shares of a Fund may be worth more or less than their original cost when they are redeemed or sold in the market. A Fund's past performance is no guarantee of future results.

Annualized Total Returns Inception to 10/31/16

| | NAV | MARKET | UNDERLYING INDEX |
|--|---------|---------|-------------------------|
| Global X Silver Miners ETF ¹ | -0.58% | -0.58% | 0.01% |
| Global X Gold Explorers ETF ^{2*} | -16.50% | -16.63% | -15.81% |
| Global X Copper Miners ETF ³ | -10.84% | -10.84% | -10.56% |
| Global X Uranium ETF ⁴ | -28.57% | -28.52% | -28.12% |
| Global X Lithium & Battery Tech ETF ⁵ | -3.17% | -3.12% | -2.39% |
| Global X Fertilizers/Potash ETF ⁶ | -8.27% | -8.17% | -8.02% |

¹ For the period since inception on 04/19/10 to 10/31/16

² For the period since inception on 11/03/10 to 10/31/16

³ For the period since inception on 04/19/10 to 10/31/16

⁴ For the period since inception on 11/04/10 to 10/31/16

⁵ For the period since inception on 07/22/10 to 10/31/16

⁶ For the period since inception on 05/25/11 to 10/31/16

* Hybrid index performance reflects the performance of the Solactive Global Gold Explorers Total Return Index through November 30, 2016 and the Solactive Global Gold Explorers & Developers Total Return Transition Index thereafter.

Cumulative Total Returns Inception to 10/31/16

| | NAV | MARKET | UNDERLYING INDEX |
|--|---------|---------|------------------|
| Global X Silver Miners ETF ¹ | -3.71% | -3.74% | 0.09% |
| Global X Gold Explorers ETF ^{2*} | -66.05% | -66.37% | -64.34% |
| Global X Copper Miners ETF ³ | -52.72% | -52.72% | -51.76% |
| Global X Uranium ETF ⁴ | -86.67% | -86.62% | -86.16% |
| Global X Lithium & Battery Tech ETF ⁵ | -18.32% | -18.04% | -14.11% |
| Global X Fertilizers/Potash ETF ⁶ | -37.42% | -37.05% | -36.49% |

¹ For the period since inception on 04/19/10 to 10/31/16

² For the period since inception on 11/03/10 to 10/31/16

³ For the period since inception on 04/19/10 to 10/31/16

⁴ For the period since inception on 11/04/10 to 10/31/16

⁵ For the period since inception on 07/22/10 to 10/31/16

⁶ For the period since inception on 05/25/11 to 10/31/16

* Hybrid index performance reflects the performance of the Solactive Global Gold Explorers Total Return Index through November 30, 2016 and the Solactive Global Gold Explorers & Developers Total Return Transition Index thereafter.

INFORMATION REGARDING THE INDICES AND THE INDEX PROVIDERS

Solactive Global Silver Miners Total Return Index

The Solactive Global Silver Miners Total Return Index tracks the performance of the largest and most liquid listed companies that are active in some aspect of the silver mining industry such as silver mining, refining or exploration. The Index is calculated as a total return index in USD and adjusted semi-annually. The stocks are screened for liquidity and weighted according to modified free-float market capitalization. A specific capping methodology is used at the time of the semi-annual index review to seek to assure compliance with the rules governing the listing of financial products on exchanges in the United States. The Index is maintained by Solactive AG.

Solactive Global Gold Explorers & Developers Total Return Index

The Solactive Global Gold Explorers & Developers Total Return Index is designed to measure broad based equity market performance of global companies involved in gold exploration, including companies that are engaged in both gold exploration and limited levels of gold production ("Developers"). The stocks are screened for liquidity and weighted according to modified

free-float market capitalization. A specific capping methodology is used at the time of the semi-annual index review to seek to assure compliance with the rules governing the listing of financial products on exchanges in the United States.

The Fund is expected to begin implementation of the change no earlier than November 30th 2016, with the change occurring in two phases.

The phase approach is intended to enable the Global X Gold Explorers ETF's advisor, Global X Management Co. LLC, to make the necessary adjustments to portfolio holdings in a manner that minimizes impact to Fund shareholders. In the first phase, expected to commence in the fourth quarter of 2016, the Fund will track the Solactive Global Gold Explorers & Developers Total Return Transition Index, an interim index that will gradually reduce exposure to small-capitalization stocks while proportionately increasing exposure to other stocks based on their weightings in the new index. This first phase is expected to be implemented over the course of approximately six months.

In the second phase, the Fund will begin tracking the Solactive Global Gold Explorers & Developers Total Return Index, which is expected to occur upon completion of the first phase.

To protect the Fund from the potential for harmful "front running" by traders, the exact timing of the index changes will not be disclosed to investors. In the meantime, the Fund will continue seeking to track its current index.

The adjustments to the Fund's portfolio holdings are expected to result in modest, temporary increases in the Fund's transaction costs and turnover rate. It is important to note that the actual transaction costs, turnover rate, and any other costs will be highly dependent upon a number of factors, including the market environment at the time of the portfolio adjustments. These changes are not expected to increase the expense ratio of the Fund.

Solactive Global Copper Miners Total Return Index

The Solactive Global Copper Miners Total Return Index tracks the performance of the largest and most liquid listed companies that are active in some aspect of the copper mining industry, such as copper mining, refining or exploration. The Index is calculated as a total return index in USD and adjusted semi-annually. The stocks are screened for liquidity and weighted according to modified free-float market capitalization. A specific capping methodology is used at the time of the semi-annual index review to seek to assure compliance with the rules governing the listing of financial products on exchanges in the United States. The Index is maintained by Solactive AG.

Solactive Global Uranium Total Return Index

The Solactive Global Uranium Total Return Index tracks the performance of the largest and most liquid listed companies that are active in some aspect of the uranium mining industry such as mining, refining, exploration, or manufacturing of equipment for the uranium industry. The Index may also include companies that do not derive a significant percentage of revenues from activities related to the uranium industry, but generate large absolute revenues from the uranium mining industry (in particular uranium mining, exploration for uranium, physical uranium investments and technologies related to the uranium industry). The index is calculated as a total return index in USD and adjusted annually. The stocks are weighed proportionally according to free-float market capitalization. A specific capping methodology is used at the time of the annual index review to seek to assure compliance with the rules governing the listing of financial products on exchanges in the United States. The Index is maintained by Solactive AG.

Solactive Global Lithium Index

The Solactive Global Lithium Index tracks the performance of the largest and most liquid listed companies that are active in the exploration and/or mining of Lithium or the production of Lithium batteries. The Index is calculated as a total return index in USD and adjusted semi-annually. The stocks are screened for liquidity and weighted according to modified free-float market capitalization. A specific capping methodology is used at the time of the semi-annual index review to seek to assure compliance with the rules governing the listing of financial products on exchanges in the United States. The Index is maintained by Solactive AG.

Solactive Global Fertilizers/Potash Total Return Index

The Solactive Global Fertilizers/Potash Total Return Index tracks the equity performance of the largest listed companies globally that are active in some aspect of the fertilizer industry. The Index is calculated as a total return index and adjusted semi-annually. The stocks are screened for liquidity and weighted according to modified free-float market capitalization. A specific capping

methodology is used at the time of the semi-annual index review to seek to assure compliance with the rules governing the listing of financial products on exchanges in the United States. The Index is maintained by Solactive AG.

Disclaimers

The Index Provider is described below:

Solactive AG is a leading company in the structuring and indexing business for institutional clients. Solactive AG runs the Solactive index platform (formerly S-BOX platform). Solactive AG indices are used by issuers worldwide as underlying indices for financial products. Solactive AG does not sponsor, endorse or promote any of the Funds and is not in any way connected to them and does not accept any liability in relation to their issue, operation or trading.

OTHER SERVICE PROVIDERS

SEI Investments Global Funds Services is the sub-administrator for each Fund.

Brown Brothers Harriman & Co. is the custodian and transfer agent for each Fund.

Stradley Ronon Stevens & Young, LLP serves as counsel for the Global X Funds[®] and the Trust's Independent Trustees.

PricewaterhouseCoopers LLP serves as the Funds' independent registered public accounting firm and has audited the financial statements for the Funds for the fiscal year ended October 31, 2016. A previous independent registered public accounting firm audited the financial statements of the Funds for the fiscal years ended October 31, 2012, 2013, 2014, and 2015.

ADDITIONAL INFORMATION

The Trust enters into contractual arrangements with various parties, including among others, the Funds' investment adviser, subadviser(s) (if applicable), custodian, and transfer agent who provide services to the Funds. Shareholders are not parties to any such contractual arrangements and are not intended beneficiaries of those contractual arrangements, and those contractual arrangements are not intended to create in any shareholder any right to enforce them against the service providers or to seek any remedy under them against the service providers, either directly or on behalf of the Trust.

This Prospectus provides information concerning the Funds that you should consider in determining whether to purchase Fund shares. Neither this Prospectus nor the SAI is intended, or should be read, to be or give rise to an agreement or contract between the Trust or the Funds and any investor, or to give rise to any rights in any shareholder or other person other than any rights under federal or state law that may not be waived.

FINANCIAL HIGHLIGHTS

Each Fund had commenced operations and has financial highlights for the fiscal year ended October 31, 2016. The financial highlights tables are intended to help investors understand the Funds' financial performance since the Funds' inception. Certain information reflects financial results for a single share of a Fund. The total returns in the tables represent the rate that an investor would have earned (or lost) on an investment in a Fund, assuming reinvestment of all dividends and distributions.

PricewaterhouseCoopers LLP serves as the Funds' independent registered public accounting firm and has audited the financial statements of the Funds for the fiscal year ended October 31, 2016. The Funds' former independent registered public accounting firm audited the financial statements of the Funds for the fiscal years ended October 31, 2012, 2013, 2014, and 2015. The Funds' financial statements, are available without charge upon request.

Selected Per Share Data & Ratios For a Share Outstanding Throughout the Period

| | Net Asset Value, Beginning of Period (\$) | Net Investment Income (Loss) (\$)* | Net Realized and Unrealized Gain (Loss) on Investments (\$) | Total from Operations (\$) | Distribution from Net Investment Income (\$) | Distribution from Net Capital Gains (\$) | Total from Distributions (\$) | Net Asset Value, End of Period (\$) | Total Return (%)** | Net Assets End of Period (\$)(000) | Ratio of Expenses to Average Net Assets (%) | Ratio of Net Investment Income (Loss) to Average Net Assets (%) | Portfolio Turnover (%)†† |
|--|---|---|---|----------------------------------|---|---|-------------------------------------|--|--------------------------|--|---|--|--------------------------------|
| Global X S | Silver Miners | ETF | | | | | | | | | | | |
| 2016 | 20.83 | 0.05 | 19.80 | 19.85 | (0.07) | _ | (0.07) | 40.61 | 95.69 | 379,617 | 0.65 | 0.17 | 27.45 |
| 2015 ⁽¹⁾ | 26.16 | 0.06 | (5.37) | (5.31) | (0.02) | — | (0.02) | 20.83 | (20.35) | 143,756 | 0.65 | 0.22 | 26.75 |
| 2014 ⁽¹⁾ | 38.64 | 0.09 | (12.35) | (12.26) | (0.22) | _ | (0.22) | 26.16 | (31.85) | 170,965 | 0.65 | 0.24 | 24.23 |
| 2013 ⁽¹⁾ | 79.94 | 0.34 | (36.03) | (35.69) | (0.61) | — | (0.61) | 38.64 | (47.97) | 218,240 | 0.65 | 0.67 | 23.79 |
| 2012 ⁽¹⁾ | 70.98 | 0.40 | 3.67 | 4.07 | (0.11) | _ | (0.11) | 74.94 | 5.76 | 385,967 | 0.65 | 0.62 | 18.13 |
| | Gold Explorer | | 17.04 | 16.00 | (1.02) | | (1.02) | 24.05 | 05.05 | 72.074 | 0.00 | (0.22) | 17.00 |
| 2016 2015 ⁽²⁾ | 19.89 19.28 | (0.06) 0.14 | 17.04 0.50 | 16.98 0.64 | (1.92) (0.03) | _ | (1.92) (0.03) | 34.95 19.89 | 95.95 3.36 | 72,074 29,093 | 0.66 0.65 | (0.22) 0.70 | 17.06 57.53 |
| 2015 ⁽²⁾ 2014 ⁽²⁾ | 26.96 | 0.14 | (7.69) | (7.68) | (0.03) | _ | (0.03) | 19.89 | 3.30 (28.49) | 29,093 | 0.65 | 0.70 | 29.94 |
| 2014 2013 ⁽²⁾⁽³⁾ | 20.90 69.44 | (0.25) | (39.35) | (39.60) | (2.88) | _ | (2.88) | 26.96 | (59.16) | 32,020 | 0.65 | (0.65) | 31.73 |
| 2012 ⁽²⁾⁽³⁾ | 106.88 | (0.49) | (34.92) | (35.41) | (2.03) | _ | (2.03) | 69.44 | (33.42) | 41,251 | 0.65 | (0.65) | 43.12 |
| Global X (| Copper Miner | s ETF | | | · · · | | | | . , | | | · / | |
| 2016 | 14.98 | 0.07 | 2.69 | 2.76 | (0.14) | _ | (0.14) | 17.60 | 18.88 | 25,504 | 0.65 | 0.57 | 34.73 |
| 2015 ⁽¹⁾ | 24.96 | 0.21 | (9.68) | (9.47) | (0.51) | _ | (0.51) | 14.98 | (38.64) | 18,979 | 0.65 | 1.07 | 29.72 |
| 2014 ⁽¹⁾ | 29.40 | 0.45 | (4.69) | (4.24) | (0.20) | _ | (0.20) | 24.96 | (14.49) | 27,053 | 0.65 | 1.59 | 15.77 |
| 2013 ⁽¹⁾ | 38.79 | 0.52 | (8.63) | (8.11) | (1.28) | _ | (1.28) | 29.40 | (21.69) | 32,828 | 0.65 | 1.63 | 37.06 |
| 2012 ⁽¹⁾ | 44.76 | 0.72 | (3.97) | (3.25) | (1.70) | (1.02) | (2.72) | 38.79 | (7.08) | 31,041 | 0.65 | 1.84 | 28.90 |
| Global X | Uranium ETF | | | | | | | | | | | | |
| 2016 | 14.94 | 0.09 | (2.68) | (2.59) | (0.27) | — | (0.27) | 12.08 | (17.53) | 102,437 | 0.70 | 0.71 | 14.48 |
| 2015 ⁽²⁾ | 23.26 | 0.15 | (7.50) | (7.35) | (0.97) | _ | (0.97) | 14.94 | (33.01) | 142,056 | 0.69 | 0.74 | 22.37 |
| 2014 ⁽²⁾ | 28.94 | 0.09 | (5.60) | (5.51) | (0.17) | _ | (0.17) | 23.26 | (19.18) | 212,357 | 0.69 | 0.30 | 20.90 |
| 2013 ⁽²⁾⁽⁴⁾ | 42.06 | 0.18 | (12.56) | (12.38) | (0.74) | — | (0.74) | 28.94 | (29.88) | 118,871 | 0.69 | 0.51 | 73.16 |
| 2012 ⁽²⁾⁽⁴⁾ | 60.54 | 0.15 | (18.63) | (18.48) | — | — | — | 42.06 | (30.53) | 135,668 | 0.69 | 0.30 | 55.90 |
| Global X l | Lithium & Bat | ttery Tech ETI | F | | | | | | | | | | |
| 2016 | 20.62 | 0.27 | 3.18 | 3.45 | (0.05) | _ | (0.05) | 24.02 | 16.76 | 112,304 | 0.76 | 1.21 | 44.90 |
| 2015 ⁽²⁾ | 24.00 | 0.08 | (3.22) | (3.14) | (0.24) | _ | (0.24) | 20.62 | (13.18) | 40,731 | 0.75 | 0.35 | 31.14 |
| 2014 ⁽²⁾ | 25.88 | 0.20 | (2.00) | (1.80) | (0.08) | — | (0.08) | 24.00 | (6.97) | 50,389 | 0.75 | 0.75 | 43.37 |
| 2013 ⁽²⁾ | 28.82 | 0.06 | (2.31) | (2.25) | (0.69) | — | (0.69) | 25.88 | (8.00) | 51,105 | 0.75 | 0.21 | 38.46 |
| 2012 ⁽²⁾ | 31.80 | 0.43 | (3.37) | (2.94) | (0.04) | — | (0.04) | 28.82 | (9.25) | 69,871 | 0.75 | 1.40 | 28.78 |
| Global X Fertilizers/Potash ETF | | | | | | | | | | | | | |
| 2016 | 9.98 | 0.18‡‡ | (1.27) | (1.09) | (0.33) | _ | (0.33) | 8.56 | (11.15) | 11,125 | 0.69 | 2.00‡‡ | 25.38 |
| 2015 | 10.87 | 0.33 | (0.97) | (0.64) | (0.25) | _ | (0.25) | 9.98 | (6.01) | 11,483 | 0.69 | 2.97 | 30.64 |
| 2014 | 11.73 | 0.23 | (0.90) | (0.67) | (0.19) | — | (0.19) | 10.87 | (5.79) | 15,761 | 0.69 | 1.98 | 18.79 |
| 2013 | 13.85 | 0.25 | (2.21) | (1.96) | (0.16) | — | (0.16) | 11.73 | (14.33) | 22,864 | 0.69 | 1.93 | 14.12 |
| 2012 | 14.06 | 0.19 | (0.29) | (0.10) | (0.09) | (0.02) | (0.11) | 13.85 | (0.61) | 28,383 | 0.69 | 1.42 | 24.05 |

(1)

Per share amounts have been adjusted for a 1 for 3 reverse share split on November 18, 2015. For more information see Note 10 in the Notes to Financial Statements.

(2) Per share amounts have been adjusted for a 1 for 2 reverse share split on November 18, 2015. For more information see Note 10 in the Notes to Financial Statements.

⁽³⁾ Per share amounts have been adjusted for a 1 for 4 reverse share split on May 16, 2013. For more information see Note 10 in the Notes to Financial Statements.

(4) Per share amounts have been adjusted for a 1 for 3 reverse share split on May 16, 2013. For more information see Note 10 in the Notes to Financial Statements.

* Per share data calculated using average shares method.

** Total return is based on the change in net asset value of a share during the year or period and assumes reinvestment of dividends and distributions at net asset value. Total return is for the period indicated and periods of less than one year have not been annualized. The return shown does not reflect the deduction of taxes that a shareholder would pay on Fund distributions or the redemption of Fund shares.

†† Portfolio turnover rate is for the period indicated and has not been annualized. Excludes effect of in-kind transfers.

‡‡ See Note 8 in the Financial Statements.

Amounts designated as "-" are either \$0 or have been rounded to \$0.

OTHER INFORMATION

The Funds are not sponsored, endorsed, sold or promoted by the Exchange. The Exchange makes no representation or warranty, express or implied, to the owners of Shares or any member of the public regarding the advisability of investing in securities generally or in the Funds particularly or the ability of the Funds to achieve their objectives. The Exchange has no obligation or liability in connection with the administration, marketing or trading of the Funds.

For purposes of the 1940 Act, shares that are issued by a registered investment company and purchases of such shares by investment companies and companies relying on Sections 3(c)(1) or 3(c)(7) of the 1940 Act are subject to the restrictions set forth in Section 12(d)(1) of the 1940 Act, except as permitted by an exemptive order that permits registered investment companies to invest in shares beyond the limits in Section 12(d)(1)(A), subject to certain terms and conditions.

The Trust has obtained an SEC order permitting registered investment companies to invest in Shares, as described above. One such condition stated in the order is that investment companies relying on the order must enter into a written agreement with the Trust.

The method by which Creation Units are created and traded may raise certain issues under applicable securities laws. Because new Creation Units are issued and sold by the Funds on an ongoing basis, a "distribution," as such term is used in the Securities Act, may occur at any point. Broker-dealers and other persons are cautioned that some activities on their part may, depending on the circumstances, result in their being deemed participants in a distribution in a manner which could render them statutory underwriters and subject them to the prospectus delivery and liability provisions of the Securities Act.

For example, a broker-dealer firm or its client may be deemed a statutory underwriter if it takes Creation Units after placing an order with the Distributor, breaks them down into constituent Shares, and sells such Shares directly to customers, or if it chooses to couple the creation of a supply of new Shares with an active selling effort involving solicitation of secondary market demand for Shares. A determination of whether one is an underwriter for purposes of the Securities Act must take into account all the facts and circumstances pertaining to the activities of the broker-dealer or its client in the particular case, and the examples mentioned above should not be considered a complete description of all the activities that could lead to a categorization as an underwriter.

Broker-dealers who are not "underwriters" but are participating in a distribution (as contrasted with ordinary secondary trading transactions), and thus dealing with Shares that are part of an "unsold allotment" within the meaning of Section 4(3)(C) of the Securities Act, would be unable to take advantage of the prospectus delivery exemption provided by Section 4(3) of the Securities Act. This is because the prospectus delivery exemption in Section 4(3) of the Securities Act is not available in respect of such transactions as a result of Section 24(d) of the 1940 Act. As a result, broker-dealer firms should note that dealers who are not underwriters but are participating in a distribution (as contrasted with ordinary secondary market transactions) and thus dealing with the Shares that are part of an overallotment within the meaning of Section 4(3)(A) of the Securities Act would be unable to take advantage of the prospectus delivery exemption 4(3)(A) of the Securities Act would be unable to take advantage of the prospectus delivery exemption provided by Section 4(3)(A) of the Securities Act would be unable to take advantage of the prospectus delivery exemption provided by Section 4(3)(A) of the Securities Act would be unable to take advantage of the prospectus delivery exemption provided by Section 4(3)(A) of the Securities Act would be unable to take advantage of the prospectus delivery exemption provided by Section 4(3)(A) of the Securities Act would be unable to take advantage of the prospectus delivery exemption provided by Section 4(3) of the Securities Act. Firms that incur a prospectus delivery obligation with respect to Shares are reminded that, under Rule 153 of the Securities Act, a prospectus delivery obligation under Section 5(b)(2) of the Securities Act owed to an exchange member in connection with a sale on NYSE Arca is satisfied by the fact that the prospectus is available at NYSE Arca upon request. The prospectus delivery mechanism provided in Rule 153 is only available w

For more information visit our website at

www.globalxfunds.com

or call 1-888-GXFund-1 (1-888-493-8631)

Investment Adviser and Administrator

Global X Management Company LLC 600 Lexington Avenue, 20th Floor New York, NY 10022

Distributor

SEI Investments Distribution Co. One Freedom Valley Drive Oaks, PA 19456

Custodian and Transfer Agent

Brown Brothers Harriman & Co. 50 Post Office Square Boston, MA 02110

Sub-Administrator

SEI Investments Global Funds Services One Freedom Valley Drive Oaks, PA 19456

Legal Counsel to the Global X Funds[®] and Independent Trustees Stradley Ronon Stevens & Young, LLP 1250 Connecticut Avenue, N.W., Suite 500 Washington, DC 20036

Independent Registered Public Accounting Firm

PricewaterhouseCoopers LLC Two Commerce Square, Suite 1800 2001 Market Street Philadelphia, PA 19103

A Statement of Additional Information dated March 1, 2017, which contains more details about the Funds, is incorporated by reference in its entirety into this Prospectus, which means that it is legally part of this Prospectus.

Additional information about each Fund and its investments is available in its annual and semi-annual reports to shareholders. The annual report explains the market conditions and investment strategies affecting each Fund's performance during its last fiscal year.

You can ask questions or obtain a free copy of each such Fund's semi-annual and annual report or the Statement of Additional Information by calling 1-888-GXFund-1 (1-888-493-8631). Free copies of a Fund's semi-annual and annual report and the Statement of Additional Information are available from our website at www.globalxfunds.com.

Information about each Fund, including its semi-annual and annual reports and the Statement of Additional Information, has been filed with the SEC. It can be reviewed and copied at the SEC's Public Reference Room in Washington, DC or on the EDGAR database on the SEC's internet site (http://www.sec.gov). Information on the operation of the SEC's Public Reference Room may be obtained by calling the SEC at 1-202-551-8090. You can also request copies of these materials, upon payment of a duplicating fee, by electronic request at the SEC's e-mail address (publicinfo@sec.gov) or by writing the Public Reference section of the SEC, 100 F Street N.E., Room 1580, Washington, DC 20549-1520.

PROSPECTUS

Distributor

SEI Investments Distribution Co. One Freedom Valley Drive Oaks, PA 19456

March 1, 2017

Investment Company Act File No.: 811-22209